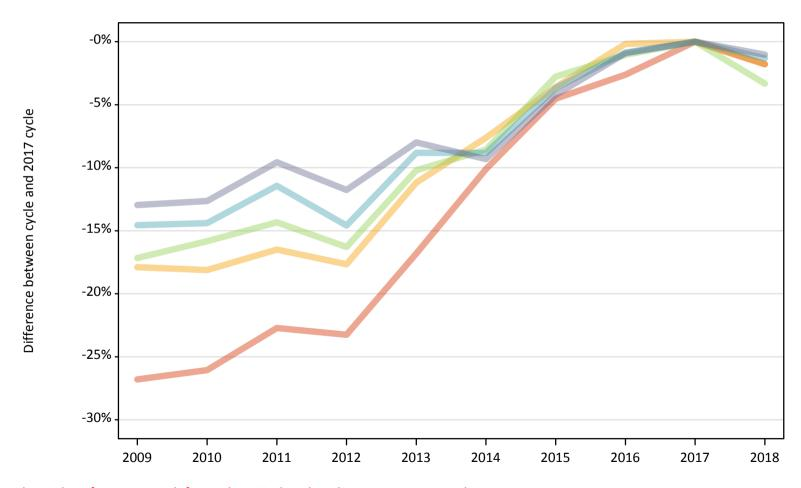




Analysis at 00:05 on Friday 17 August 2018 (1 day after A level results day)

P.1 Placed 18 year old applicants from England by POLAR4 quintile: 1 day after A level results day Placed 18 year old applicants: change relative to 2017 cycle totals





P.2 Placed 18 year old applicants from England by POLAR4 quintile: 1 day after A level results day

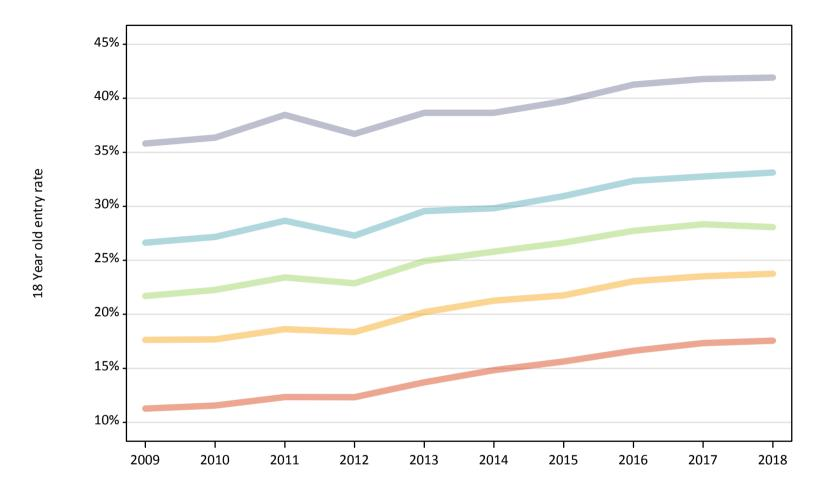
Applicant State	us POLAR4	2009	2010	2011	2012	2013	2014	2015	2016	2017	2018
Placed	Quintile 1	14,640	14,790	15,460	15,350	16,640	17,980	19,090	19,480	20,000	19,640
	Quintile 2	22,840	22,780	23,230	22,900	24,700	25,690	26,810	27,770	27,810	27,320
	Quintile 3	28,360	28,820	29,330	28,660	30,750	31,310	33,290	33,880	34,240	33,100
	Quintile 4	35,570	35,640	36,870	35,560	37,960	37,950	40,110	41,270	41,630	41,080
	Quintile 5	51,760	51,950	53,780	52,480	54,720	53,930	56,970	58,930	59,480	58,870

P.3 Placed 18 year old applicants from England by POLAR4 quintile: 1 day after A level results day

Placed 18 year old applicants: change relative to 2017 cycle totals

Δ	pplicant Status	POLAR4	2009	2010	2011	2012	2013	2014	2015	2016	2017	2018
Р	laced	Quintile 1	-27%	-26%	-23%	-23%	-17%	-10%	-5%	-3%	0%	-2%
		Quintile 2	-18%	-18%	-16%	-18%	-11%	-8%	-4%	-0%	0%	-2%
		Quintile 3	-17%	-16%	-14%	-16%	-10%	-9%	-3%	-1%	0%	-3%
		Quintile 4	-15%	-14%	-11%	-15%	-9%	-9%	-4%	-1%	0%	-1%
		Quintile 5	-13%	-13%	-10%	-12%	-8%	-9%	-4%	-1%	0%	-1%





P.5 Placed 18 year old applicants from England by POLAR4 quintile: 1 day after A level results day

Placed 18 year old applicants: entry rate

Applicant Status	POLAR4	2009	2010	2011	2012	2013	2014	2015	2016	2017	2018
Placed	Quintile 1	11.3%	11.6%	12.3%	12.3%	13.7%	14.8%	15.6%	16.6%	17.3%	17.6%
	Quintile 2	17.6%	17.7%	18.6%	18.4%	20.2%	21.3%	21.8%	23.1%	23.5%	23.8%
	Quintile 3	21.7%	22.3%	23.4%	22.9%	24.9%	25.8%	26.6%	27.7%	28.3%	28.1%
	Quintile 4	26.6%	27.2%	28.7%	27.3%	29.6%	29.8%	31.0%	32.4%	32.8%	33.1%
	Quintile 5	35.8%	36.4%	38.5%	36.7%	38.7%	38.7%	39.7%	41.3%	41.8%	41.9%

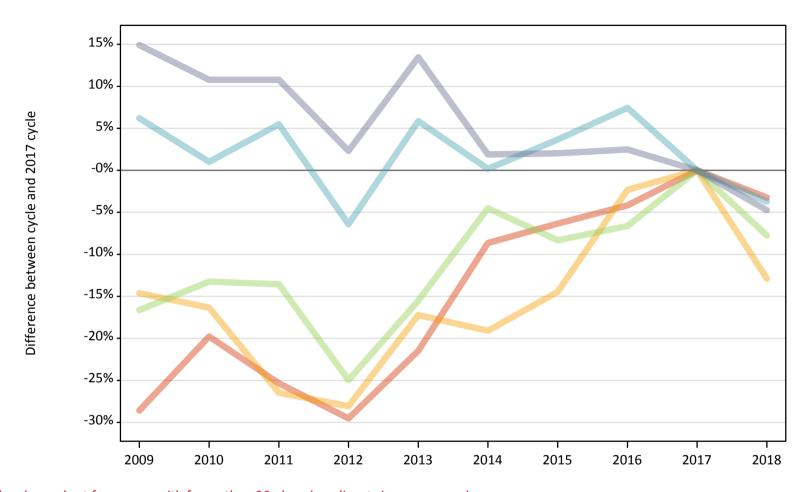
P.6 Placed 18 year old applicants from England by POLAR4 quintile: 1 day after A level results day

Applicant Status	POLAR4	2009	2010	2011	2012	2013	2014	2015	2016	2017	2018
Placed	Quintile 1	100	100	100	100	100	100	100	100	100	100
	Quintile 2	156	153	151	149	147	143	139	139	136	135
	Quintile 3	192	193	190	185	182	174	170	167	163	160
	Quintile 4	236	235	232	221	216	201	198	195	189	189
	Quintile 5	317	314	312	298	282	261	254	248	241	239

P.7 Placed 18 year old applicants from Northern Ireland by POLAR4 quintile: 1 day after A level results day

Placed 18 year old applicants: change relative to 2017 cycle totals





P.8 Placed 18 year old applicants from Northern Ireland by POLAR4 quintile: 1 day after A level results day

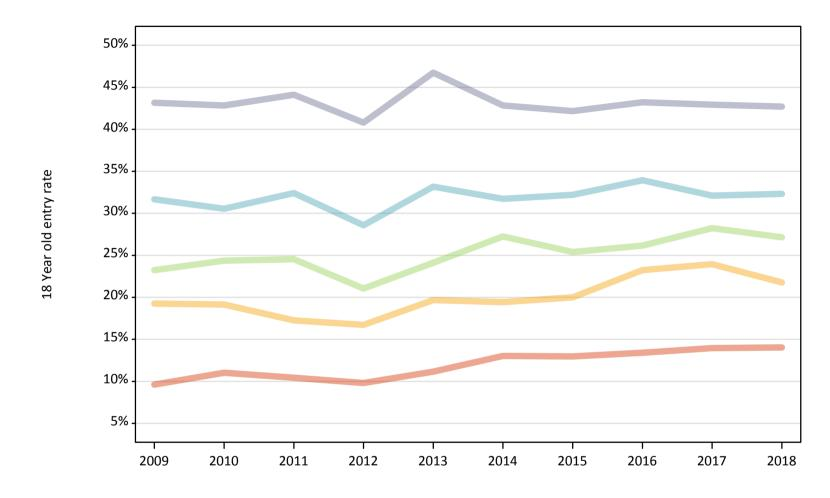
Applicant Status	POLAR4	2009	2010	2011	2012	2013	2014	2015	2016	2017	2018
Placed	Quintile 1	460	520	480	460	510	590	610	620	650	630
	Quintile 2	590	580	510	500	570	560	590	680	690	600
	Quintile 3	1,030	1,070	1,070	930	1,050	1,180	1,140	1,160	1,240	1,140
	Quintile 4	1,890	1,790	1,870	1,660	1,880	1,780	1,840	1,910	1,780	1,710
	Quintile 5	3,340	3,220	3,220	2,970	3,300	2,960	2,960	2,980	2,900	2,770

P.9 Placed 18 year old applicants from Northern Ireland by POLAR4 quintile: 1 day after A level results day

Placed 18 year old applicants: change relative to 2017 cycle totals

Applicant Status	POLAR4	2009	2010	2011	2012	2013	2014	2015	2016	2017	2018
Placed	Quintile 1	-29%	-20%	-25%	-30%	-21%	-9%	-6%	-4%	0%	-3%
	Quintile 2	-15%	-16%	-26%	-28%	-17%	-19%	-14%	-2%	0%	-13%
	Quintile 3	-17%	-13%	-14%	-25%	-16%	-5%	-8%	-7%	0%	-8%
	Quintile 4	6%	1%	5%	-6%	6%	0%	4%	7%	0%	-4%
	Quintile 5	15%	11%	11%	2%	13%	2%	2%	2%	0%	-5%





P.11 Placed 18 year old applicants from Northern Ireland by POLAR4 quintile: 1 day after A level results day

Placed 18 year old applicants: entry rate

Applicant Status	POLAR4	2009	2010	2011	2012	2013	2014	2015	2016	2017	2018
Placed	Quintile 1	9.6%	11.0%	10.4%	9.8%	11.2%	13.0%	13.0%	13.4%	14.0%	14.0%
	Quintile 2	19.3%	19.2%	17.3%	16.7%	19.7%	19.4%	20.0%	23.2%	23.9%	21.8%
	Quintile 3	23.2%	24.4%	24.5%	21.0%	24.1%	27.2%	25.4%	26.2%	28.2%	27.2%
	Quintile 4	31.7%	30.5%	32.4%	28.6%	33.2%	31.7%	32.2%	33.9%	32.1%	32.3%
	Quintile 5	43.2%	42.8%	44.1%	40.8%	46.7%	42.8%	42.2%	43.2%	42.9%	42.7%

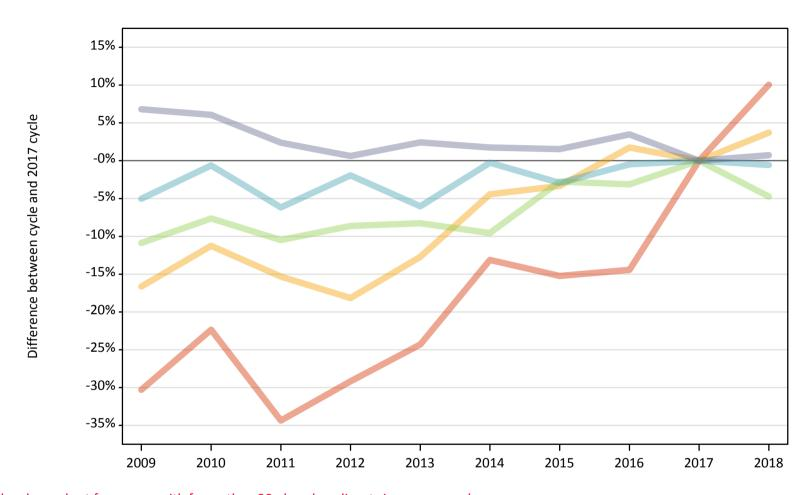
P.12 Placed 18 year old applicants from Northern Ireland by POLAR4 quintile: 1 day after A level results day

Applicant Status	POLAR4	2009	2010	2011	2012	2013	2014	2015	2016	2017	2018
Placed	Quintile 1	100	100	100	100	100	100	100	100	100	100
	Quintile 2	200	174	165	171	176	149	154	173	172	155
	Quintile 3	242	221	235	215	216	209	196	195	202	194
	Quintile 4	330	277	311	292	297	244	248	253	230	230
	Quintile 5	449	389	423	416	419	329	325	322	308	304

P.13 Placed 18 year old applicants from Scotland by POLAR4 quintile: 1 day after A level results day

Placed 18 year old applicants: change relative to 2017 cycle totals





P.14 Placed 18 year old applicants from Scotland by POLAR4 quintile: 1 day after A level results day

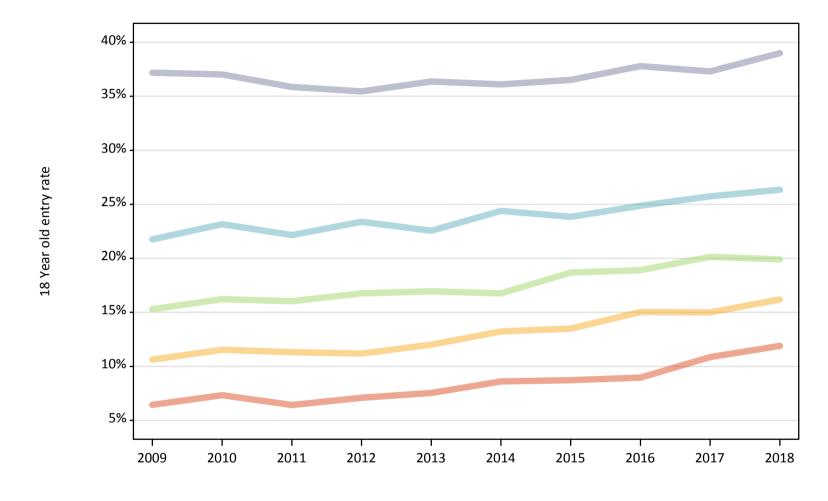
Applicant Status	POLAR4	2009	2010	2011	2012	2013	2014	2015	2016	2017	2018
Placed	Quintile 1	430	480	410	440	470	540	520	530	620	680
	Quintile 2	1,150	1,220	1,170	1,130	1,200	1,320	1,330	1,400	1,380	1,430
	Quintile 3	2,090	2,160	2,100	2,140	2,150	2,120	2,280	2,270	2,340	2,230
	Quintile 4	3,170	3,320	3,130	3,270	3,140	3,330	3,240	3,320	3,340	3,320
	Quintile 5	7,120	7,070	6,830	6,710	6,830	6,790	6,770	6,900	6,670	6,720

P.15 Placed 18 year old applicants from Scotland by POLAR4 quintile: 1 day after A level results day

Placed 18 year old applicants: change relative to 2017 cycle totals

Applicant Status	POLAR4	2009	2010	2011	2012	2013	2014	2015	2016	2017	2018
Placed	Quintile 1	-30%	-22%	-34%	-29%	-24%	-13%	-15%	-14%	0%	10%
	Quintile 2	-17%	-11%	-15%	-18%	-13%	-4%	-3%	2%	0%	4%
	Quintile 3	-11%	-8%	-10%	-9%	-8%	-10%	-3%	-3%	0%	-5%
	Quintile 4	-5%	-1%	-6%	-2%	-6%	-0%	-3%	-0%	0%	-1%
	Quintile 5	7%	6%	2%	1%	2%	2%	2%	3%	0%	1%





P.17 Placed 18 year old applicants from Scotland by POLAR4 quintile: 1 day after A level results day

Placed 18 year old applicants: entry rate

Applicant Status	POLAR4	2009	2010	2011	2012	2013	2014	2015	2016	2017	2018
Placed	Quintile 1	6.4%	7.3%	6.4%	7.1%	7.5%	8.6%	8.7%	9.0%	10.8%	11.9%
	Quintile 2	10.6%	11.5%	11.3%	11.2%	12.0%	13.2%	13.5%	15.0%	15.0%	16.2%
	Quintile 3	15.3%	16.2%	16.0%	16.8%	16.9%	16.8%	18.7%	18.9%	20.1%	19.9%
	Quintile 4	21.7%	23.2%	22.2%	23.4%	22.6%	24.4%	23.8%	24.9%	25.7%	26.3%
	Quintile 5	37.2%	37.0%	35.9%	35.5%	36.4%	36.1%	36.5%	37.8%	37.3%	39.0%

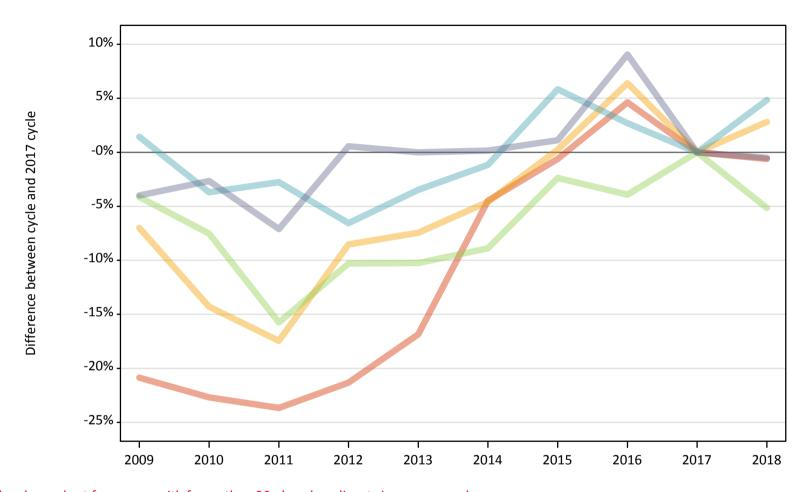
P.18 Placed 18 year old applicants from Scotland by POLAR4 quintile: 1 day after A level results day

Applicant Status	POLAR4	2009	2010	2011	2012	2013	2014	2015	2016	2017	2018
Placed	Quintile 1	100	100	100	100	100	100	100	100	100	100
	Quintile 2	165	157	176	158	159	154	155	168	138	136
	Quintile 3	237	221	249	236	225	195	214	211	186	167
	Quintile 4	337	316	345	330	300	283	274	277	237	222
	Quintile 5	577	505	558	500	483	419	419	422	344	328

P.19 Placed 18 year old applicants from Wales by POLAR4 quintile: 1 day after A level results day

Placed 18 year old applicants: change relative to 2017 cycle totals






P.20 Placed 18 year old applicants from Wales by POLAR4 quintile: 1 day after A level results day

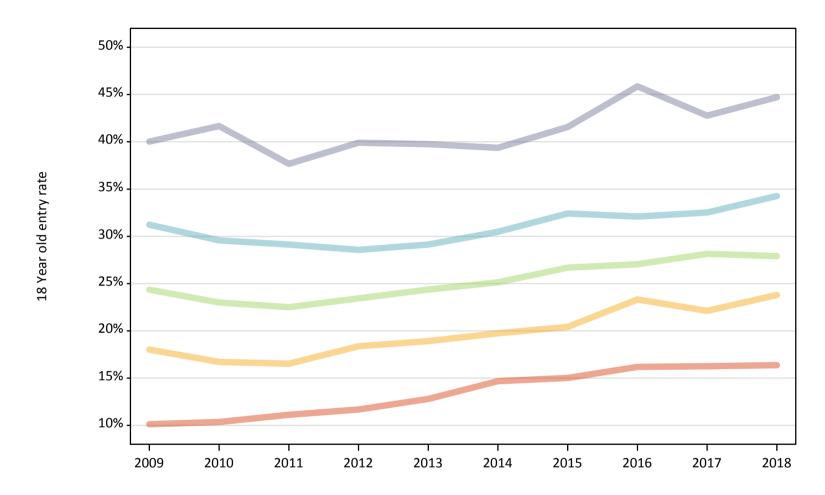
Applicant Status	POLAR4	2009	2010	2011	2012	2013	2014	2015	2016	2017	2018
Placed	Quintile 1	1,040	1,020	1,010	1,040	1,100	1,260	1,310	1,380	1,320	1,310
	Quintile 2	1,890	1,740	1,680	1,860	1,880	1,940	2,030	2,160	2,030	2,090
	Quintile 3	2,180	2,100	1,920	2,040	2,040	2,070	2,220	2,190	2,270	2,160
	Quintile 4	1,840	1,750	1,770	1,700	1,750	1,790	1,920	1,860	1,820	1,900
	Quintile 5	1,880	1,900	1,820	1,970	1,960	1,960	1,980	2,130	1,960	1,950

P.21 Placed 18 year old applicants from Wales by POLAR4 quintile: 1 day after A level results day

Placed 18 year old applicants: change relative to 2017 cycle totals

Applicant Status	POLAR4	2009	2010	2011	2012	2013	2014	2015	2016	2017	2018
Placed	Quintile 1	-21%	-23%	-24%	-21%	-17%	-4%	-1%	5%	0%	-1%
	Quintile 2	-7%	-14%	-17%	-9%	-7%	-5%	0%	6%	0%	3%
	Quintile 3	-4%	-8%	-16%	-10%	-10%	-9%	-2%	-4%	0%	-5%
	Quintile 4	1%	-4%	-3%	-7%	-3%	-1%	6%	3%	0%	5%
	Quintile 5	-4%	-3%	-7%	1%	0%	0%	1%	9%	0%	-1%





P.23 Placed 18 year old applicants from Wales by POLAR4 quintile: 1 day after A level results day

Placed 18 year old applicants: entry rate

Applicant Status	POLAR4	2009	2010	2011	2012	2013	2014	2015	2016	2017	2018
Placed	Quintile 1	10.1%	10.4%	11.1%	11.7%	12.8%	14.7%	15.0%	16.2%	16.2%	16.4%
	Quintile 2	18.0%	16.7%	16.5%	18.4%	18.9%	19.7%	20.4%	23.3%	22.1%	23.8%
	Quintile 3	24.4%	23.0%	22.5%	23.4%	24.4%	25.1%	26.7%	27.1%	28.1%	27.9%
	Quintile 4	31.2%	29.6%	29.1%	28.6%	29.1%	30.5%	32.4%	32.1%	32.5%	34.3%
	Quintile 5	40.0%	41.7%	37.7%	39.9%	39.8%	39.4%	41.6%	45.9%	42.8%	44.7%

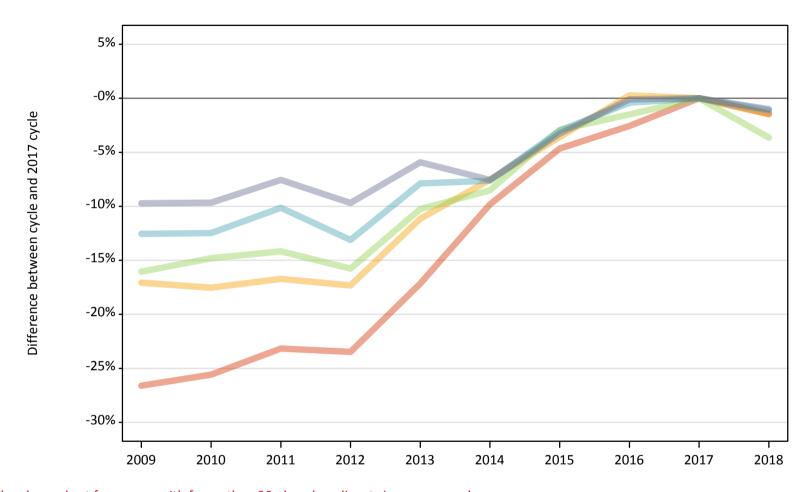
P.24 Placed 18 year old applicants from Wales by POLAR4 quintile: 1 day after A level results day

Applicant Status	POLAR4	2009	2010	2011	2012	2013	2014	2015	2016	2017	2018
Placed	Quintile 1	100	100	100	100	100	100	100	100	100	100
	Quintile 2	178	161	149	157	148	134	136	144	136	145
	Quintile 3	241	222	203	201	190	171	178	167	173	170
	Quintile 4	309	285	262	245	228	208	216	198	200	209
	Quintile 5	396	402	339	342	311	268	277	283	263	273

P.25 Placed 18 year old applicants from the UK by POLAR4 quintile: 1 day after A level results day

Placed 18 year old applicants: change relative to 2017 cycle totals





P.26 Placed 18 year old applicants from the UK by POLAR4 quintile: 1 day after A level results day

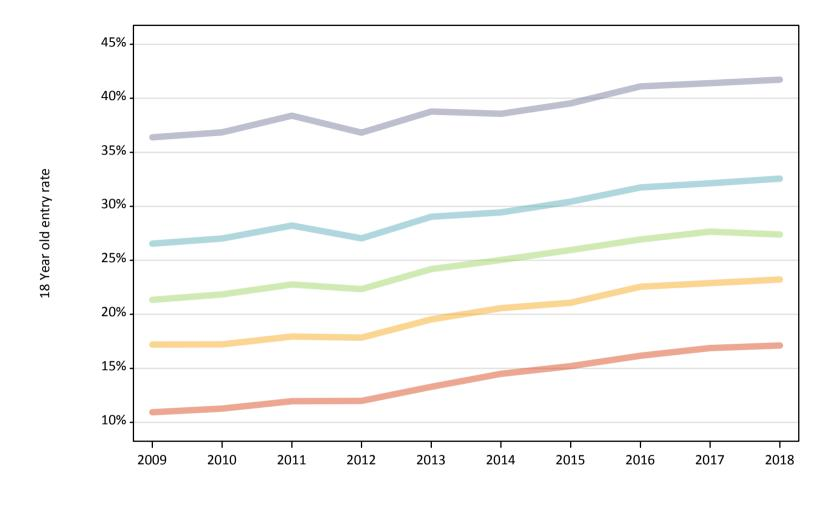
Applicant Status	POLAR4	2009	2010	2011	2012	2013	2014	2015	2016	2017	2018
Placed	Quintile 1	16,570	16,800	17,350	17,280	18,710	20,360	21,530	22,000	22,580	22,260
	Quintile 2	26,460	26,310	26,580	26,380	28,350	29,500	30,770	32,000	31,910	31,430
	Quintile 3	33,660	34,160	34,420	33,770	35,980	36,680	38,920	39,490	40,090	38,630
	Quintile 4	42,470	42,500	43,640	42,190	44,730	44,860	47,110	48,370	48,560	48,010
	Quintile 5	64,100	64,150	65,650	64,130	66,800	65,640	68,680	70,940	71,010	70,300

P.27 Placed 18 year old applicants from the UK by POLAR4 quintile: 1 day after A level results day

Placed 18 year old applicants: change relative to 2017 cycle totals

A	oplicant Status	POLAR4	2009	2010	2011	2012	2013	2014	2015	2016	2017	2018
Pl	aced	Quintile 1	-27%	-26%	-23%	-23%	-17%	-10%	-5%	-3%	0%	-1%
		Quintile 2	-17%	-18%	-17%	-17%	-11%	-8%	-4%	0%	0%	-1%
		Quintile 3	-16%	-15%	-14%	-16%	-10%	-9%	-3%	-1%	0%	-4%
		Quintile 4	-13%	-12%	-10%	-13%	-8%	-8%	-3%	-0%	0%	-1%
		Quintile 5	-10%	-10%	-8%	-10%	-6%	-8%	-3%	-0%	0%	-1%





P.29 Placed 18 year old applicants from the UK by POLAR4 quintile: 1 day after A level results day

Placed 18 year old applicants: entry rate

Applicant Status	POLAR4	2009	2010	2011	2012	2013	2014	2015	2016	2017	2018
Placed	Quintile 1	10.9%	11.3%	12.0%	12.0%	13.3%	14.5%	15.2%	16.2%	16.9%	17.1%
	Quintile 2	17.2%	17.2%	17.9%	17.8%	19.5%	20.6%	21.1%	22.6%	22.9%	23.2%
	Quintile 3	21.3%	21.9%	22.8%	22.3%	24.2%	25.0%	25.9%	26.9%	27.7%	27.4%
	Quintile 4	26.6%	27.0%	28.2%	27.0%	29.0%	29.4%	30.4%	31.7%	32.1%	32.6%
	Quintile 5	36.4%	36.8%	38.4%	36.8%	38.8%	38.6%	39.5%	41.1%	41.4%	41.7%

P.30 Placed 18 year old applicants from the UK by POLAR4 quintile: 1 day after A level results day

Applicant Status	POLAR4	2009	2010	2011	2012	2013	2014	2015	2016	2017	2018
Placed	Quintile 1	100	100	100	100	100	100	100	100	100	100
	Quintile 2	157	153	150	149	147	142	139	140	136	136
	Quintile 3	195	194	190	186	182	173	171	167	164	160
	Quintile 4	243	240	236	226	218	203	200	196	190	190
	Quintile 5	333	327	321	307	292	266	260	254	245	244