

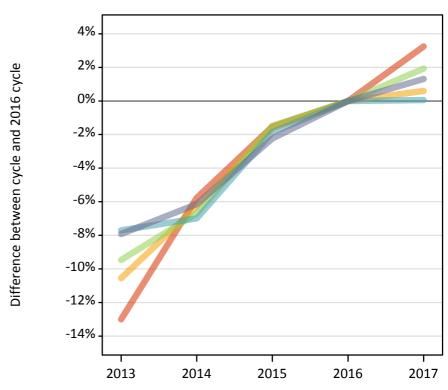
Daily Clearing Analysis: POLAR3

Analysis at 00:05 on Friday 25 August 2017 (8 days after A level results day)

P.1 Placed 18 year old applicants from England by POLAR3 quintile: 8 days after A level results day

Placed 18 year old applicants: change relative to 2016 cycle totals





P.2 Placed 18 year old applicants from England by POLAR3 quintile: 8 days after A level results day

Applicant Status	POLAR3	2013	2014	2015	2016	2017
Placed	Quintile 1	19,180	20,780	21,710	22,050	22,770
	Quintile 2	27,920	29,250	30,710	31,210	31,400
	Quintile 3	35,950	37,050	39,130	39,710	40,480
	Quintile 4	43,050	43,390	45,780	46,650	46,670
	Quintile 5	56,920	58,020	60,440	61,820	62,630


P.3 Placed 18 year old applicants from England by POLAR3 quintile: 8 days after A level results day

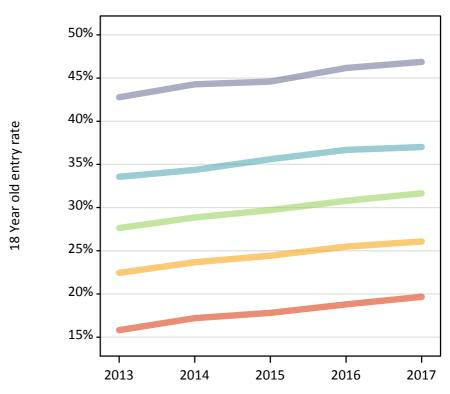
Placed 18 year old applicants: change relative to 2016 cycle totals

Applicant Status	POLAR3	2013	2014	2015	2016	2017
Placed	Quintile 1	-13%	-6%	-2%	0%	3%
	Quintile 2	-11%	-6%	-2%	0%	1%
	Quintile 3	-9%	-7%	-1%	0%	2%
	Quintile 4	-8%	-7%	-2%	0%	0%
	Quintile 5	-8%	-6%	-2%	0%	1%

P.4 Placed 18 year old applicants from England by POLAR3 quintile: 8 days after A level results day

Placed 18 year old applicants: entry rate





P.5 Placed 18 year old applicants from England by POLAR3 quintile: 8 days after A level results day Placed 18 year old applicants: entry rate


Applicant Status	POLAR3	2013	2014	2015	2016	2017
Placed	Quintile 1	15.8%	17.2%	17.8%	18.8%	19.7%
	Quintile 2	22.5%	23.7%	24.4%	25.5%	26.1%
	Quintile 3	27.6%	28.9%	29.7%	30.8%	31.6%
	Quintile 4	33.6%	34.4%	35.6%	36.7%	37.0%
	Quintile 5	42.8%	44.3%	44.6%	46.2%	46.9%

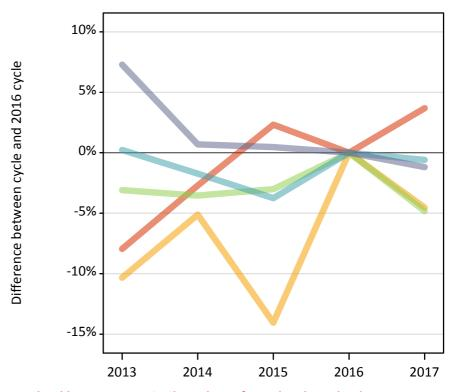
P.6 Placed 18 year old applicants from England by POLAR3 quintile: 8 days after A level results day Placed 18 year old applicants: entry rate (indexed to 100 = Quintile 1)

Applicant Status	POLAR3	2013	2014	2015	2016	2017
Placed	Quintile 1	100	100	100	100	100
	Quintile 2	142	138	137	136	133
	Quintile 3	175	168	167	164	161
	Quintile 4	212	200	200	195	188
	Quintile 5	270	258	250	246	238

P.7 Placed 18 year old applicants from Northern Ireland by POLAR3 quintile: 8 days after A level results day

Placed 18 year old applicants: change relative to 2016 cycle totals





P.8 Placed 18 year old applicants from Northern Ireland by POLAR3 quintile: 8 days after A level results day

Applicant Status	POLAR3	2013	2014	2015	2016	2017
Placed	Quintile 1	480	500	530	520	540
	Quintile 2	770	820	740	860	820
	Quintile 3	1,290	1,280	1,290	1,330	1,260
	Quintile 4	2,560	2,510	2,460	2,560	2,540
	Quintile 5	3,430	3,220	3,210	3,200	3,160

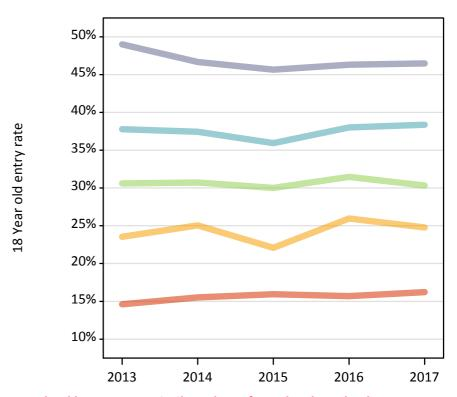
P.9 Placed 18 year old applicants from Northern Ireland by POLAR3 quintile: 8 days after A level results day Placed 18 year old applicants: change relative to 2016 cycle totals

Applicant Status	POLAR3	2013	2014	2015	2016	2017
Placed	Quintile 1	-8%	-3%	2%	0%	4%
	Quintile 2	-10%	-5%	-14%	0%	-5%
	Quintile 3	-3%	-4%	-3%	0%	-5%
	Quintile 4	0%	-2%	-4%	0%	-1%
	Quintile 5	7%	1%	0%	0%	-1%

P.10 Placed 18 year old applicants from Northern Ireland by POLAR3 quintile: 8 days after A level results day

Placed 18 year old applicants: entry rate





P.11 Placed 18 year old applicants from Northern Ireland by POLAR3 quintile: 8 days after A level results day Placed 18 year old applicants: entry rate


Applicant Status	POLAR3	2013	2014	2015	2016	2017
Placed	Quintile 1	14.6%	15.5%	15.9%	15.7%	16.2%
	Quintile 2	23.6%	25.0%	22.1%	26.0%	24.8%
	Quintile 3	30.6%	30.7%	30.0%	31.5%	30.3%
	Quintile 4	37.8%	37.4%	35.9%	38.0%	38.4%
	Quintile 5	49.0%	46.7%	45.6%	46.3%	46.5%

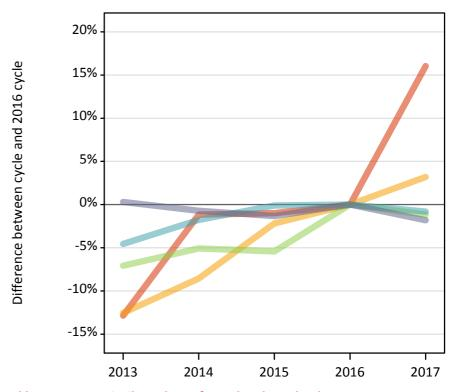
P.12 Placed 18 year old applicants from Northern Ireland by POLAR3 quintile: 8 days after A level results day Placed 18 year old applicants: entry rate (indexed to 100 = Quintile 1)

Applicant Status	POLAR3	2013	2014	2015	2016	2017
Placed	Quintile 1	100	100	100	100	100
	Quintile 2	161	161	139	165	153
	Quintile 3	209	198	188	200	187
	Quintile 4	259	241	225	242	236
	Quintile 5	335	301	286	295	286

P.13 Placed 18 year old applicants from Scotland by POLAR3 quintile: 8 days after A level results day

Placed 18 year old applicants: change relative to 2016 cycle totals





P.14 Placed 18 year old applicants from Scotland by POLAR3 quintile: 8 days after A level results day


Applicant Status	POLAR3	2013	2014	2015	2016	2017
Placed	Quintile 1	520	590	590	600	700
	Quintile 2	1,320	1,380	1,470	1,510	1,560
	Quintile 3	2,140	2,190	2,180	2,310	2,280
	Quintile 4	3,280	3,370	3,430	3,430	3,400
	Quintile 5	6,800	6,730	6,690	6,780	6,660

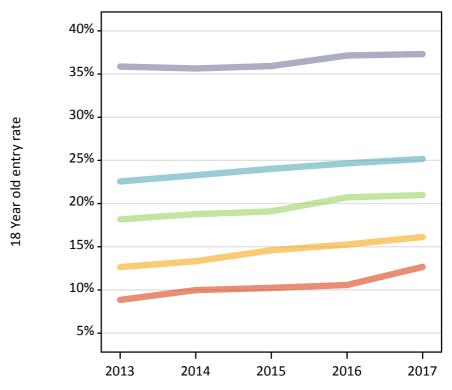
P.15 Placed 18 year old applicants from Scotland by POLAR3 quintile: 8 days after A level results day Placed 18 year old applicants: change relative to 2016 cycle totals

Applicant Status	POLAR3	2013	2014	2015	2016	2017
Placed	Quintile 1	-13%	-1%	-1%	0%	16%
	Quintile 2	-13%	-9%	-2%	0%	3%
	Quintile 3	-7%	-5%	-5%	0%	-1%
	Quintile 4	-5%	-2%	-0%	0%	-1%
	Quintile 5	0%	-1%	-1%	0%	-2%

P.16 Placed 18 year old applicants from Scotland by POLAR3 quintile: 8 days after A level results day

Placed 18 year old applicants: entry rate





P.17 Placed 18 year old applicants from Scotland by POLAR3 quintile: 8 days after A level results day Placed 18 year old applicants: entry rate

Applicant Status	POLAR3	2013	2014	2015	2016	2017
Placed	Quintile 1	8.8%	10.0%	10.2%	10.6%	12.7%
	Quintile 2	12.7%	13.3%	14.6%	15.3%	16.1%
	Quintile 3	18.2%	18.8%	19.1%	20.7%	21.0%
	Quintile 4	22.6%	23.3%	24.0%	24.6%	25.2%
	Quintile 5	35.9%	35.7%	35.9%	37.1%	37.3%

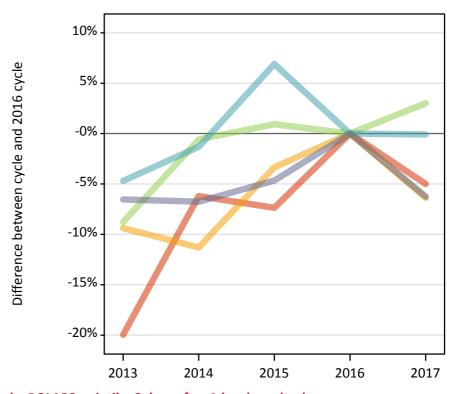
P.18 Placed 18 year old applicants from Scotland by POLAR3 quintile: 8 days after A level results day Placed 18 year old applicants: entry rate (indexed to 100 = Quintile 1)

Applicant Status	POLAR3	2013	2014	2015	2016	2017
Placed	Quintile 1	100	100	100	100	100
	Quintile 2	143	134	143	144	127
	Quintile 3	205	188	186	196	166
	Quintile 4	255	233	235	233	199
	Quintile 5	405	357	351	351	294

P.19 Placed 18 year old applicants from Wales by POLAR3 quintile: 8 days after A level results day

Placed 18 year old applicants: change relative to 2016 cycle totals





P.20 Placed 18 year old applicants from Wales by POLAR3 quintile: 8 days after A level results day

Applicant Status	POLAR3	2013	2014	2015	2016	2017
Placed	Quintile 1	1,250	1,470	1,450	1,560	1,490
	Quintile 2	1,980	1,940	2,110	2,190	2,050
	Quintile 3	1,580	1,720	1,750	1,730	1,780
	Quintile 4	2,120	2,190	2,370	2,220	2,220
	Quintile 5	2,630	2,620	2,680	2,810	2,640

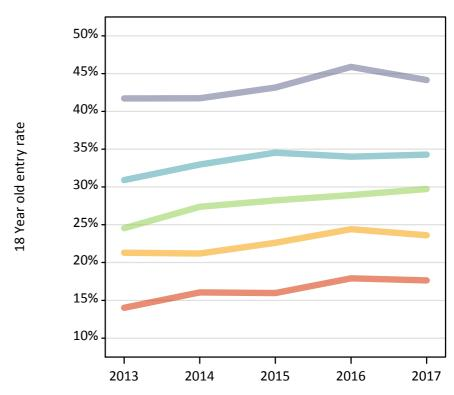
P.21 Placed 18 year old applicants from Wales by POLAR3 quintile: 8 days after A level results day Placed 18 year old applicants: change relative to 2016 cycle totals

Applicant Status	POLAR3	2013	2014	2015	2016	2017
Placed	Quintile 1	-20%	-6%	-7%	0%	-5%
	Quintile 2	-9%	-11%	-3%	0%	-6%
	Quintile 3	-9%	-1%	1%	0%	3%
	Quintile 4	-5%	-1%	7%	0%	-0%
	Quintile 5	-7%	-7%	-5%	0%	-6%

P.22 Placed 18 year old applicants from Wales by POLAR3 quintile: 8 days after A level results day

Placed 18 year old applicants: entry rate





P.23 Placed 18 year old applicants from Wales by POLAR3 quintile: 8 days after A level results day Placed 18 year old applicants: entry rate

Applicant Status	POLAR3	2013	2014	2015	2016	2017
Placed	Quintile 1	14.0%	16.0%	16.0%	17.9%	17.6%
	Quintile 2	21.3%	21.2%	22.6%	24.4%	23.6%
	Quintile 3	24.5%	27.4%	28.2%	28.9%	29.7%
	Quintile 4	30.9%	33.0%	34.5%	34.0%	34.3%
	Quintile 5	41.7%	41.7%	43.2%	45.9%	44.2%

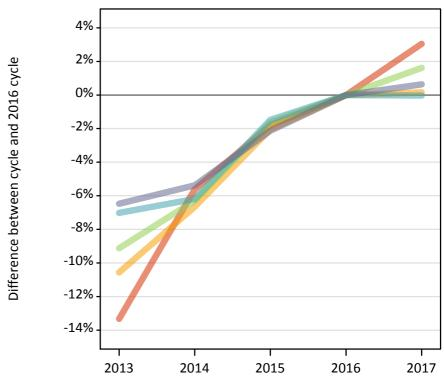
P.24 Placed 18 year old applicants from Wales by POLAR3 quintile: 8 days after A level results day Placed 18 year old applicants: entry rate (indexed to 100 = Quintile 1)

Applicant Status	POLAR3	2013	2014	2015	2016	2017
Placed	Quintile 1	100	100	100	100	100
	Quintile 2	152	132	142	136	134
	Quintile 3	175	171	177	161	169
	Quintile 4	221	206	216	190	194
	Quintile 5	298	260	270	256	250

P.25 Placed 18 year old applicants from the UK by POLAR3 quintile: 8 days after A level results day

Placed 18 year old applicants: change relative to 2016 cycle totals





P.26 Placed 18 year old applicants from the UK by POLAR3 quintile: 8 days after A level results day

Applicant Status	POLAR3	2013	2014	2015	2016	2017
Placed	Quintile 1	21,430	23,340	24,280	24,730	25,480
	Quintile 2	31,990	33,390	35,040	35,770	35,820
	Quintile 3	40,960	42,240	44,340	45,080	45,800
	Quintile 4	51,000	51,460	54,040	54,850	54,830
	Quintile 5	69,780	70,590	73,020	74,610	75,080

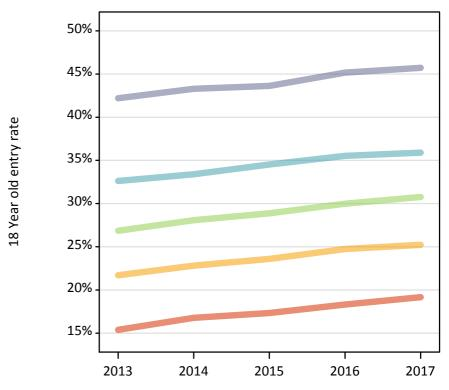
P.27 Placed 18 year old applicants from the UK by POLAR3 quintile: 8 days after A level results day Placed 18 year old applicants: change relative to 2016 cycle totals

Applicant Status	POLAR3	2013	2014	2015	2016	2017
Placed	Quintile 1	-13%	-6%	-2%	0%	3%
	Quintile 2	-11%	-7%	-2%	0%	0%
	Quintile 3	-9%	-6%	-2%	0%	2%
	Quintile 4	-7%	-6%	-1%	0%	-0%
	Quintile 5	-6%	-5%	-2%	0%	1%

P.28 Placed 18 year old applicants from the UK by POLAR3 quintile: 8 days after A level results day

Placed 18 year old applicants: entry rate





P.29 Placed 18 year old applicants from the UK by POLAR3 quintile: 8 days after A level results day Placed 18 year old applicants: entry rate

Applicant Status	POLAR3	2013	2014	2015	2016	2017
Placed	Quintile 1	15.4%	16.8%	17.3%	18.3%	19.2%
	Quintile 2	21.7%	22.8%	23.6%	24.7%	25.2%
	Quintile 3	26.9%	28.1%	28.9%	30.0%	30.8%
	Quintile 4	32.6%	33.4%	34.5%	35.5%	35.9%
	Quintile 5	42.2%	43.3%	43.6%	45.2%	45.7%

P.30 Placed 18 year old applicants from the UK by POLAR3 quintile: 8 days after A level results day Placed 18 year old applicants: entry rate (indexed to 100 = Quintile 1)

Applicant Status	POLAR3	2013	2014	2015	2016	2017
Placed	Quintile 1	100	100	100	100	100
	Quintile 2	141	136	136	135	132
	Quintile 3	175	167	167	164	161
	Quintile 4	212	199	199	194	187
	Quintile 5	274	258	252	247	239