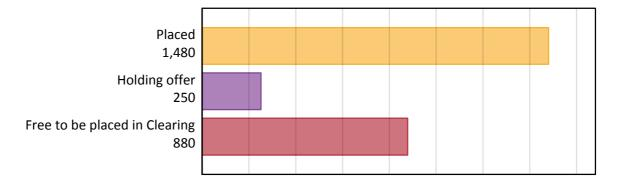
AB.1 Placed applicants to nursing from Wales, 2017 cycle

Applicant type	Status	2017
Main scheme	Placed (Clearing)	80
	Placed (Adjustment)	0
	Placed (Firm)	1,320
	Placed (Insurance)	20
	Placed (Other)	50
	Holding offer	250
	Free to be placed in Clearing	880
Direct to Clearing	Placed (Direct to Clearing)	20
	Other (Direct to Clearing)	20
All applicants	Placed	1,480

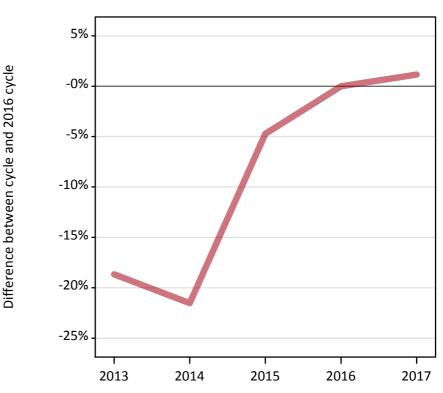
AB.2 Summary of nursing applicants who are placed, holding offers or free to be placed in Clearing (Wales)



UC\S

AB.3 Placed applicants to nursing from Wales: 12 days after A level results day Placed applicants to nursing: difference between cycle and 2016 cycle

Placed



AB.4 Placed applicants to nursing from Wales: 12 days after A level results day Placed applicants to nursing: applicants at 12 days after A level results day

Applicant type	Status	2013	2014	2015	2016	2017
All applicants	Placed	1,190	1,150	1,390	1,460	1,480

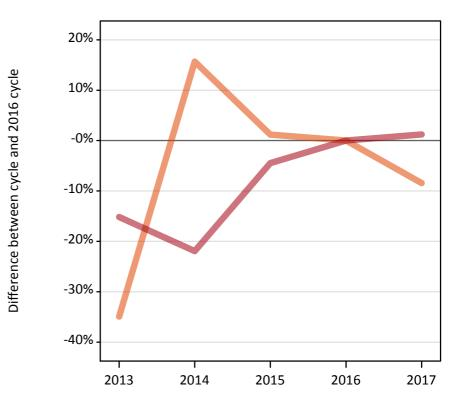
AB.5 Placed applicants to nursing from Wales: 12 days after A level results day

Placed applicants to nursing: difference between cycle and 2016 cycle

Applicant type	Status	2013	2014	2015	2016	2017
All applicants	Placed	-19%	-22%	-5%	0%	1%

AB.6 Placed main scheme applicants to nursing from Wales: 12 days after A level results day Selected placed routes: difference between cycle and 2016 cycle





AB.7 Placed main scheme applicants to nursing from Wales: 12 days after A level results day All Main scheme placed routes (excluding Adjustment): applicants at 12 days after A level results day

Applicant type	Status	2013	2014	2015	2016	2017
Main scheme	Placed (Clearing)	50	100	80	80	80
	Placed (Firm)	1,100	1,010	1,240	1,300	1,320
	Placed (Insurance)	10	20	20	30	20
	Placed (Other)	20	20	30	50	50

AB.8 Placed main scheme applicants to nursing from Wales: 12 days after A level results day Selected placed routes: difference between cycle and 2016 cycle

Applicant type	Status	2013	2014	2015	2016	2017
Main scheme	Placed (Clearing)	-35%	16%	1%	0%	-8%
	Placed (Firm)	-15%	-22%	-4%	0%	1%
	Placed (Insurance)	-70%	-41%	-11%	0%	-37%

[This chart is not part of this report]

AB.10 Main scheme applicants placed to nursing through adjustment: 12 days after A level results day Placed through adjustment: applicants at 12 days after A level results day

Applicant type	Status	2013	2014	2015	2016	2017
Main scheme	Placed (Adjustment)	0	0	0	0	0

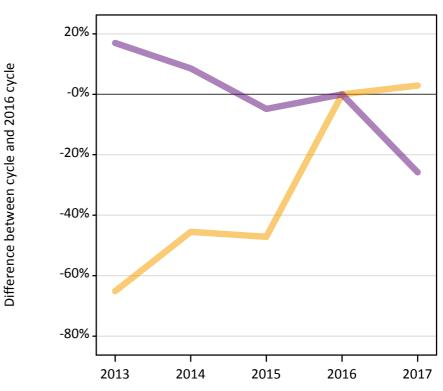
AB.11 Main scheme applicants placed to nursing through adjustment: 12 days after A level results day Placed through adjustment: difference between cycle and 2016 cycle

[This table is not part of this report]

AB.12 Main scheme applicants to nursing not currently placed from Wales: **12** days after A level results day Applicants in unplaced states: difference between cycle and 2016 cycle

Holding offer

Free to be placed in Clearing



AB.13 Main scheme applicants to nursing not currently placed from Wales: 12 days after A level results day Applicants in unplaced states: applicants at 12 days after A level results day

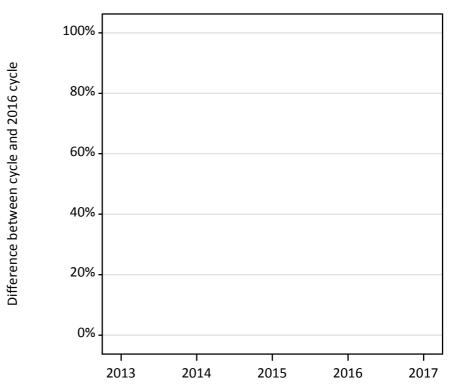
Applicant type	Status	2013	2014	2015	2016	2017
Main scheme	Holding offer	90	130	130	240	250
	Free to be placed in Clearing	1,380	1,280	1,130	1,180	880

AB.14 Main scheme applicants to nursing not currently placed from Wales: 12 days after A level results day Applicants in unplaced states: difference between cycle and 2016 cycle

Applicant type	Status	2013	2014	2015	2016	2017
Main scheme	Holding offer	-65%	-45%	-47%	0%	3%
	Free to be placed in Clearing	17%	9%	-5%	0%	-26%

AB.15 Direct to Clearing applicants from Wales: 12 days after A level results day Placed (Direct to Clearing): difference between cycle and 2016 cycle

Placed (Direct to Clearing)



AB.16 Direct to Clearing applicants from Wales: 12 days after A level results day Direct to Clearing 12 days after A level results day

Applicant type	Status	2013	2014	2015	2016	2017
Direct to Clearing	Placed (Direct to Clearing)	0	0	10	10	20
	Other (Direct to Clearing)	0	0	0	0	20

AB.17 Direct to Clearing applicants from Wales: 12 days after A level results day

Placed (Direct to Clearing): difference between cycle and 2016 cycle

Applicant type	Status	2013	2014	2015	2016	2017
Direct to Clearing	Placed (Direct to Clearing)	-50%	-63%	75%	0%	138%