

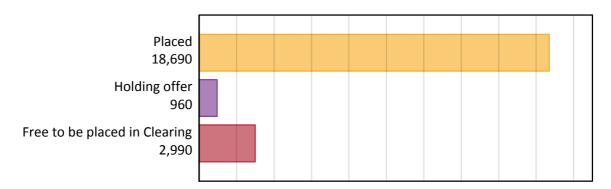
# **Daily Clearing Analysis: Overview**

### Analysis at 00:05 on Tuesday 29 August 2017 (12 days after A level results day)

#### A.1 Applicants by type and status from Wales, 2017 cycle

| Applicant type     | Status                        | 2017   |
|--------------------|-------------------------------|--------|
| Main scheme        | Placed (Clearing)             | 1,230  |
|                    | Placed (Adjustment)           | 30     |
|                    | Placed (Firm)                 | 15,420 |
|                    | Placed (Insurance)            | 1,050  |
|                    | Placed (Other)                | 570    |
|                    | Holding offer                 | 960    |
|                    | Free to be placed in Clearing | 2,990  |
| Direct to Clearing | Placed (Direct to Clearing)   | 400    |
|                    | Other (Direct to Clearing)    | 320    |
| All applicants     | Placed                        | 18,690 |

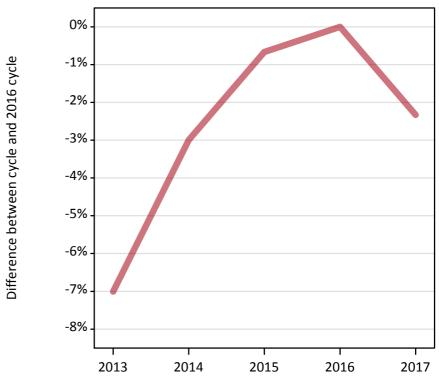
#### A.2 Summary of applicants who are placed, holding offers or free to be placed in Clearing (Wales)



#### A.3 All placed applicants from Wales: 12 days after A level results day

All placed applicants: difference between cycle and 2016 cycle

Placed



### A.4 All placed applicants from Wales: 12 days after A level results day

All placed applicants: applicants at 12 days after A level results day

| Applicant type | Status | 2013   | 2014   | 2015   | 2016   | 2017   |
|----------------|--------|--------|--------|--------|--------|--------|
| All applicants | Placed | 17,800 | 18,570 | 19,010 | 19,140 | 18,690 |

#### A.5 All placed applicants from Wales: 12 days after A level results day

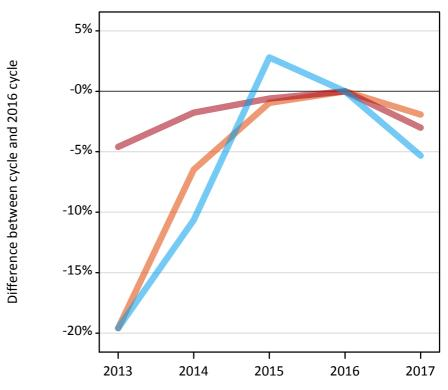
All placed applicants: difference between cycle and 2016 cycle

| Applicant type | Status | 2013 | 2014 | 2015 | 2016 | 2017 |
|----------------|--------|------|------|------|------|------|
| All applicants | Placed | -7%  | -3%  | -1%  | 0%   | -2%  |

#### A.6 Placed main scheme applicants from Wales: 12 days after A level results day

Selected placed routes: difference between cycle and 2016 cycle

Placed (Clearing)
Placed (Firm)
Placed (Insurance)



A.7 Placed main scheme applicants from Wales: 12 days after A level results day

All Main scheme placed routes (excluding Adjustment): applicants at 12 days after A level results day

| Applicant type | Status             | 2013   | 2014   | 2015   | 2016   | 2017   |
|----------------|--------------------|--------|--------|--------|--------|--------|
| Main scheme    | Placed (Clearing)  | 1,010  | 1,170  | 1,240  | 1,250  | 1,230  |
|                | Placed (Firm)      | 15,170 | 15,620 | 15,800 | 15,900 | 15,420 |
|                | Placed (Insurance) | 890    | 990    | 1,140  | 1,110  | 1,050  |
|                | Placed (Other)     | 410    | 480    | 480    | 550    | 570    |

#### A.8 Placed main scheme applicants from Wales: 12 days after A level results day

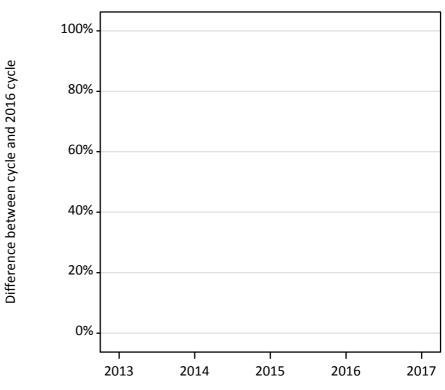
Selected placed routes: difference between cycle and 2016 cycle

| Applicant type | Status             | 2013 | 2014 | 2015 | 2016 | 2017 |
|----------------|--------------------|------|------|------|------|------|
| Main scheme    | Placed (Clearing)  | -20% | -6%  | -1%  | 0%   | -2%  |
|                | Placed (Firm)      | -5%  | -2%  | -1%  | 0%   | -3%  |
|                | Placed (Insurance) | -20% | -11% | 3%   | 0%   | -5%  |

#### A.9 Main scheme applicants placed through adjustment: 12 days after A level results day

Placed through adjustment: difference between cycle and 2016 cycle

Placed (Adjustment)



#### A.10 Main scheme applicants placed through adjustment: 12 days after A level results day

Placed through adjustment: applicants at 12 days after A level results day

| Applicant type | Status              | 2013 | 2014 | 2015 | 2016 | 2017 |
|----------------|---------------------|------|------|------|------|------|
| Main scheme    | Placed (Adjustment) | 30   | 30   | 30   | 20   | 30   |

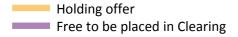
#### A.11 Main scheme applicants placed through adjustment: 12 days after A level results day

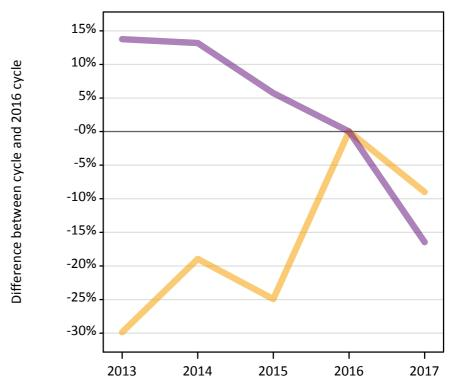
Placed through adjustment: difference between cycle and 2016 cycle

| Applicant type | Status              | 2013 | 2014 | 2015 | 2016 | 2017 |
|----------------|---------------------|------|------|------|------|------|
| Main scheme    | Placed (Adjustment) | 37%  | 68%  | 47%  | 0%   | 74%  |

#### A.12 Main scheme applicants not currently placed from Wales: 12 days after A level results day

Applicants in unplaced states: difference between cycle and 2016 cycle





A.13 Main scheme applicants not currently placed from Wales: 12 days after A level results day

Applicants in unplaced states: applicants at 12 days after A level results day

| Applicant type | Status                        | 2013  | 2014  | 2015  | 2016  | 2017  |
|----------------|-------------------------------|-------|-------|-------|-------|-------|
| Main scheme    | Holding offer                 | 740   | 860   | 790   | 1,060 | 960   |
|                | Free to be placed in Clearing | 4,080 | 4,050 | 3,790 | 3,580 | 2,990 |

#### A.14 Main scheme applicants not currently placed from Wales: 12 days after A level results day

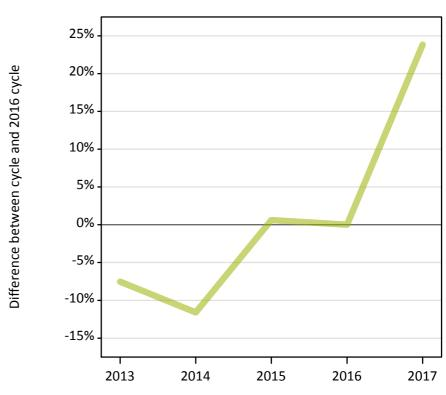
Applicants in unplaced states: difference between cycle and 2016 cycle

| Applicant | type | Status                        | 2013 | 2014 | 2015 | 2016 | 2017 |
|-----------|------|-------------------------------|------|------|------|------|------|
| Main sch  | eme  | Holding offer                 | -30% | -19% | -25% | 0%   | -9%  |
|           |      | Free to be placed in Clearing | 14%  | 13%  | 6%   | 0%   | -16% |

#### A.15 Direct to Clearing applicants from Wales: 12 days after A level results day

Placed (Direct to Clearing): difference between cycle and 2016 cycle

Placed (Direct to Clearing)



## **A.16 Direct to Clearing applicants from Wales: 12 days after A level results day**Direct to Clearing 12 days after A level results day

Applicant type 2013 2014 2015 2016 2017 Status Placed (Direct to Clearing) 300 280 320 320 400 Direct to Clearing Other (Direct to Clearing) 240 270 280 250 320

#### A.17 Direct to Clearing applicants from Wales: 12 days after A level results day

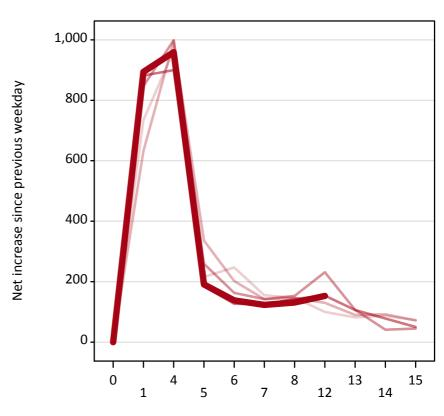
Placed (Direct to Clearing): difference between cycle and 2016 cycle

| Applicant type Status                         | 2013    | 2014 | 2015 | 2016 | 2017 |
|---|---------|------|------|------|------|
| Direct to Clearing Placed (Direct to Clearing | ng) -8% | -12% | 1%   | 0%   | 24%  |

#### A.18 All Placed: Daily net change (from Wales)

Net increase since previous weekday (2017 cycle up to 12 days after A level results day)





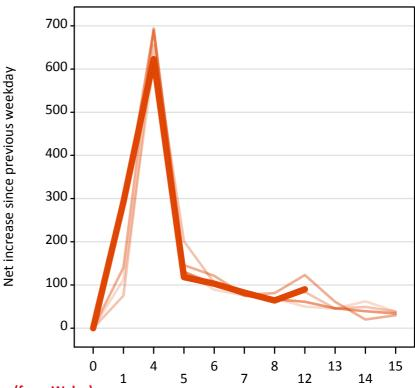
A.19 All Placed: Daily net change (from Wales)

| Applicant status, days since A level results day |    | 2013 | 2014  | 2015  | 2016 | 2017 |
|--|----|------|-------|-------|------|------|
| All Placed                                       | 0  | 0    | 0     | 0     | 0    | 0    |
|  | 1  | 730  | 630   | 850   | 880  | 890  |
|  | 4  | 970  | 1,000 | 1,000 | 900  | 960  |
|  | 5  | 220  | 340   | 260   | 180  | 190  |
|  | 6  | 250  | 200   | 160   | 130  | 140  |
|  | 7  | 160  | 140   | 140   | 130  | 120  |
|  | 8  | 150  | 150   | 150   | 140  | 130  |
|  | 12 | 100  | 130   | 230   | 150  | 150  |
|  | 13 | 80   | 90    | 110   | 110  |      |
|  | 14 | 90   | 90    | 40    | 80   |      |
|  | 15 | 70   | 70    | 50    | 50   |      |

#### A.20 Placed through Clearing only: Daily net change (from Wales)

Net increase since previous weekday (2017 cycle up to 12 days after A level results day)





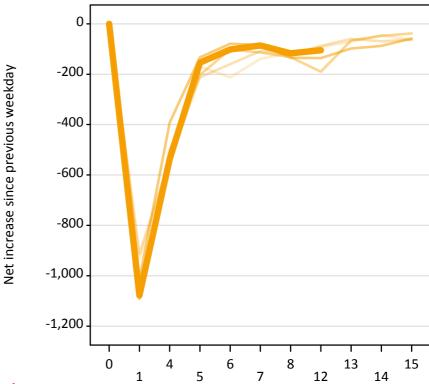
A.21 Placed through Clearing only: Daily net change (from Wales)

| Applicant status, days since A level results day |    | 2013 | 2014 | 2015 | 2016 | 2017 |
|--|----|------|------|------|------|------|
| Placed through Clearing only                     | 0  | 0    | 0    | 0    | 0    | 0    |
|  | 1  | 110  | 80   | 140  | 280  | 290  |
|  | 4  | 610  | 660  | 690  | 690  | 620  |
|  | 5  | 130  | 200  | 150  | 130  | 120  |
|  | 6  | 90   | 110  | 120  | 100  | 100  |
|  | 7  | 80   | 80   | 80   | 80   | 80   |
|  | 8  | 70   | 60   | 80   | 70   | 60   |
|  | 12 | 50   | 80   | 120  | 60   | 90   |
|  | 13 | 50   | 50   | 60   | 50   |      |
|  | 14 | 60   | 50   | 20   | 40   |      |
|  | 15 | 40   | 40   | 30   | 30   |      |

#### A.22 Holding Offer: Daily net change (from Wales)

Net increase since previous weekday (2017 cycle up to 12 days after A level results day)





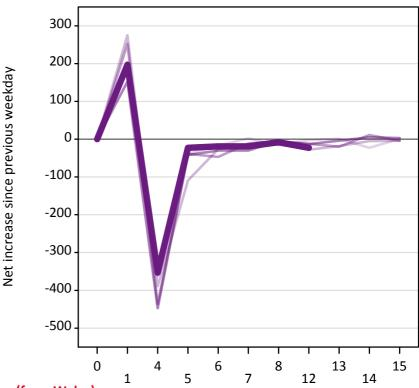
A.23 Holding Offer: Daily net change (from Wales)

| Applicant status, days since A level results day |    | 2013 | 2014 | 2015   | 2016   | 2017   |
|--|----|------|------|--------|--------|--------|
| Holding Offer                                    | 0  | 0    | 0    | 0      | 0      | 0      |
|  | 1  | -930 | -910 | -1,090 | -1,010 | -1,080 |
|  | 4  | -540 | -540 | -500   | -390   | -540   |
|  | 5  | -170 | -210 | -200   | -130   | -150   |
|  | 6  | -210 | -160 | -100   | -80    | -100   |
|  | 7  | -140 | -110 | -110   | -80    | -90    |
|  | 8  | -120 | -120 | -130   | -140   | -120   |
|  | 12 | -90  | -90  | -190   | -140   | -110   |
|  | 13 | -70  | -60  | -70    | -100   |        |
|  | 14 | -50  | -70  | -50    | -90    |        |
|  | 15 | -60  | -60  | -40    | -60    |        |

#### A.24 Free to be placed in Clearing: Daily net change (from Wales)

Net increase since previous weekday (2017 cycle up to 12 days after A level results day)





A.25 Free to be placed in Clearing: Daily net change (from Wales)

| Applicant status, days since A level results day |    | 2013 | 2014 | 2015 | 2016 | 2017 |
|--|----|------|------|------|------|------|
| Free to be placed in Clearing                    | 0  | 0    | 0    | 0    | 0    | 0    |
|  | 1  | 200  | 280  | 250  | 150  | 200  |
|  | 4  | -360 | -390 | -440 | -450 | -350 |
|  | 5  | -40  | -110 | -40  | -40  | -20  |
|  | 6  | -20  | -30  | -50  | -30  | -20  |
|  | 7  | 0    | -20  | -10  | -30  | -20  |
|  | 8  | -20  | -10  | -10  | -10  | -10  |
|  | 12 | 0    | -30  | -10  | -10  | -20  |
|  | 13 | 0    | -20  | -20  | 0    |      |
|  | 14 | -20  | -10  | 10   | 10   |      |
|  | 15 | 0    | 0    | 0    | 0    |      |