

Daily Clearing Analysis: Overview

B7 Nursing analysis at 00:05 on Friday 1 September 2017 (15 days after A level results day)

AB.1 Placed applicants to nursing from Northern Ireland, 2017 cycle

Applicant type	Status	2017
Main scheme	Placed (Clearing)	110
	Placed (Adjustment)	10
	Placed (Firm)	890
	Placed (Insurance)	20
	Placed (Other)	20
	Holding offer	20
	Free to be placed in Clearing	1,190
Direct to Clearing	Placed (Direct to Clearing)	0
	Other (Direct to Clearing)	0
All applicants	Placed	1,050

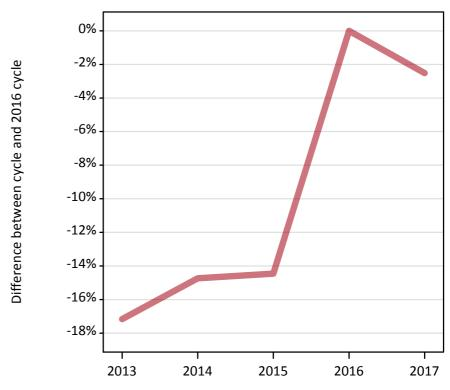
AB.2 Summary of nursing applicants who are placed, holding offers or free to be placed in Clearing (Northern Ireland)



AB.3 Placed applicants to nursing from Northern Ireland: 15 days after A level results day

Placed applicants to nursing: difference between cycle and 2016 cycle

Placed



AB.4 Placed applicants to nursing from Northern Ireland: 15 days after A level results day

Placed applicants to nursing: applicants at 15 days after A level results day

Applicant type	Status	2013	2014	2015	2016	2017
All applicants	Placed	890	910	920	1,070	1,050

AB.5 Placed applicants to nursing from Northern Ireland: 15 days after A level results day

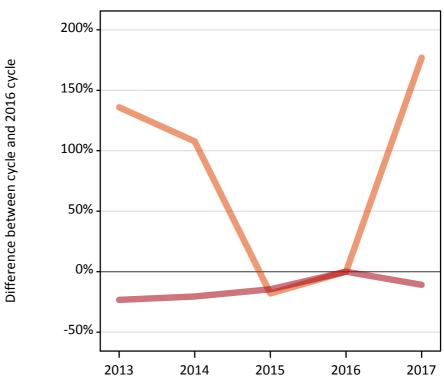
Placed applicants to nursing: difference between cycle and 2016 cycle

Applicant type	Status	2013	2014	2015	2016	2017
All applicants	Placed	-17%	-15%	-14%	0%	-3%

AB.6 Placed main scheme applicants to nursing from Northern Ireland: 15 days after A level results day

Selected placed routes: difference between cycle and 2016 cycle





AB.7 Placed main scheme applicants to nursing from Northern Ireland: 15 days after A level results day All Main scheme placed routes (excluding Adjustment): applicants at 15 days after A level results day

Applicant type	Status	2013	2014	2015	2016	2017
Main scheme	Placed (Clearing)	90	80	30	40	110
	Placed (Firm)	760	790	850	1,000	890
	Placed (Insurance)	20	30	20	30	20
	Placed (Other)	10	10	10	10	20

AB.8 Placed main scheme applicants to nursing from Northern Ireland: 15 days after A level results day Selected placed routes: difference between cycle and 2016 cycle

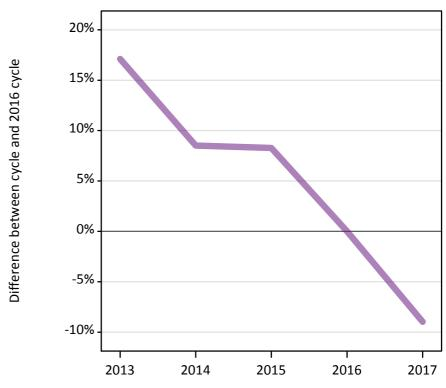
Applicant type	Status	2013	2014	2015	2016	2017
Main scheme	Placed (Clearing)	136%	108%	-18%	0%	177%
	Placed (Firm)	-23%	-20%	-15%	0%	-11%
	Placed (Insurance)	-28%	3%	-28%	0%	-21%

[This chart is n	ot part of this report]					
AR 10 Main schem	e applicants placed to nursing thro	ugh adjustment: 1	5 days after /	Δ level result:	s dav	
	ustment: applicants at 15 days after			a level result	July	
Applicant type	Status	2013	2014	2015	2016	2017
Main scheme	Placed (Adjustment)	0	0	0	0	10
	e applicants placed to nursing throustment: difference between cycle		5 days after <i>i</i>	A level result	s day	
[This table is n	ot part of this report]					

AB.9 Main scheme applicants placed to nursing through adjustment: 15 days after A level results day

Placed through adjustment: difference between cycle and 2016 cycle

Holding offer
Free to be placed in Clearing



AB.13 Main scheme applicants to nursing not currently placed from Northern Ireland: 15 days after A level results day Applicants in unplaced states: applicants at 15 days after A level results day

Applicant type	Status	2013	2014	2015	2016	2017
Main scheme	Holding offer	30	30	30	20	20
	Free to be placed in Clearing	1,530	1,420	1,410	1,300	1,190

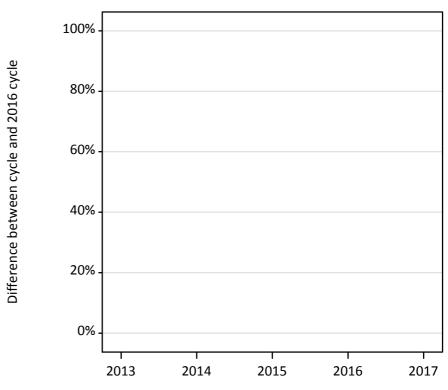
AB.14 Main scheme applicants to nursing not currently placed from Northern Ireland: 15 days after A level results day Applicants in unplaced states: difference between cycle and 2016 cycle

Applicant type	Status	2013	2014	2015	2016	2017
Main scheme	Holding offer	35%	45%	30%	0%	20%
	Free to be placed in Clearing	17%	9%	8%	0%	-9%

AB.15 Direct to Clearing applicants from Northern Ireland: 15 days after A level results day

Placed (Direct to Clearing): difference between cycle and 2016 cycle

Placed (Direct to Clearing)



AB.16 Direct to Clearing applicants from Northern Ireland: 15 days after A level results day Direct to Clearing 15 days after A level results day

Applicant type	Status	2013	2014	2015	2016	2017
Direct to Clearing	Placed (Direct to Clearing)	0	0	0	0	0
	Other (Direct to Clearing)	0	0	0	0	0

AB.17 Direct to Clearing applicants from Northern Ireland: 15 days after A level results day

Placed (Direct to Clearing): difference between cycle and 2016 cycle

Applicant type Stat	ntus	2013	2014	2015	2016	2017
Direct to Clearing Place	ced (Direct to Clearing)	50%	-100%	-50%	0%	-100%