

# **Daily Clearing Analysis: Overview**

B7 Nursing analysis at 00:05 on Thursday 24 August 2017 (7 days after A level results day)

### AB.1 Placed applicants to nursing from Northern Ireland, 2017 cycle

Applicant type	Status	2017
Main scheme	Placed (Clearing)	90
	Placed (Adjustment)	10
	Placed (Firm)	870
	Placed (Insurance)	30
	Placed (Other)	20
	Holding offer	80
	Free to be placed in Clearing	1,150
Direct to Clearing	Placed (Direct to Clearing)	0
	Other (Direct to Clearing)	0
All applicants	Placed	1,000

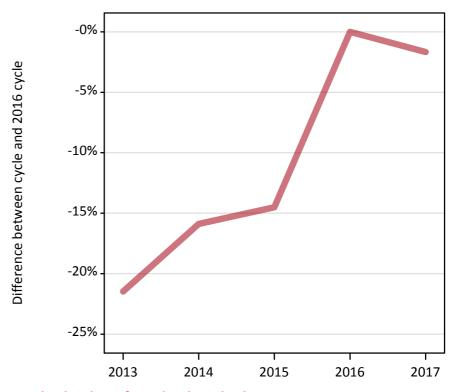
### AB.2 Summary of nursing applicants who are placed, holding offers or free to be placed in Clearing (Northern Ireland)



#### AB.3 Placed applicants to nursing from Northern Ireland: 7 days after A level results day

Placed applicants to nursing: difference between cycle and 2016 cycle

Placed



AB.4 Placed applicants to nursing from Northern Ireland: 7 days after A level results day

Placed applicants to nursing: applicants at 7 days after A level results day

Applicant type	Status	2013	2014	2015	2016	2017
All applicants	Placed	800	860	870	1,020	1,000

#### AB.5 Placed applicants to nursing from Northern Ireland: 7 days after A level results day

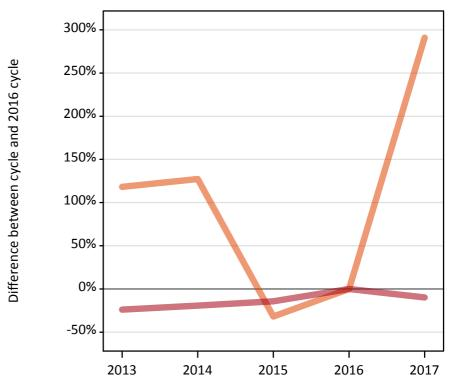
Placed applicants to nursing: difference between cycle and 2016 cycle

Applicant type	Status	2013	2014	2015	2016	2017
All applicants	Placed	-21%	-16%	-15%	0%	-2%

### AB.6 Placed main scheme applicants to nursing from Northern Ireland: 7 days after A level results day

Selected placed routes: difference between cycle and 2016 cycle





AB.7 Placed main scheme applicants to nursing from Northern Ireland: 7 days after A level results day All Main scheme placed routes (excluding Adjustment): applicants at 7 days after A level results day

Applicant type	Status	2013	2014	2015	2016	2017
Main scheme	Placed (Clearing)	50	50	20	20	90
	Placed (Firm)	730	780	830	960	870
	Placed (Insurance)	10	20	20	30	30
	Placed (Other)	10	10	10	0	20

# AB.8 Placed main scheme applicants to nursing from Northern Ireland: 7 days after A level results day Selected placed routes: difference between cycle and 2016 cycle

Applicant type	Status	2013	2014	2015	2016	2017
Main scheme	Placed (Clearing)	118%	127%	-32%	0%	291%
	Placed (Firm)	-24%	-19%	-14%	0%	-10%
	Placed (Insurance)	-55%	-26%	-35%	0%	-16%

Placed through ad	justment: difference between cycle	and 2016 cycle				
[This short is r	and mart of this remort!					
[ I I I I S CI I a I C I S I	not part of this report]					
	ne applicants placed to nursing thro			A level resu	lts day	
Placed through ad	justment: applicants at 7 days after	· A level results da	У			
Applicant type	Status	2013	2014	2015	2016	2017
Main scheme	Placed (Adjustment)	0	0	0	0	10
	ne applicants placed to nursing thro	ough adjustment:	7 days after	A lovel recu	lts day	
i lacca tili ougii au			7 days arter	A level lesu	its day	
	justment: difference between cycle		7 days arter	A level lesu	no day	
			7 days arter	A level resu	its day	
[This table is r			7 days arter	A level lesu	ito day	
[This table is r	justment: difference between cycle		7 days arter	A level lesu	ito day	
[This table is r	justment: difference between cycle		7 days arter	A level lesu	ito day	

AB.9 Main scheme applicants placed to nursing through adjustment: 7 days after A level results day

## **AB.12 Main scheme applicants to nursing not currently placed from Northern Ireland: 7 days after A level results day** Applicants in unplaced states: difference between cycle and 2016 cycle

Holding offer
Free to be placed in Clearing



**AB.13 Main scheme applicants to nursing not currently placed from Northern Ireland: 7 days after A level results day** Applicants in unplaced states: applicants at 7 days after A level results day

Applicant type	Status	2013	2014	2015	2016	2017
Main scheme	Holding offer	100	80	80	90	80
	Free to be placed in Clearing	1,510	1,400	1,390	1,270	1,150

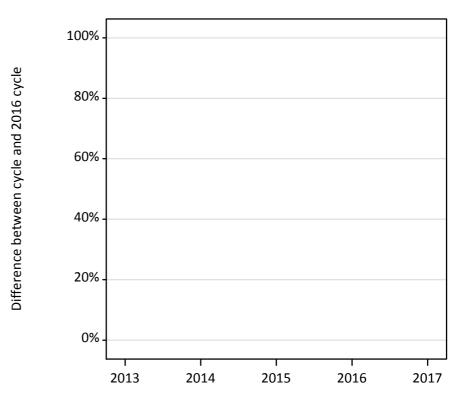
# **AB.14 Main scheme applicants to nursing not currently placed from Northern Ireland: 7 days after A level results day** Applicants in unplaced states: difference between cycle and 2016 cycle

Applicant type	Status	2013	2014	2015	2016	2017
Main scheme	Holding offer	15%	-6%	-14%	0%	-13%
	Free to be placed in Clearing	19%	10%	10%	0%	-10%

#### AB.15 Direct to Clearing applicants from Northern Ireland: 7 days after A level results day

Placed (Direct to Clearing): difference between cycle and 2016 cycle

Placed (Direct to Clearing)



**AB.16 Direct to Clearing applicants from Northern Ireland: 7 days after A level results day** Direct to Clearing 7 days after A level results day

Applicant type	Status	2013	2014	2015	2016	2017
Direct to Clearing	Placed (Direct to Clearing)	0	0	0	0	0
	Other (Direct to Clearing)	0	0	0	0	0

### AB.17 Direct to Clearing applicants from Northern Ireland: 7 days after A level results day

Placed (Direct to Clearing): difference between cycle and 2016 cycle

Applicant type S	Status	2013	2014	2015	2016	2017
Direct to Clearing	Placed (Direct to Clearing)		0%		0%	0%