Daily Clearing Analysis: Overview

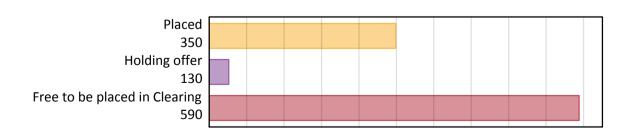


B7 Nursing analysis at 00:05 on Monday 20 August 2018 (4 days after A level results day)

AB.1 Placed applicants to nursing from the EU - excluding UK, 2018 cycle

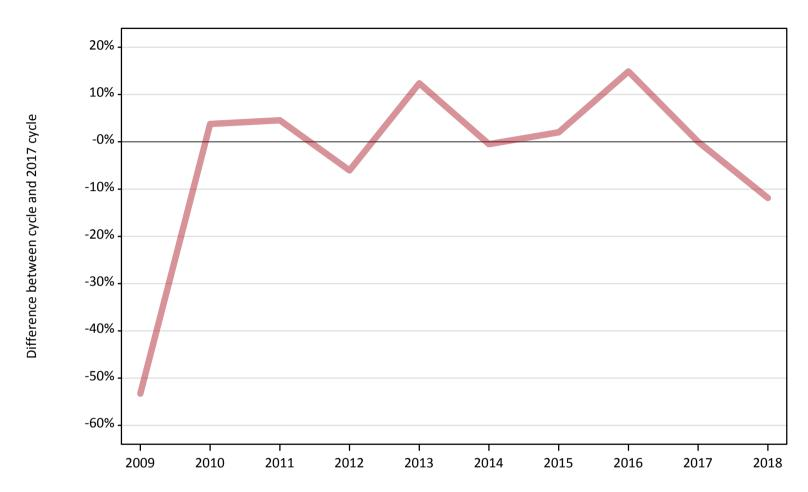
Applicant type	Status	2018
Main scheme	Placed (Clearing)	10
	Placed (Adjustment)	0
	Placed (Firm)	320
	Placed (Insurance)	10
	Placed (Other)	10
	Holding offer	130
	Free to be placed in Clearing	590
Direct to Clearing	Placed (Direct to Clearing)	0
	Other (Direct to Clearing)	10
All applicants	Placed	350

AB.2 Summary of nursing applicants who are placed, holding offers or free to be placed in Clearing (the EU - excluding UK)



Placed applicants to nursing: difference between cycle and 2017 cycle

Placed



Note: The percentage change is not plotted in the above chart for groups with fewer than 30 placed applicants in any one cycle.

AB.4 Placed applicants to nursing from the EU - excluding UK: 4 days after A level results day

Placed applicants to nursing: applicants at 4 days after A level results day

Applicant type Status	2009	2010	2011	2012	2013	2014	2015	2016	2017	2018
All applicants Placed	190	410	410	370	450	390	400	460	400	350

AB.5 Placed applicants to nursing from the EU - excluding UK: 4 days after A level results day

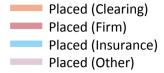
Placed applicants to nursing: difference between cycle and 2017 cycle

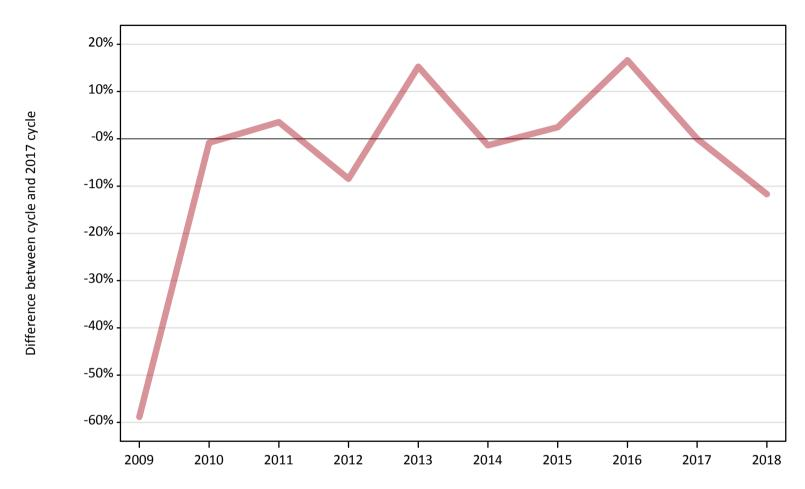
Applicant type Status	2009	2010	2011	2012	2013	2014	2015	2016	2017	2018
All applicants Placed	-53%	4%	5%	-6%	12%	-1%	2%	15%	0%	-12%

Note: The percentage change is not recorded in the above table for groups with fewer than 10 placed applicants in that cycle or in the 2017 cycle.

AB.6 Placed main scheme applicants to nursing from the EU - excluding UK: 4 days after A level results day

All Main scheme placed routes (excluding Adjustment): difference between cycle and 2017 cycle





Note: The percentage change is not plotted in the above chart for groups with fewer than 30 placed applicants in any one cycle.

AB.7 Placed main scheme applicants to nursing from the EU - excluding UK: 4 days after A level results day

All Main scheme placed routes (excluding Adjustment): applicants at 4 days after A level results day

Applicant type	Status	2009	2010	2011	2012	2013	2014	2015	2016	2017	2018
Main scheme	Placed (Clearing)	10	10	0	10	10	10	10	10	10	10
	Placed (Firm)	150	360	380	340	420	360	380	430	370	320
	Placed (Insurance)	0	10	0	10	0	10	10	10	10	10
	Placed (Other)	20	30	30	30	10	20	20	20	20	10

AB.8 Placed main scheme applicants to nursing from the EU - excluding UK: 4 days after A level results day

All Main scheme placed routes (excluding Adjustment): difference between cycle and 2017 cycle

Applicant type	Status	2009	2010	2011	2012	2013	2014	2015	2016	2017	2018
Main scheme	Placed (Clearing)	100%	80%		0%	40%	60%	40%	0%	0%	60%
	Placed (Firm)	-59%	-1%	4%	-8%	15%	-1%	2%	17%	0%	-12%
	Placed (Insurance)		-13%		-38%		-38%	-38%	-25%	0%	-25%
	Placed (Other)	44%	88%	75%	63%	-25%	13%	0%	0%	0%	-38%

Note: The percentage change is not recorded in the above table for groups with fewer than 10 placed applicants in that cycle or in the 2017 cycle.

AB.9 Main scheme applicants placed to nursing through adjustment: 4 days after A level results day

Placed through adjustment: difference between cycle and 2017 cycle

[This chart is not part of this report]

AB.10 Main scheme applicants placed to nursing through adjustment: 4 days after A level results day

Placed through adjustment: applicants at 4 days after A level results day

Applicant type Status	2009	2010	2011	2012	2013	2014	2015	2016	2017	2018
Main scheme Placed (Adjustment)	0	0	0	0	0	0	0	0	0	0

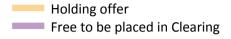
AB.11 Main scheme applicants placed to nursing through adjustment: 4 days after A level results day

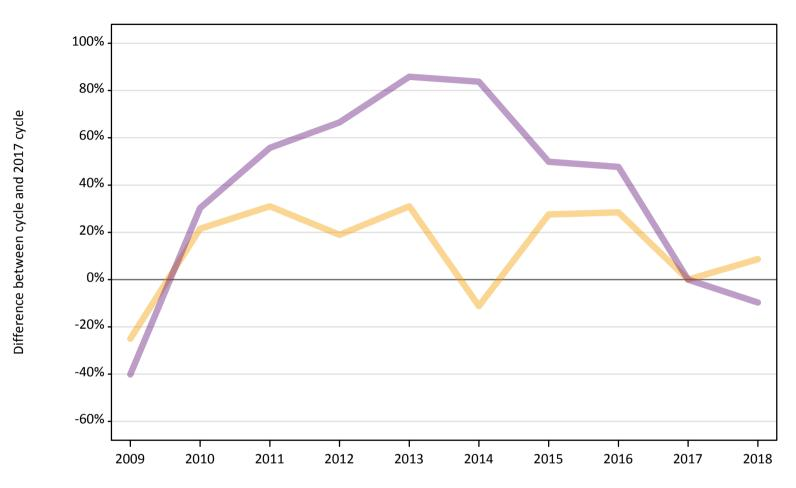
Placed through adjustment: difference between cycle and 2017 cycle

[This table is not part of this report]

AB.12 Main scheme applicants to nursing not currently placed from the EU - excluding UK: 4 days after A level results day

Applicants in unplaced states: difference between cycle and 2017 cycle





Note: The percentage change is not plotted in the above chart for groups with fewer than 30 unplaced applicants in any one cycle.

AB.13 Main scheme applicants to nursing not currently placed from the EU - excluding UK: 4 days after A level results day

Applicants in unplaced states: applicants at 4 days after A level results day

Applicant typ	oe Status	2009	2010	2011	2012	2013	2014	2015	2016	2017	2018
Main scheme	e Holding offer	90	140	150	140	150	100	150	150	120	130
	Free to be placed in Clearing	390	860	1,030	1,100	1,220	1,210	990	970	660	590

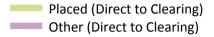
AB.14 Main scheme applicants to nursing not currently placed from the EU - excluding UK: 4 days after A level results day

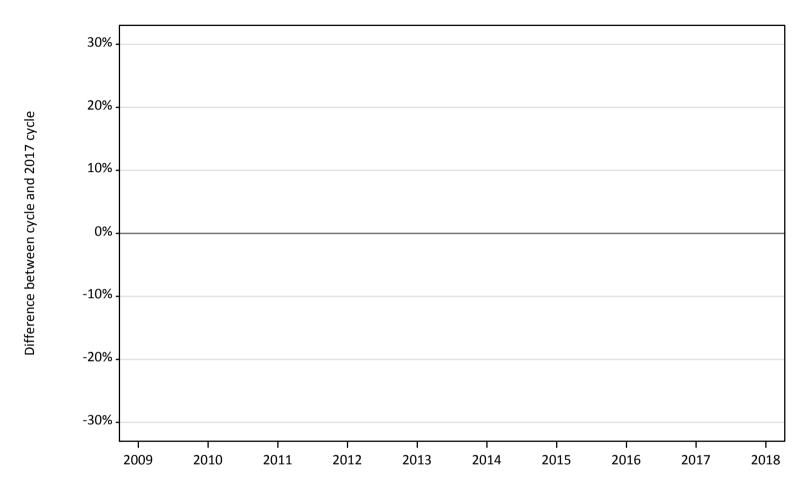
Applicants in unplaced states: difference between cycle and 2017 cycle

Applicant type	Status	2009	2010	2011	2012	2013	2014	2015	2016	2017	2018
Main scheme	Holding offer	-25%	22%	31%	19%	31%	-11%	28%	28%	0%	9%
	Free to be placed in Clearing	-40%	30%	56%	67%	86%	84%	50%	48%	0%	-10%

Note: The percentage change is not recorded in the above table for groups with fewer than 10 unplaced applicants in that cycle or in the 2017 cycle.

Direct to Clearing: difference between cycle and 2017 cycle





Note: The percentage change is not plotted in the above chart for groups with fewer than 30 placed applicants in any one cycle.

AB.16 Direct to Clearing applicants from the EU - excluding UK: 4 days after A level results day

Direct to Clearing 4 days after A level results day

Applicant type	Status	2009	2010	2011	2012	2013	2014	2015	2016	2017	2018
Direct to Clearing	Placed (Direct to Clearing)	0	0	0	0	0	0	0	0	0	0
	Other (Direct to Clearing)	0	0	0	0	0	10	0	0	10	10

AB.17 Direct to Clearing applicants from the EU - excluding UK: 4 days after A level results day

Direct to Clearing: difference between cycle and 2017 cycle

Applicant type	Status	2009	2010	2011	2012	2013	2014	2015	2016	2017	2018
Direct to Clearing	Placed (Direct to Clearing)										
	Other (Direct to Clearing)						0%			0%	60%

Note: The percentage change is not recorded in the above table for groups with fewer than 10 placed applicants in that cycle or in the 2017 cycle.