

Daily Clearing Analysis: Overview

B7 Nursing analysis at 00:05 on Thursday 24 August 2017 (7 days after A level results day)

AB.1 Placed applicants to nursing from the EU - excluding UK, 2017 cycle

Applicant type	Status	2017
Main scheme	Placed (Clearing)	10
	Placed (Adjustment)	0
	Placed (Firm)	370
	Placed (Insurance)	10
	Placed (Other)	20
	Holding offer	100
	Free to be placed in Clearing	660
Direct to Clearing	Placed (Direct to Clearing)	0
	Other (Direct to Clearing)	10
All applicants	Placed	400

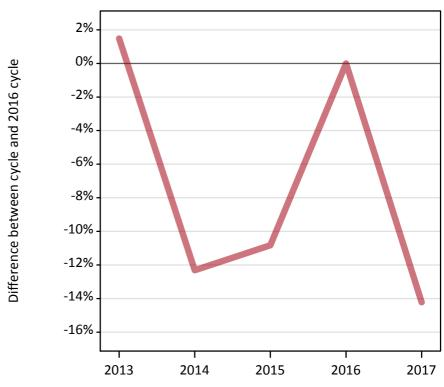
AB.2 Summary of nursing applicants who are placed, holding offers or free to be placed in Clearing (the EU - excluding UK)



AB.3 Placed applicants to nursing from the EU - excluding UK: 7 days after A level results day

Placed applicants to nursing: difference between cycle and 2016 cycle

Placed



AB.4 Placed applicants to nursing from the EU - excluding UK: 7 days after A level results day Placed applicants to nursing: applicants at 7 days after A level results day

Applicant type	Status	2013	2014	2015	2016	2017
All applicants	Placed	480	410	420	470	400

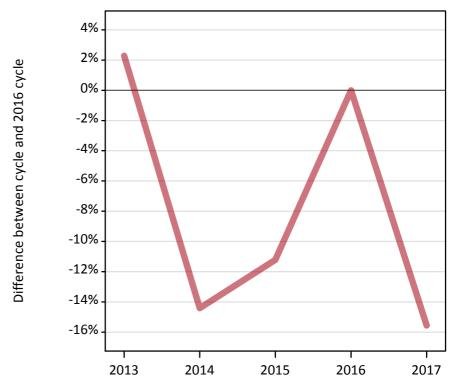
AB.5 Placed applicants to nursing from the EU - excluding UK: 7 days after A level results day

Placed applicants to nursing: difference between cycle and 2016 cycle

Applicant type	Status	2013	2014	2015	2016	2017
All applicants	Placed	1%	-12%	-11%	0%	-14%

AB.6 Placed main scheme applicants to nursing from the EU - excluding UK: 7 days after A level results day Selected placed routes: difference between cycle and 2016 cycle

Placed (Clearing)
Placed (Firm)
Placed (Insurance)



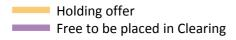
AB.7 Placed main scheme applicants to nursing from the EU - excluding UK: 7 days after A level results day All Main scheme placed routes (excluding Adjustment): applicants at 7 days after A level results day

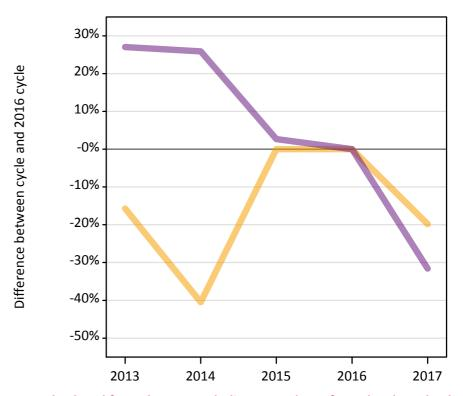
Applicant type	Status	2013	2014	2015	2016	2017
Main scheme	Placed (Clearing)	10	10	10	10	10
	Placed (Firm)	450	370	390	440	370
	Placed (Insurance)	10	10	10	10	10
	Placed (Other)	20	20	20	20	20

AB.8 Placed main scheme applicants to nursing from the EU - excluding UK: 7 days after A level results day Selected placed routes: difference between cycle and 2016 cycle

Applicant type	Status	2013	2014	2015	2016	2017
Main scheme	Placed (Clearing)	-8%	0%	-17%	0%	-33%
	Placed (Firm)	2%	-14%	-11%	0%	-16%
	Placed (Insurance)	0%	40%	0%	0%	80%

	applicants placed to nursing throustment: difference between cycle		days after A	level results o	day	
[This chart is n	ot part of this report]					
	e applicants placed to nursing throustment: applicants at 7 days after	-	•	A level results	day	
Applicant type	Status	2013	2014	2015	2016	2017
Main scheme	Placed (Adjustment)	0	0	0	0	0
	e applicants placed to nursing throus ustment: difference between cycle		7 days after <i>i</i>	A level results	day	
[This table is n	ot part of this report]					





AB.13 Main scheme applicants to nursing not currently placed from the EU - excluding UK: 7 days after A level results day Applicants in unplaced states: applicants at 7 days after A level results day

Applicant type	Status	2013	2014	2015	2016	2017
Main scheme	Holding offer	100	70	120	120	100
	Free to be placed in Clearing	1,230	1,220	1,000	970	660

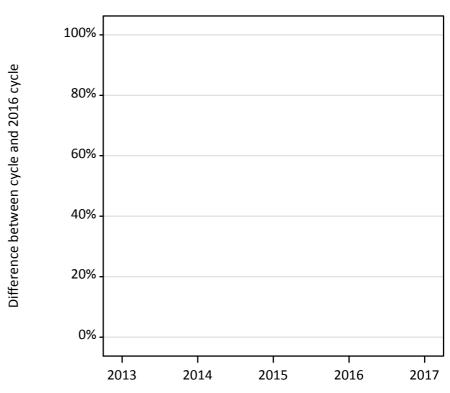
AB.14 Main scheme applicants to nursing not currently placed from the EU - excluding UK: 7 days after A level results day Applicants in unplaced states: difference between cycle and 2016 cycle

Applicant type	Status	2013	2014	2015	2016	2017
Main scheme	Holding offer	-16%	-40%	0%	0%	-20%
	Free to be placed in Clearing	27%	26%	3%	0%	-32%

AB.15 Direct to Clearing applicants from the EU - excluding UK: 7 days after A level results day

Placed (Direct to Clearing): difference between cycle and 2016 cycle

Placed (Direct to Clearing)



AB.16 Direct to Clearing applicants from the EU - excluding UK: 7 days after A level results day Direct to Clearing 7 days after A level results day

Applicant type	Status	2013	2014	2015	2016	2017
Direct to Clearing	Placed (Direct to Clearing)	0	0	0	0	0
	Other (Direct to Clearing)	10	10	10	0	10

AB.17 Direct to Clearing applicants from the EU - excluding UK: 7 days after A level results day Placed (Direct to Clearing): difference between cycle and 2016 cycle

Applicant type Status	2013	2014	2015	2016	2017
Direct to Clearing Placed (Direct to	o Clearing) -100%	100%	-100%	0%	-100%