

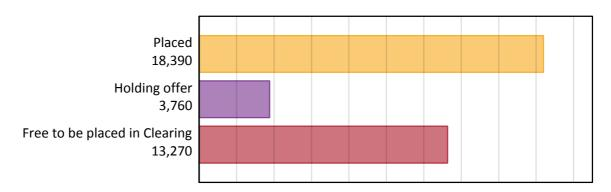
Daily Clearing Analysis: Overview

B7 Nursing analysis at 00:05 on Friday 25 August 2017 (8 days after A level results day)

AB.1 Placed applicants to nursing from England, 2017 cycle

Applicant type	Status	2017
Main scheme	Placed (Clearing)	850
	Placed (Adjustment)	10
	Placed (Firm)	16,150
	Placed (Insurance)	390
	Placed (Other)	790
	Holding offer	3,760
	Free to be placed in Clearing	13,270
Direct to Clearing	Placed (Direct to Clearing)	200
	Other (Direct to Clearing)	330
All applicants	Placed	18,390

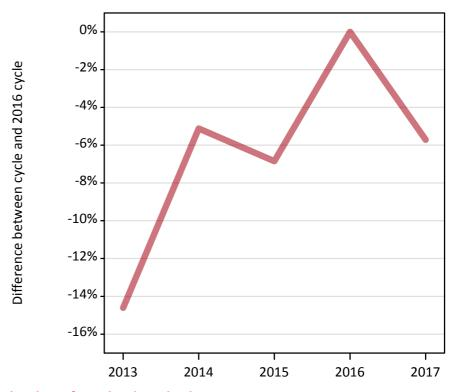
AB.2 Summary of nursing applicants who are placed, holding offers or free to be placed in Clearing (England)



AB.3 Placed applicants to nursing from England: 8 days after A level results day

Placed applicants to nursing: difference between cycle and 2016 cycle

Placed



AB.4 Placed applicants to nursing from England: 8 days after A level results day Placed applicants to nursing: applicants at 8 days after A level results day

Applicant type	Status	2013	2014	2015	2016	2017
All applicants	Placed	16,660	18,510	18,170	19,510	18,390

AB.5 Placed applicants to nursing from England: 8 days after A level results day

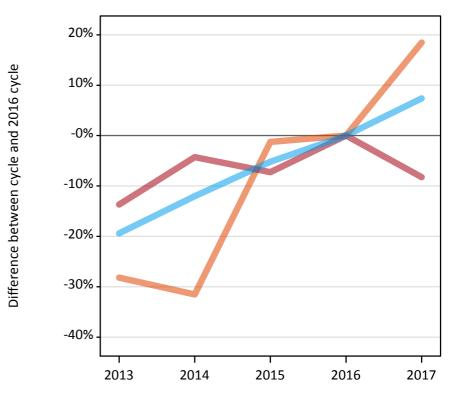
Placed applicants to nursing: difference between cycle and 2016 cycle

Applicant type Sta	atus	2013	2014	2015	2016	2017
All applicants Pla	laced	-15%	-5%	-7%	0%	-6%

AB.6 Placed main scheme applicants to nursing from England: 8 days after A level results day

Selected placed routes: difference between cycle and 2016 cycle

Placed (Clearing)
Placed (Firm)
Placed (Insurance)



AB.7 Placed main scheme applicants to nursing from England: 8 days after A level results day All Main scheme placed routes (excluding Adjustment): applicants at 8 days after A level results day

Applicant type	Status	2013	2014	2015	2016	2017
Main scheme	Placed (Clearing)	520	490	710	720	850
	Placed (Firm)	15,200	16,850	16,330	17,610	16,150
	Placed (Insurance)	300	320	350	370	390
	Placed (Other)	530	780	690	700	790

AB.8 Placed main scheme applicants to nursing from England: 8 days after A level results day Selected placed routes: difference between cycle and 2016 cycle

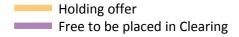
Applicant type	Status	2013	2014	2015	2016	2017
Main scheme	Placed (Clearing)	-28%	-32%	-1%	0%	18%
	Placed (Firm)	-14%	-4%	-7%	0%	-8%
	Placed (Insurance)	-19%	-12%	-5%	0%	7%

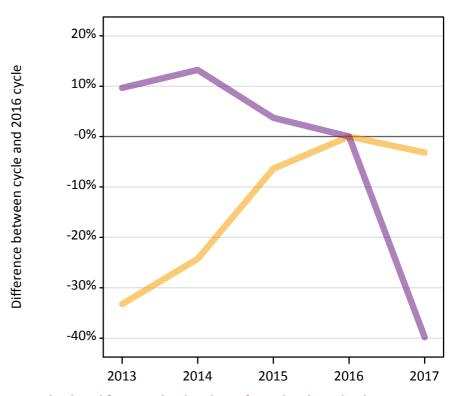
Placed through adjustment: difference between cycle and	2016 cycle	•			
[This chart is not part of this report]					
AB.10 Main scheme applicants placed to nursing through Placed through adjustment: applicants at 8 days after A le		days after A	level results	day	
Applicant type Status	2013	2014	2015	2016	2017
Main scheme Placed (Adjustment)	10	10	10	0	10
AB.11 Main scheme applicants placed to nursing through	n adjustment: 8	days after A	level results	day	
Placed through adjustment: difference between cycle and		•		•	
[This table is not part of this report]					

AB.9 Main scheme applicants placed to nursing through adjustment: 8 days after A level results day

AB.12 Main scheme applicants to nursing not currently placed from England: 8 days after A level results day

Applicants in unplaced states: difference between cycle and 2016 cycle





AB.13 Main scheme applicants to nursing not currently placed from England: 8 days after A level results dayApplicants in unplaced states: applicants at 8 days after A level results day

Applicant type	Status	2013	2014	2015	2016	2017
Main scheme	Holding offer	2,590	2,940	3,640	3,880	3,760
	Free to be placed in Clearing	24,170	24,960	22,860	22,040	13,270

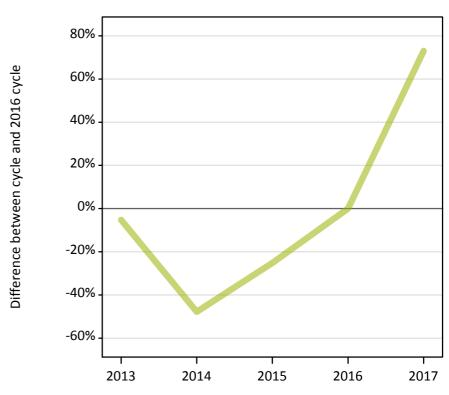
AB.14 Main scheme applicants to nursing not currently placed from England: 8 days after A level results day Applicants in unplaced states: difference between cycle and 2016 cycle

App	plicant type	Status	2013	2014	2015	2016	2017
Ma	in scheme	Holding offer	-33%	-24%	-6%	0%	-3%
		Free to be placed in Clearing	10%	13%	4%	0%	-40%

AB.15 Direct to Clearing applicants from England: 8 days after A level results day

Placed (Direct to Clearing): difference between cycle and 2016 cycle

Placed (Direct to Clearing)



AB.16 Direct to Clearing applicants from England: 8 days after A level results day Direct to Clearing 8 days after A level results day

Applicant type	Status	2013	2014	2015	2016	2017
Direct to Clearing	Placed (Direct to Clearing)	110	60	90	120	200
	Other (Direct to Clearing)	170	130	160	200	330

AB.17 Direct to Clearing applicants from England: 8 days after A level results day

Placed (Direct to Clearing): difference between cycle and 2016 cycle

Applicant type Status	2013	2014	2015	2016	2017
Direct to Clearing Placed (Direct to Clear	aring) -5%	-48%	-25%	0%	73%