

# **Daily Clearing Analysis: Overview**

B7 Nursing analysis at 00:05 on Thursday 24 August 2017 (7 days after A level results day)

## AB.1 Placed applicants to nursing from England, 2017 cycle

Applicant type	Status	2017
Main scheme	Placed (Clearing)	750
	Placed (Adjustment)	10
	Placed (Firm)	15,850
	Placed (Insurance)	380
	Placed (Other)	770
	Holding offer	4,240
	Free to be placed in Clearing	13,270
Direct to Clearing	Placed (Direct to Clearing)	170
	Other (Direct to Clearing)	310
All applicants	Placed	17,930

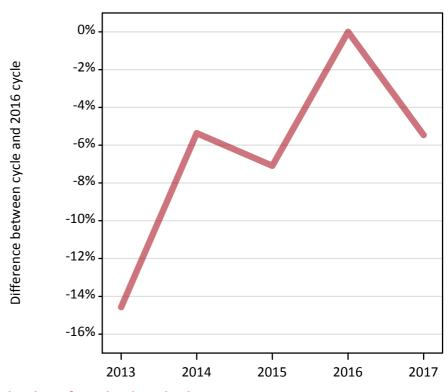
## AB.2 Summary of nursing applicants who are placed, holding offers or free to be placed in Clearing (England)



### AB.3 Placed applicants to nursing from England: 7 days after A level results day

Placed applicants to nursing: difference between cycle and 2016 cycle

Placed



**AB.4 Placed applicants to nursing from England: 7 days after A level results day** Placed applicants to nursing: applicants at 7 days after A level results day

Applicant type	Status	2013	2014	2015	2016	2017
All applicants	Placed	16,200	17,950	17,620	18,960	17,930

## AB.5 Placed applicants to nursing from England: 7 days after A level results day

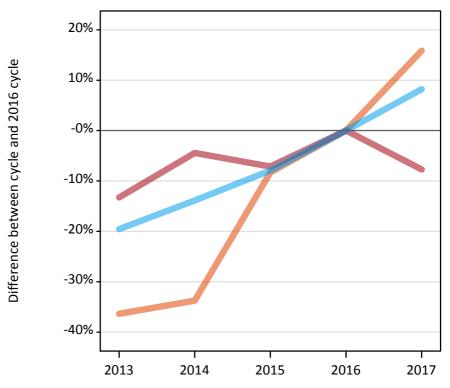
Placed applicants to nursing: difference between cycle and 2016 cycle

Applicant type	Status	2013	2014	2015	2016	2017
All applicants	Placed	-15%	-5%	-7%	0%	-5%

### AB.6 Placed main scheme applicants to nursing from England: 7 days after A level results day

Selected placed routes: difference between cycle and 2016 cycle

Placed (Clearing)
Placed (Firm)
Placed (Insurance)



AB.7 Placed main scheme applicants to nursing from England: 7 days after A level results day All Main scheme placed routes (excluding Adjustment): applicants at 7 days after A level results day

Applicant type	Status	2013	2014	2015	2016	2017
Main scheme	Placed (Clearing)	410	430	600	650	750
	Placed (Firm)	14,890	16,410	15,940	17,170	15,850
	Placed (Insurance)	280	300	330	350	380
	Placed (Other)	520	740	680	690	770

## AB.8 Placed main scheme applicants to nursing from England: 7 days after A level results day Selected placed routes: difference between cycle and 2016 cycle

Applicant type	Status	2013	2014	2015	2016	2017
Main scheme	Placed (Clearing)	-36%	-34%	-8%	0%	16%
	Placed (Firm)	-13%	-4%	-7%	0%	-8%
	Placed (Insurance)	-20%	-14%	-8%	0%	8%

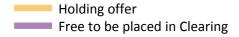
[This chart is no	ot part of this report]					
	e applicants placed to nursing throug ustment: applicants at 7 days after A l		days after A	level results	day	
Applicant type	Status	2013	2014	2015	2016	2017
Main scheme	Placed (Adjustment)	10	10	10	0	10
Placed through adju	e applicants placed to nursing throug ustment: difference between cycle an ot part of this report]		days after A	level results	day	
Lims table is in	or hair or rins rehorri					

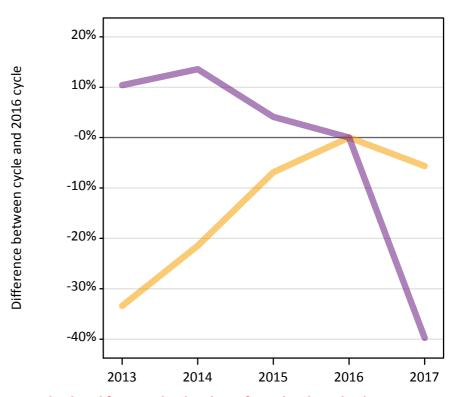
AB.9 Main scheme applicants placed to nursing through adjustment: 7 days after A level results day

Placed through adjustment: difference between cycle and 2016 cycle

## AB.12 Main scheme applicants to nursing not currently placed from England: 7 days after A level results day

Applicants in unplaced states: difference between cycle and 2016 cycle





**AB.13 Main scheme applicants to nursing not currently placed from England: 7 days after A level results day** Applicants in unplaced states: applicants at 7 days after A level results day

Applicant type	Status	2013	2014	2015	2016	2017
Main scheme	Holding offer	2,990	3,530	4,180	4,490	4,240
	Free to be placed in Clearing	24,310	25,010	22,930	22,020	13,270

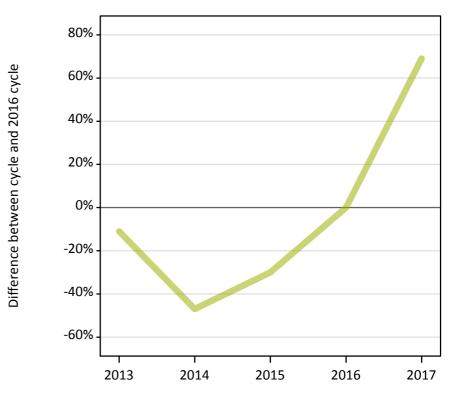
## **AB.14 Main scheme applicants to nursing not currently placed from England: 7 days after A level results day** Applicants in unplaced states: difference between cycle and 2016 cycle

Applicant type	Status	2013	2014	2015	2016	2017
Main scheme	Holding offer	-33%	-21%	-7%	0%	-6%
	Free to be placed in Clearing	10%	14%	4%	0%	-40%

### AB.15 Direct to Clearing applicants from England: 7 days after A level results day

Placed (Direct to Clearing): difference between cycle and 2016 cycle

Placed (Direct to Clearing)



**AB.16 Direct to Clearing applicants from England: 7 days after A level results day** Direct to Clearing 7 days after A level results day

Applicant type	Status	2013	2014	2015	2016	2017
Direct to Clearing	Placed (Direct to Clearing)	90	50	70	100	170
	Other (Direct to Clearing)	160	120	160	200	310

## AB.17 Direct to Clearing applicants from England: 7 days after A level results day

Placed (Direct to Clearing): difference between cycle and 2016 cycle

Applicant type Status	2013	2014	2015	2016	2017
Direct to Clearing Placed (Direct to	Clearing) -11%	-47%	-30%	0%	69%