

# **Daily Clearing Analysis: Overview**

B7 Nursing analysis at 00:05 on Tuesday 22 August 2017 (5 days after A level results day)

### AB.1 Placed applicants to nursing from England, 2017 cycle

Applicant type	Status	2017
Main scheme	Placed (Clearing)	530
	Placed (Adjustment)	10
	Placed (Firm)	15,660
	Placed (Insurance)	370
	Placed (Other)	750
	Holding offer	4,590
	Free to be placed in Clearing	13,440
Direct to Clearing	Placed (Direct to Clearing)	120
	Other (Direct to Clearing)	300
All applicants	Placed	17,430

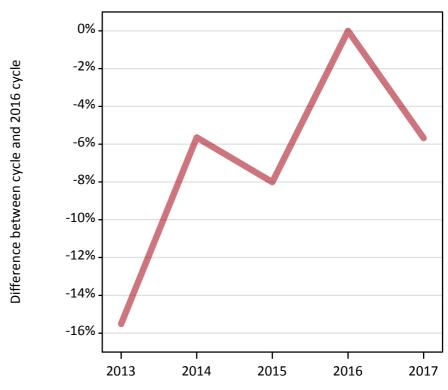
### AB.2 Summary of nursing applicants who are placed, holding offers or free to be placed in Clearing (England)



#### AB.3 Placed applicants to nursing from England: 5 days after A level results day

Placed applicants to nursing: difference between cycle and 2016 cycle

Placed



**AB.4 Placed applicants to nursing from England: 5 days after A level results day** Placed applicants to nursing: applicants at 5 days after A level results day

Applicant type	Status	2013	2014	2015	2016	2017
All applicants	Placed	15,610	17,430	17,000	18,480	17,430

### AB.5 Placed applicants to nursing from England: 5 days after A level results day

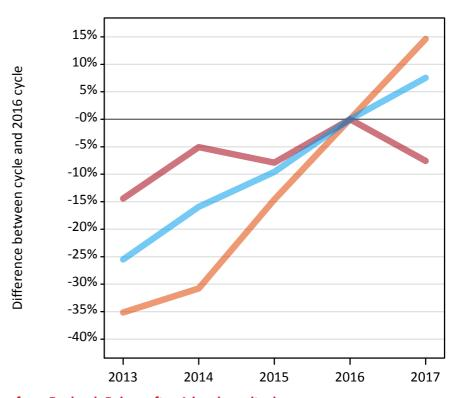
Placed applicants to nursing: difference between cycle and 2016 cycle

Applicant type S	Status	2013	2014	2015	2016	2017
All applicants P	Placed	-16%	-6%	-8%	0%	-6%

#### AB.6 Placed main scheme applicants to nursing from England: 5 days after A level results day

Selected placed routes: difference between cycle and 2016 cycle

Placed (Clearing)
Placed (Firm)
Placed (Insurance)



AB.7 Placed main scheme applicants to nursing from England: 5 days after A level results day All Main scheme placed routes (excluding Adjustment): applicants at 5 days after A level results day

Applicant type	Status	2013	2014	2015	2016	2017
Main scheme	Placed (Clearing)	300	320	390	460	530
	Placed (Firm)	14,500	16,080	15,600	16,940	15,660
	Placed (Insurance)	260	290	310	350	370
	Placed (Other)	490	710	640	660	750

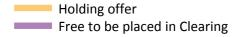
# AB.8 Placed main scheme applicants to nursing from England: 5 days after A level results day Selected placed routes: difference between cycle and 2016 cycle

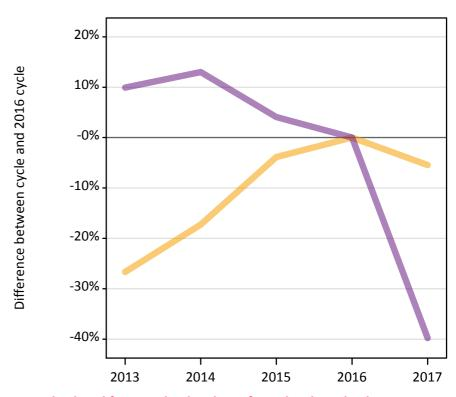
Applicant type	Status	2013	2014	2015	2016	2017
Main scheme	Placed (Clearing)	-35%	-31%	-15%	0%	15%
	Placed (Firm)	-14%	-5%	-8%	0%	-8%
	Placed (Insurance)	-26%	-16%	-10%	0%	8%

	applicants placed to nursing through the street to applicants difference between cycle and the street to applicate the street t		days after A I	evel results d	ay	
[This chart not	part of this report]					
	e applicants placed to nursing throustment: applicants at 5 days after A	•	days after A	level results	day	
Applicant type	Status	2013	2014	2015	2016	2017
Main scheme	Placed (Adjustment)	0	0	10	0	10
	e applicants placed to nursing throustment: difference between cycle a		days after A	level results	day	
[This table is no	ot part of this report]					

## AB.12 Main scheme applicants to nursing not currently placed from England: 5 days after A level results day

Applicants in unplaced states: difference between cycle and 2016 cycle





**AB.13** Main scheme applicants to nursing not currently placed from England: 5 days after A level results day Applicants in unplaced states: applicants at 5 days after A level results day

Applicant type	Status	2013	2014	2015	2016	2017
Main scheme	Holding offer	3,560	4,020	4,670	4,850	4,590
	Free to be placed in Clearing	24,530	25,210	23,230	22,310	13,440

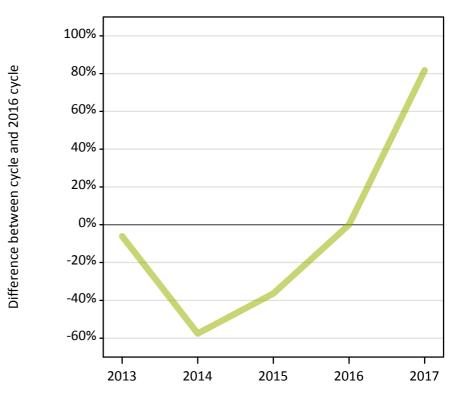
# **AB.14 Main scheme applicants to nursing not currently placed from England: 5 days after A level results day** Applicants in unplaced states: difference between cycle and 2016 cycle

Applicant type	Status	2013	2014	2015	2016	2017
Main scheme	Holding offer	-27%	-17%	-4%	0%	-5%
	Free to be placed in Clearing	10%	13%	4%	0%	-40%

#### AB.15 Direct to Clearing applicants from England: 5 days after A level results day

Placed (Direct to Clearing): difference between cycle and 2016 cycle

Placed (Direct to Clearing)



**AB.16 Direct to Clearing applicants from England: 5 days after A level results day** Direct to Clearing 5 days after A level results day

Applicant type	Status	2013	2014	2015	2016	2017
Direct to Clearing	Placed (Direct to Clearing)	60	30	40	70	120
	Other (Direct to Clearing)	160	120	140	180	300

### AB.17 Direct to Clearing applicants from England: 5 days after A level results day

Placed (Direct to Clearing): difference between cycle and 2016 cycle

Applicant type Status	201	3 2014	2015	2016	2017
Direct to Clearing Placed (Di	rect to Clearing) -69	-58%	-36%	0%	82%