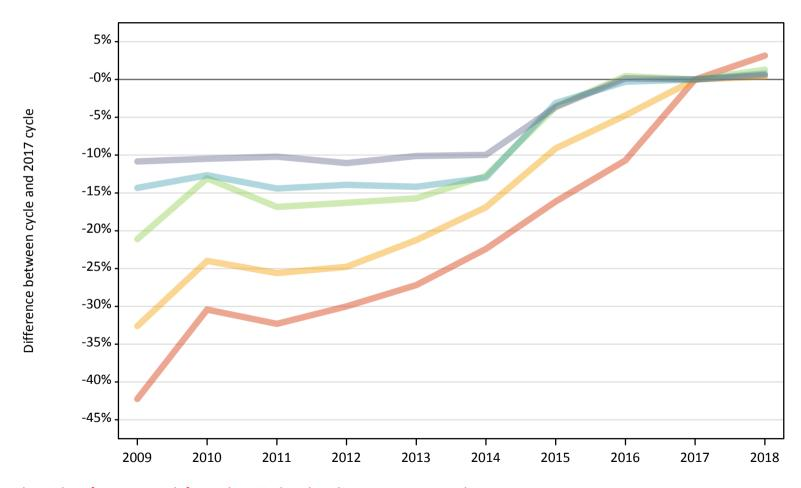
Daily Clearing Analysis: SIMD16



Analysis at 00:05 on Friday 31 August 2018 (15 days after A level results day)

J.1 Placed applicants from Scotland by SIMD16 quintile: 15 days after A level results day Placed applicants: change relative to 2017 cycle totals





Note: The percentage change is not plotted in the above chart for groups with fewer than 30 placed applicants in any one cycle.

J.2 Placed applicants from Scotland by SIMD16 quintile: 15 days after A level results day

Applicant Status	SIMD16	2009	2010	2011	2012	2013	2014	2015	2016	2017	2018
Placed	Quintile 1	2,880	3,470	3,380	3,490	3,630	3,870	4,180	4,450	4,990	5,140
	Quintile 2	3,660	4,120	4,040	4,080	4,270	4,510	4,930	5,170	5,420	5,440
	Quintile 3	4,920	5,430	5,190	5,220	5,260	5,450	6,020	6,270	6,240	6,320
	Quintile 4	6,600	6,730	6,600	6,630	6,610	6,710	7,470	7,690	7,710	7,770
	Quintile 5	8,770	8,800	8,830	8,750	8,840	8,850	9,480	9,850	9,830	9,890

J.3 Placed applicants from Scotland by SIMD16 quintile: 15 days after A level results day

Placed applicants: change relative to 2017 cycle totals

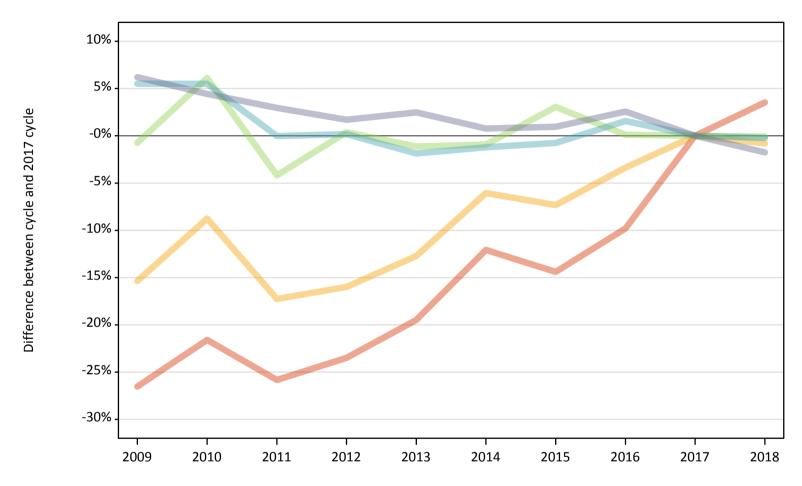
Applicant Status	SIMD16	2009	2010	2011	2012	2013	2014	2015	2016	2017	2018
Placed	Quintile 1	-42%	-30%	-32%	-30%	-27%	-22%	-16%	-11%	0%	3%
	Quintile 2	-33%	-24%	-26%	-25%	-21%	-17%	-9%	-5%	0%	0%
	Quintile 3	-21%	-13%	-17%	-16%	-16%	-13%	-4%	0%	0%	1%
	Quintile 4	-14%	-13%	-14%	-14%	-14%	-13%	-3%	-0%	0%	1%
	Quintile 5	-11%	-10%	-10%	-11%	-10%	-10%	-4%	0%	0%	1%

Note: The percentage change is not recorded in the above table for groups with fewer than 10 placed applicants in that cycle or in the 2017 cycle.

J.4 Placed 18 year old applicants from Scotland by SIMD16 quintile: 15 days after A level results day

Placed 18 year old applicants: change relative to 2017 cycle totals





Note: The percentage change is not plotted in the above chart for groups with fewer than 30 placed applicants in any one cycle.

J.5 Placed 18 year old applicants from Scotland by SIMD16 quintile: 15 days after A level results day

Applicant Status	SIMD16	2009	2010	2011	2012	2013	2014	2015	2016	2017	2018
Placed	Quintile 1	1,040	1,110	1,050	1,080	1,140	1,250	1,210	1,280	1,420	1,470
	Quintile 2	1,660	1,790	1,630	1,650	1,720	1,850	1,820	1,900	1,970	1,950
	Quintile 3	2,560	2,740	2,470	2,590	2,550	2,560	2,660	2,580	2,580	2,580
	Quintile 4	3,770	3,770	3,570	3,580	3,500	3,530	3,540	3,630	3,570	3,560
	Quintile 5	5,420	5,330	5,260	5,190	5,230	5,140	5,150	5,240	5,110	5,020


J.6 Placed 18 year old applicants from Scotland by SIMD16 quintile: 15 days after A level results day

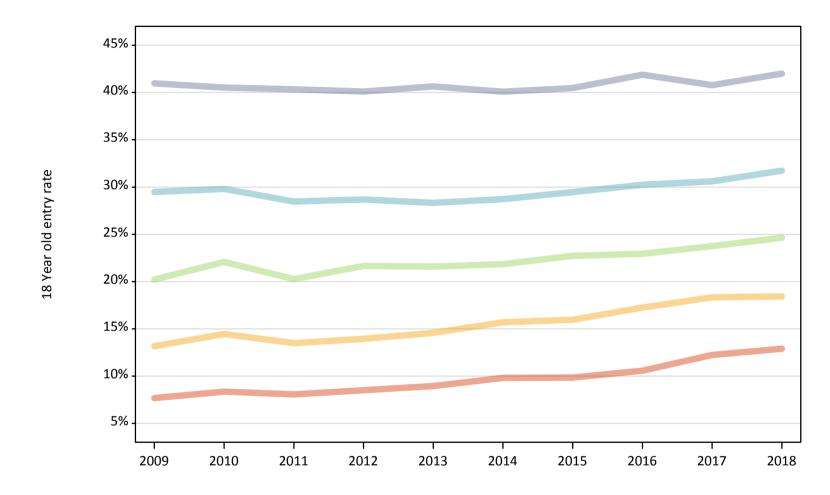
Placed 18 year old applicants: change relative to 2017 cycle totals

A	Applicant Status	SIMD16	2009	2010	2011	2012	2013	2014	2015	2016	2017	2018
F	Placed	Quintile 1	-27%	-22%	-26%	-24%	-19%	-12%	-14%	-10%	0%	4%
		Quintile 2	-15%	-9%	-17%	-16%	-13%	-6%	-7%	-3%	0%	-1%
		Quintile 3	-1%	6%	-4%	0%	-1%	-1%	3%	0%	0%	-0%
		Quintile 4	6%	5%	-0%	0%	-2%	-1%	-1%	2%	0%	-0%
		Quintile 5	6%	4%	3%	2%	2%	1%	1%	3%	0%	-2%

Note: The percentage change is not recorded in the above table for groups with fewer than 10 placed applicants in that cycle or in the 2017 cycle.

Placed 18 year old applicants: entry rate





J.8 Placed 18 year old applicants from Scotland by SIMD16 quintile: 15 days after A level results day

Placed 18 year old applicants: entry rate

Applicant Status	SIMD16	2009	2010	2011	2012	2013	2014	2015	2016	2017	2018
Placed	Quintile 1	7.7%	8.4%	8.1%	8.5%	8.9%	9.8%	9.8%	10.6%	12.2%	12.9%
	Quintile 2	13.2%	14.5%	13.5%	13.9%	14.6%	15.7%	16.0%	17.2%	18.3%	18.4%
	Quintile 3	20.2%	22.1%	20.3%	21.7%	21.6%	21.8%	22.7%	22.9%	23.8%	24.6%
	Quintile 4	29.5%	29.8%	28.5%	28.7%	28.3%	28.7%	29.5%	30.3%	30.6%	31.7%
	Quintile 5	41.0%	40.5%	40.3%	40.1%	40.7%	40.1%	40.5%	41.9%	40.8%	42.0%

J.9 Placed 18 year old applicants from Scotland by SIMD16 quintile: 15 days after A level results day

Placed 18 year old applicants: entry rate (indexed to 100 = Quintile 1)

Applicant Status	SIMD16	2009	2010	2011	2012	2013	2014	2015	2016	2017	2018
Placed	Quintile 1	100	100	100	100	100	100	100	100	100	100
	Quintile 2	171	173	167	164	163	160	162	163	150	143
	Quintile 3	263	264	251	254	241	223	231	217	194	191
	Quintile 4	384	357	353	337	317	293	299	286	250	246
	Quintile 5	533	485	500	471	455	409	411	396	334	326