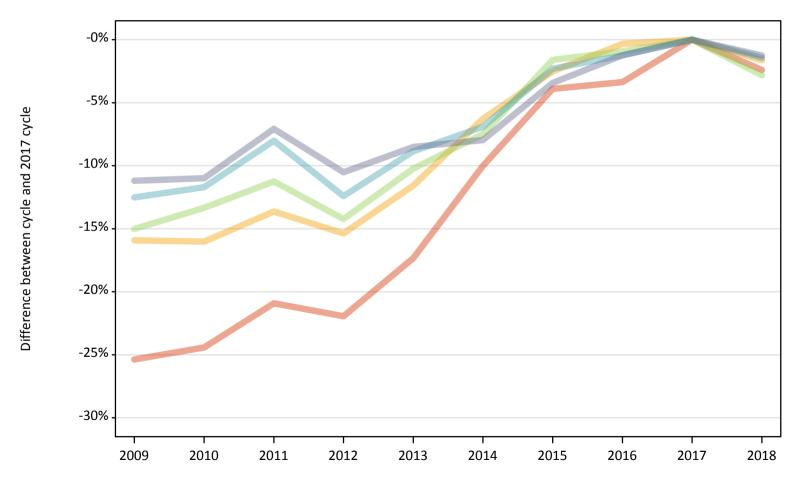
Daily Clearing Analysis: POLAR4



Analysis at 00:05 on Thursday 30 August 2018 (14 days after A level results day)

P.1 Placed 18 year old applicants from England by POLAR4 quintile: 14 days after A level results day Placed 18 year old applicants: change relative to 2017 cycle totals





P.2 Placed 18 year old applicants from England by POLAR4 quintile: 14 days after A level results day

Applicant Status	POLAR4	2009	2010	2011	2012	2013	2014	2015	2016	2017	2018
Placed	Quintile 1	16,780	17,000	17,790	17,550	18,590	20,240	21,610	21,730	22,490	21,950
	Quintile 2	26,100	26,060	26,800	26,270	27,450	29,090	30,250	30,930	31,040	30,530
	Quintile 3	32,610	33,260	34,060	32,920	34,450	35,500	37,760	38,020	38,380	37,290
	Quintile 4	41,090	41,470	43,200	41,130	42,800	43,720	45,890	46,380	46,960	46,290
	Quintile 5	59,280	59,410	62,020	59,720	61,070	61,430	64,460	65,920	66,740	65,910

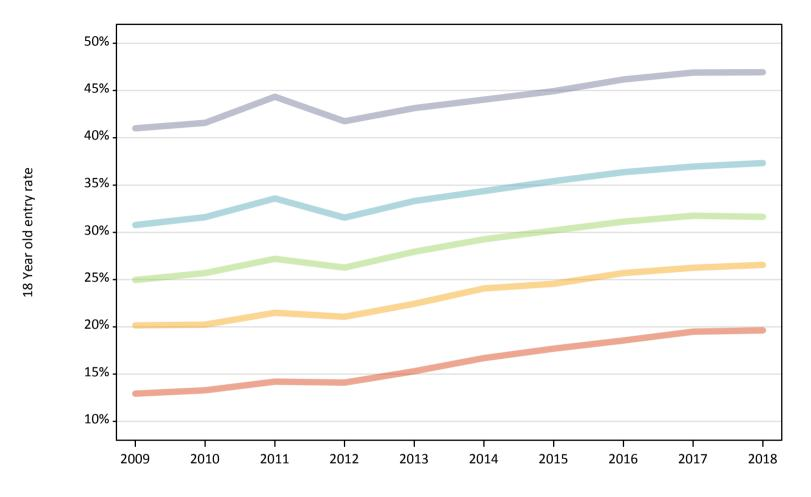
P.3 Placed 18 year old applicants from England by POLAR4 quintile: 14 days after A level results day

Placed 18 year old applicants: change relative to 2017 cycle totals

Applicant Status	POLAR4	2009	2010	2011	2012	2013	2014	2015	2016	2017	2018
Placed	Quintile 1	-25%	-24%	-21%	-22%	-17%	-10%	-4%	-3%	0%	-2%
	Quintile 2	-16%	-16%	-14%	-15%	-12%	-6%	-3%	-0%	0%	-2%
	Quintile 3	-15%	-13%	-11%	-14%	-10%	-7%	-2%	-1%	0%	-3%
	Quintile 4	-13%	-12%	-8%	-12%	-9%	-7%	-2%	-1%	0%	-1%
	Quintile 5	-11%	-11%	-7%	-11%	-9%	-8%	-3%	-1%	0%	-1%

P.4 Placed 18 year old applicants from England by POLAR4 quintile: 14 days after A level results day Placed 18 year old applicants: entry rate





P.5 Placed 18 year old applicants from England by POLAR4 quintile: 14 days after A level results day

Placed 18 year old applicants: entry rate

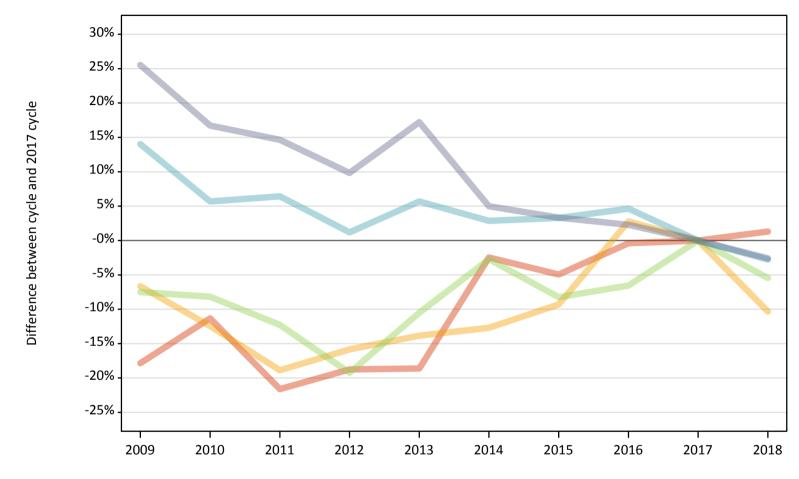
Applicant Status	POLAR4	2009	2010	2011	2012	2013	2014	2015	2016	2017	2018
Placed	Quintile 1	12.9%	13.3%	14.2%	14.1%	15.3%	16.7%	17.7%	18.6%	19.5%	19.6%
	Quintile 2	20.1%	20.2%	21.5%	21.1%	22.4%	24.1%	24.5%	25.7%	26.3%	26.6%
	Quintile 3	25.0%	25.7%	27.2%	26.3%	27.9%	29.3%	30.2%	31.1%	31.8%	31.6%
	Quintile 4	30.8%	31.6%	33.6%	31.6%	33.3%	34.4%	35.4%	36.4%	37.0%	37.3%
	Quintile 5	41.0%	41.6%	44.3%	41.8%	43.1%	44.0%	44.9%	46.2%	46.9%	46.9%

P.6 Placed 18 year old applicants from England by POLAR4 quintile: 14 days after A level results day

Applicant Status	POLAR4	2009	2010	2011	2012	2013	2014	2015	2016	2017	2018
Placed	Quintile 1	100	100	100	100	100	100	100	100	100	100
	Quintile 2	156	152	151	149	147	144	139	138	135	135
	Quintile 3	193	193	191	186	182	175	171	168	163	161
	Quintile 4	238	238	236	224	218	206	200	196	190	190
	Quintile 5	317	313	312	296	282	264	254	249	241	239

P.7 Placed 18 year old applicants from Northern Ireland by POLAR4 quintile: 14 days after A level results day Placed 18 year old applicants: change relative to 2017 cycle totals





P.8 Placed 18 year old applicants from Northern Ireland by POLAR4 quintile: 14 days after A level results day

Applicant Status	POLAR4	2009	2010	2011	2012	2013	2014	2015	2016	2017	2018
Placed	Quintile 1	630	680	600	620	630	750	730	770	770	780
	Quintile 2	740	700	650	670	690	690	720	820	800	710
	Quintile 3	1,360	1,350	1,290	1,180	1,310	1,430	1,350	1,370	1,470	1,390
	Quintile 4	2,390	2,220	2,230	2,120	2,220	2,160	2,170	2,190	2,100	2,040
	Quintile 5	4,180	3,890	3,820	3,660	3,900	3,490	3,440	3,400	3,330	3,240

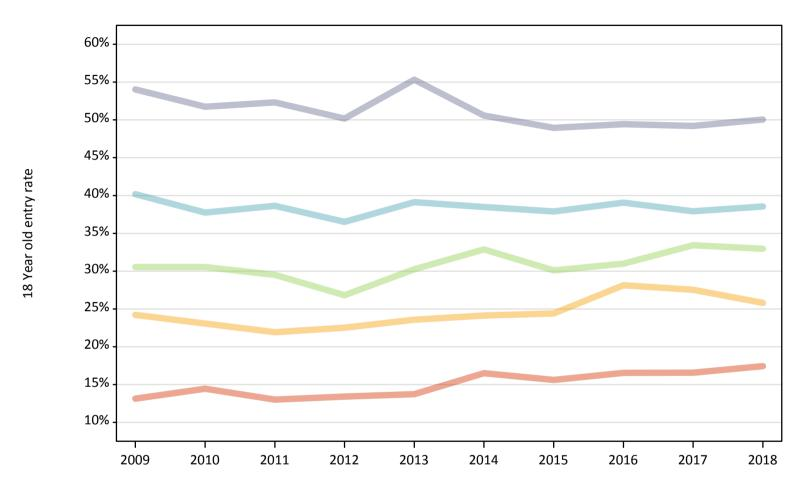
P.9 Placed 18 year old applicants from Northern Ireland by POLAR4 quintile: 14 days after A level results day

Placed 18 year old applicants: change relative to 2017 cycle totals

Applicant Status	POLAR4	2009	2010	2011	2012	2013	2014	2015	2016	2017	2018
Placed	Quintile 1	-18%	-11%	-22%	-19%	-19%	-2%	-5%	-0%	0%	1%
	Quintile 2	-7%	-12%	-19%	-16%	-14%	-13%	-9%	3%	0%	-10%
	Quintile 3	-8%	-8%	-12%	-19%	-11%	-3%	-8%	-7%	0%	-5%
	Quintile 4	14%	6%	6%	1%	6%	3%	3%	5%	0%	-3%
	Quintile 5	26%	17%	15%	10%	17%	5%	3%	2%	0%	-3%

P.10 Placed 18 year old applicants from Northern Ireland by POLAR4 quintile: 14 days after A level results day Placed 18 year old applicants: entry rate

Quintile 1 Quintile 2 Quintile 3 Quintile 4 Quintile 5



P.11 Placed 18 year old applicants from Northern Ireland by POLAR4 quintile: 14 days after A level results day

Placed 18 year old applicants: entry rate

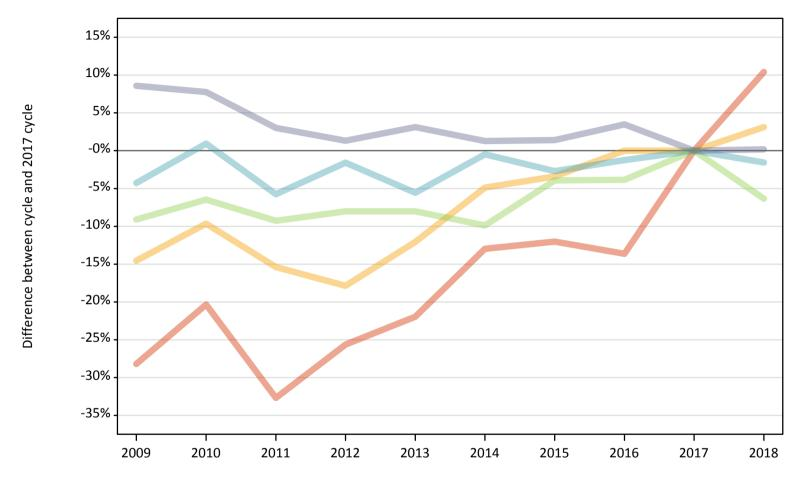
Applicant Status	POLAR4	2009	2010	2011	2012	2013	2014	2015	2016	2017	2018
Placed	Quintile 1	13.1%	14.5%	13.0%	13.4%	13.7%	16.5%	15.6%	16.5%	16.6%	17.4%
	Quintile 2	24.2%	23.1%	21.9%	22.5%	23.6%	24.1%	24.4%	28.1%	27.5%	25.8%
	Quintile 3	30.5%	30.5%	29.5%	26.8%	30.2%	32.9%	30.1%	31.0%	33.4%	33.0%
	Quintile 4	40.2%	37.8%	38.6%	36.5%	39.1%	38.5%	37.9%	39.0%	37.9%	38.6%
	Quintile 5	54.0%	51.7%	52.3%	50.2%	55.3%	50.6%	49.0%	49.4%	49.2%	50.1%

P.12 Placed 18 year old applicants from Northern Ireland by POLAR4 quintile: 14 days after A level results day

Applicant Status	POLAR4	2009	2010	2011	2012	2013	2014	2015	2016	2017	2018
Placed	Quintile 1	100	100	100	100	100	100	100	100	100	100
	Quintile 2	184	160	169	168	172	146	156	170	166	148
	Quintile 3	233	211	227	200	220	199	193	187	202	189
	Quintile 4	306	261	297	272	285	233	243	236	229	221
	Quintile 5	412	358	402	374	403	307	313	299	297	287

P.13 Placed 18 year old applicants from Scotland by POLAR4 quintile: 14 days after A level results day Placed 18 year old applicants: change relative to 2017 cycle totals

Quintile 1 Quintile 2 Quintile 3 Quintile 4 Quintile 5



P.14 Placed 18 year old applicants from Scotland by POLAR4 quintile: 14 days after A level results day

Applicant Status	POLAR4	2009	2010	2011	2012	2013	2014	2015	2016	2017	2018
Placed	Quintile 1	450	500	420	460	490	540	550	540	620	690
	Quintile 2	1,210	1,270	1,190	1,160	1,240	1,340	1,360	1,410	1,410	1,450
	Quintile 3	2,180	2,240	2,170	2,200	2,200	2,160	2,300	2,300	2,400	2,240
	Quintile 4	3,260	3,440	3,210	3,350	3,210	3,390	3,310	3,360	3,400	3,350
	Quintile 5	7,350	7,290	6,970	6,860	6,980	6,850	6,860	7,000	6,770	6,780

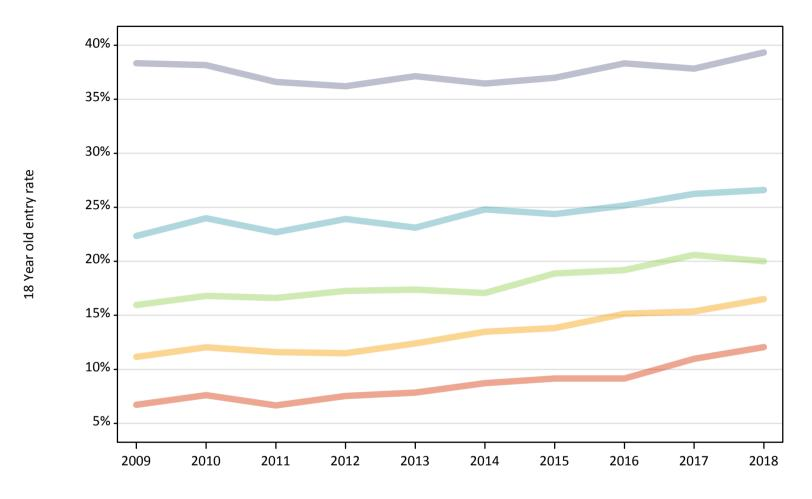
P.15 Placed 18 year old applicants from Scotland by POLAR4 quintile: 14 days after A level results day

Placed 18 year old applicants: change relative to 2017 cycle totals

Applicant Status	POLAR4	2009	2010	2011	2012	2013	2014	2015	2016	2017	2018
Placed	Quintile 1	-28%	-20%	-33%	-26%	-22%	-13%	-12%	-14%	0%	10%
	Quintile 2	-15%	-10%	-15%	-18%	-12%	-5%	-3%	0%	0%	3%
	Quintile 3	-9%	-6%	-9%	-8%	-8%	-10%	-4%	-4%	0%	-6%
	Quintile 4	-4%	1%	-6%	-2%	-6%	-0%	-3%	-1%	0%	-2%
	Quintile 5	9%	8%	3%	1%	3%	1%	1%	3%	0%	0%

P.16 Placed 18 year old applicants from Scotland by POLAR4 quintile: 14 days after A level results day Placed 18 year old applicants: entry rate





P.17 Placed 18 year old applicants from Scotland by POLAR4 quintile: 14 days after A level results day

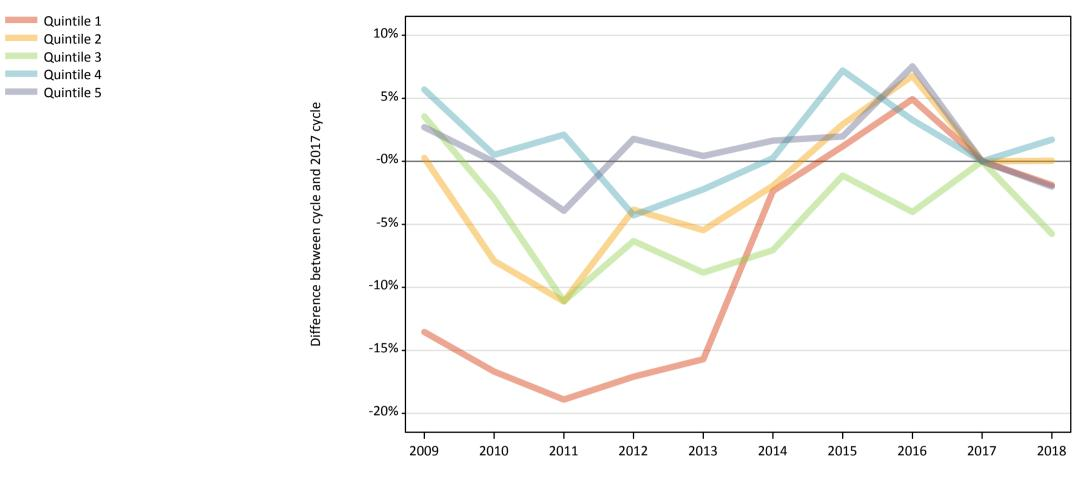
Placed 18 year old applicants: entry rate

Applicant Status	POLAR4	2009	2010	2011	2012	2013	2014	2015	2016	2017	2018
Placed	Quintile 1	6.7%	7.6%	6.7%	7.5%	7.9%	8.7%	9.1%	9.1%	11.0%	12.1%
	Quintile 2	11.2%	12.0%	11.6%	11.5%	12.4%	13.5%	13.8%	15.1%	15.4%	16.5%
	Quintile 3	15.9%	16.8%	16.6%	17.3%	17.4%	17.1%	18.9%	19.2%	20.6%	20.0%
	Quintile 4	22.4%	24.0%	22.7%	23.9%	23.1%	24.8%	24.4%	25.2%	26.2%	26.6%
	Quintile 5	38.3%	38.2%	36.6%	36.2%	37.1%	36.5%	37.0%	38.3%	37.8%	39.3%

P.18 Placed 18 year old applicants from Scotland by POLAR4 quintile: 14 days after A level results day

Applicant Status	POLAR4	2009	2010	2011	2012	2013	2014	2015	2016	2017	2018
Placed	Quintile 1	100	100	100	100	100	100	100	100	100	100
	Quintile 2	166	158	174	153	158	155	151	165	140	137
	Quintile 3	238	221	249	229	221	196	206	210	188	166
	Quintile 4	333	315	341	318	294	285	266	275	239	220
	Quintile 5	571	502	549	481	473	418	404	419	345	326

P.19 Placed 18 year old applicants from Wales by POLAR4 quintile: 14 days after A level results day Placed 18 year old applicants: change relative to 2017 cycle totals



P.20 Placed 18 year old applicants from Wales by POLAR4 quintile: 14 days after A level results day

Applicant Status	POLAR4	2009	2010	2011	2012	2013	2014	2015	2016	2017	2018
Placed	Quintile 1	1,240	1,200	1,170	1,190	1,210	1,410	1,460	1,510	1,440	1,410
	Quintile 2	2,220	2,040	1,970	2,130	2,090	2,170	2,280	2,360	2,210	2,210
	Quintile 3	2,560	2,400	2,190	2,310	2,250	2,290	2,440	2,370	2,470	2,330
	Quintile 4	2,100	2,000	2,030	1,900	1,940	1,990	2,130	2,050	1,990	2,020
	Quintile 5	2,200	2,140	2,050	2,180	2,150	2,170	2,180	2,300	2,140	2,090

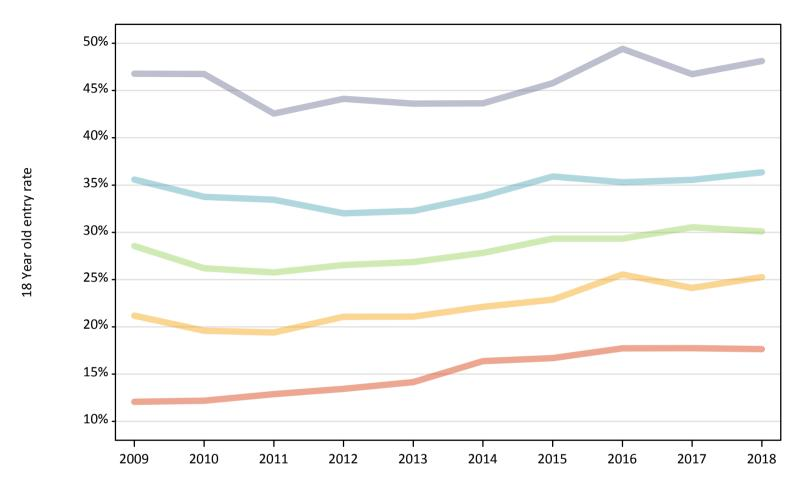
P.21 Placed 18 year old applicants from Wales by POLAR4 quintile: 14 days after A level results day

Placed 18 year old applicants: change relative to 2017 cycle totals

Applicant Status	POLAR4	2009	2010	2011	2012	2013	2014	2015	2016	2017	2018
Placed	Quintile 1	-14%	-17%	-19%	-17%	-16%	-2%	1%	5%	0%	-2%
	Quintile 2	0%	-8%	-11%	-4%	-5%	-2%	3%	7%	0%	0%
	Quintile 3	4%	-3%	-11%	-6%	-9%	-7%	-1%	-4%	0%	-6%
	Quintile 4	6%	1%	2%	-4%	-2%	0%	7%	3%	0%	2%
	Quintile 5	3%	-0%	-4%	2%	0%	2%	2%	8%	0%	-2%

P.22 Placed 18 year old applicants from Wales by POLAR4 quintile: 14 days after A level results day Placed 18 year old applicants: entry rate





P.23 Placed 18 year old applicants from Wales by POLAR4 quintile: 14 days after A level results day

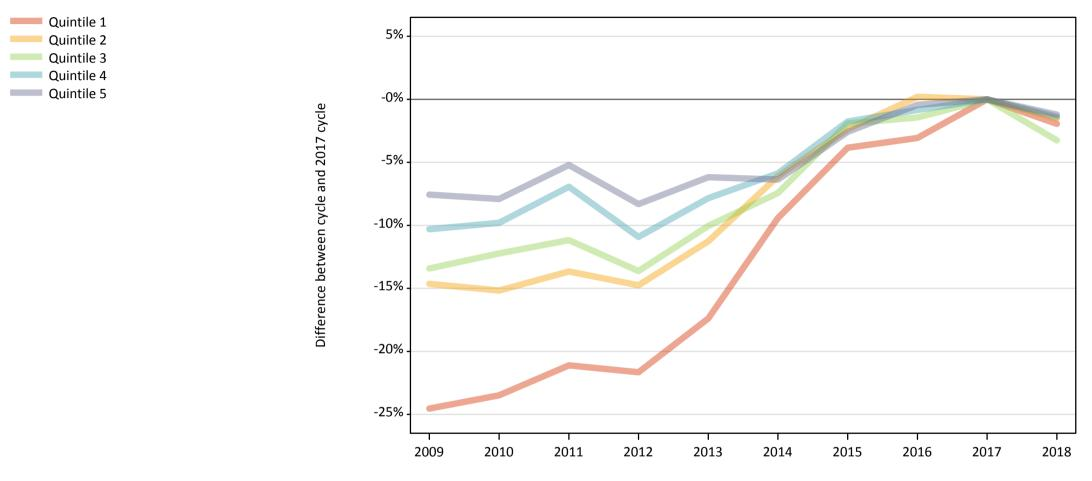
Placed 18 year old applicants: entry rate

Applicant Status	POLAR4	2009	2010	2011	2012	2013	2014	2015	2016	2017	2018
Placed	Quintile 1	12.1%	12.2%	12.9%	13.4%	14.2%	16.4%	16.7%	17.7%	17.7%	17.6%
	Quintile 2	21.2%	19.6%	19.4%	21.1%	21.1%	22.1%	22.9%	25.5%	24.1%	25.3%
	Quintile 3	28.6%	26.2%	25.8%	26.5%	26.9%	27.8%	29.3%	29.3%	30.5%	30.1%
	Quintile 4	35.6%	33.7%	33.4%	32.0%	32.3%	33.8%	35.9%	35.3%	35.6%	36.4%
	Quintile 5	46.8%	46.8%	42.6%	44.1%	43.6%	43.6%	45.8%	49.4%	46.7%	48.1%

P.24 Placed 18 year old applicants from Wales by POLAR4 quintile: 14 days after A level results day

Applicant Status	POLAR4	2009	2010	2011	2012	2013	2014	2015	2016	2017	2018
Placed	Quintile 1	100	100	100	100	100	100	100	100	100	100
	Quintile 2	176	161	150	157	149	135	137	144	136	143
	Quintile 3	237	215	200	198	190	170	176	165	172	170
	Quintile 4	295	277	260	238	228	207	215	199	200	206
	Quintile 5	388	383	330	328	308	266	274	279	263	273

P.25 Placed 18 year old applicants from the UK by POLAR4 quintile: 14 days after A level results day Placed 18 year old applicants: change relative to 2017 cycle totals



P.26 Placed 18 year old applicants from the UK by POLAR4 quintile: 14 days after A level results day

Applicant Status	POLAR4	2009	2010	2011	2012	2013	2014	2015	2016	2017	2018
Placed	Quintile 1	19,100	19,370	19,970	19,830	20,920	22,930	24,350	24,540	25,320	24,830
	Quintile 2	30,260	30,070	30,610	30,220	31,460	33,290	34,620	35,520	35,450	34,910
	Quintile 3	38,700	39,240	39,720	38,620	40,220	41,380	43,850	44,070	44,710	43,250
	Quintile 4	48,830	49,110	50,670	48,500	50,180	51,250	53,490	53,990	54,450	53,690
	Quintile 5	73,000	72,720	74,860	72,410	74,090	73,950	76,940	78,630	78,970	78,020

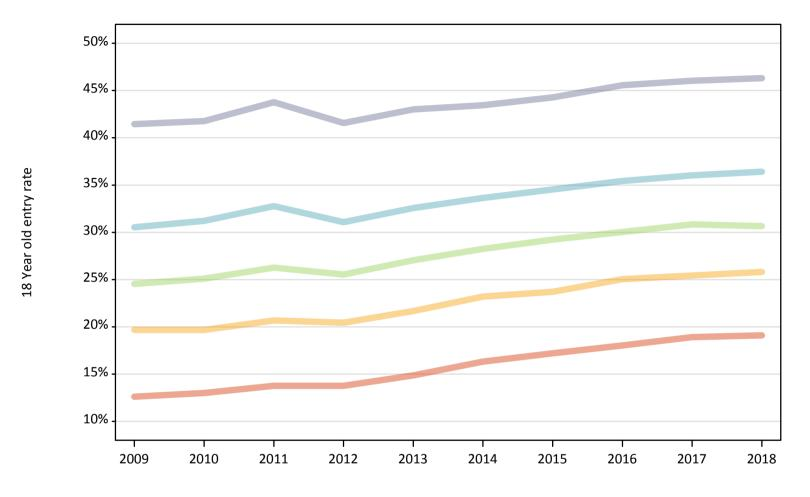
P.27 Placed 18 year old applicants from the UK by POLAR4 quintile: 14 days after A level results day

Placed 18 year old applicants: change relative to 2017 cycle totals

Applicant Status	POLAR4	2009	2010	2011	2012	2013	2014	2015	2016	2017	2018
Placed	Quintile 1	-25%	-23%	-21%	-22%	-17%	-9%	-4%	-3%	0%	-2%
	Quintile 2	-15%	-15%	-14%	-15%	-11%	-6%	-2%	0%	0%	-2%
	Quintile 3	-13%	-12%	-11%	-14%	-10%	-7%	-2%	-1%	0%	-3%
	Quintile 4	-10%	-10%	-7%	-11%	-8%	-6%	-2%	-1%	0%	-1%
	Quintile 5	-8%	-8%	-5%	-8%	-6%	-6%	-3%	-0%	0%	-1%

P.28 Placed 18 year old applicants from the UK by POLAR4 quintile: 14 days after A level results day Placed 18 year old applicants: entry rate





P.29 Placed 18 year old applicants from the UK by POLAR4 quintile: 14 days after A level results day

Placed 18 year old applicants: entry rate

Applicant Status	POLAR4	2009	2010	2011	2012	2013	2014	2015	2016	2017	2018
Placed	Quintile 1	12.6%	13.0%	13.8%	13.8%	14.9%	16.3%	17.2%	18.0%	18.9%	19.1%
	Quintile 2	19.7%	19.7%	20.7%	20.4%	21.7%	23.2%	23.7%	25.0%	25.4%	25.8%
	Quintile 3	24.5%	25.1%	26.3%	25.5%	27.0%	28.2%	29.2%	30.0%	30.8%	30.7%
	Quintile 4	30.5%	31.2%	32.8%	31.1%	32.6%	33.6%	34.6%	35.4%	36.0%	36.4%
	Quintile 5	41.4%	41.8%	43.8%	41.6%	43.0%	43.4%	44.3%	45.6%	46.0%	46.3%

P.30 Placed 18 year old applicants from the UK by POLAR4 quintile: 14 days after A level results day

Applicant Status	POLAR4	2009	2010	2011	2012	2013	2014	2015	2016	2017	2018
Placed	Quintile 1	100	100	100	100	100	100	100	100	100	100
	Quintile 2	156	151	150	149	146	142	138	139	134	135
	Quintile 3	195	193	191	186	182	173	170	167	163	161
	Quintile 4	242	240	238	226	219	206	201	197	190	191
	Quintile 5	329	321	318	302	289	266	258	253	243	243