



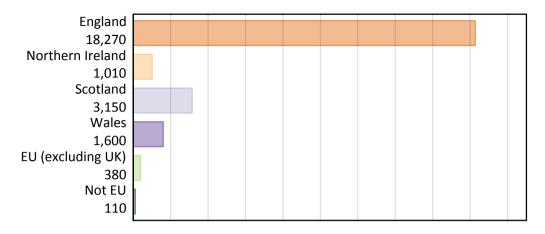
B7 Nursing analysis at 00:05 on Tuesday 28 August 2018 (12 days after A level results day)

BB.1 Placed applicants to nursing by country of provider and domicile, 2018 cycle

	Country of provider									
Domicile of applicant	England	Northern Ireland	Scotland	Wales	UK					
England	17,940				18,270					
Northern Ireland	170				1,010					
Scotland	20				3,150					
Wales	300				1,600					
EU (excluding UK)	150				380					
Not EU	90				110					
All	18,670				24,510					

Note that figures for providers in Northern Ireland, Scotland, and Wales are not reported here.

BB.2 Placed applicants to nursing by domicile group



BB.3 Placed applicants to nursing by country of provider

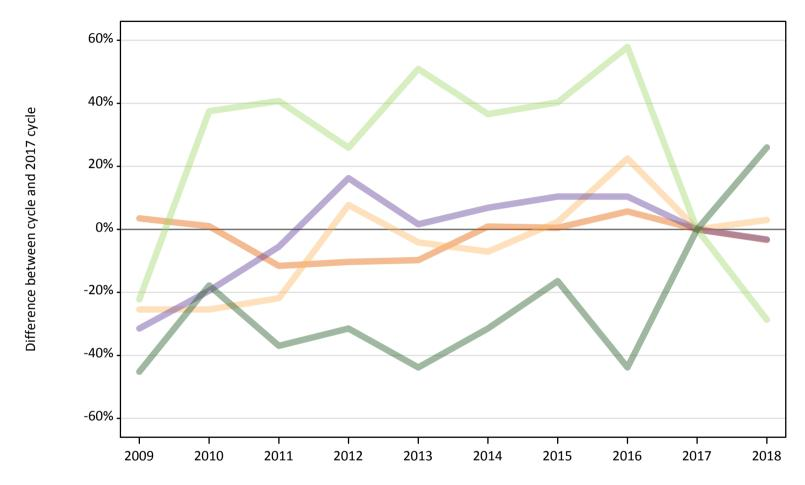


Note that figures for providers in Northern Ireland, Scotland, and Wales are not reported here.

BB.4 Placed applicants to nursing at 12 days after A level results day: providers in England

Selected applicant domiciles: difference between cycle and 2017 cycle (at 12 days after A level results day)





Note: The percentage change is not plotted in the above chart for groups with fewer than 30 placed applicants in any one cycle.

BB.5 Placed applicants to nursing at 12 days after A level results day: providers in England

Placed applicants to nursing by domicile (at 12 days after A level results day)

Domicile of applicant	2009	2010	2011	2012	2013	2014	2015	2016	2017	2018
England	19,210	18,750	16,410	16,650	16,750	18,730	18,660	19,620	18,560	17,940
Northern Ireland	130	130	130	180	160	160	170	210	170	170
Scotland	40	30	30	40	20	40	30	30	20	20
Wales	210	250	290	360	310	330	340	340	310	300
EU (excluding UK)	170	300	300	270	330	300	300	340	220	150
Not EU	40	60	50	50	40	50	60	40	70	90

BB.6 Placed applicants to nursing at 12 days after A level results day: providers in England

Selected applicant domiciles: difference between cycle and 2017 cycle (at 12 days after A level results day)

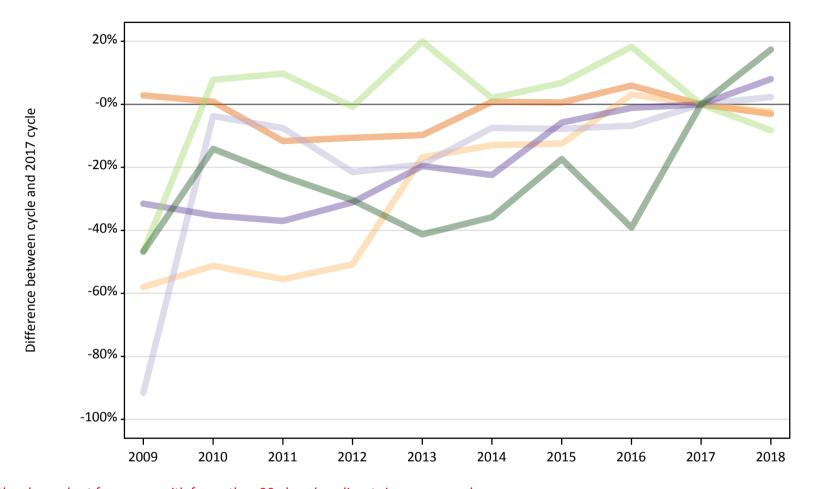
Domicile of applicant	2009	2010	2011	2012	2013	2014	2015	2016	2017	2018
England	3%	1%	-12%	-10%	-10%	1%	0%	6%	0%	-3%
Northern Ireland	-25%	-25%	-22%	8%	-4%	-7%	2%	22%	0%	3%
Scotland	90%	57%	43%	90%	5%	81%	52%	48%	0%	-24%
Wales	-31%	-19%	-6%	16%	2%	7%	10%	10%	0%	-3%
EU (excluding UK)	-22%	38%	41%	26%	51%	37%	40%	58%	0%	-29%
Not EU	-45%	-18%	-37%	-32%	-44%	-32%	-16%	-44%	0%	26%

Note: The percentage change is not recorded in the above table for groups with fewer than 10 placed applicants in that cycle or in the 2017 cycle.

BB.7 Placed applicants to nursing at 12 days after A level results day: providers in the UK

Selected applicant domiciles: difference between cycle and 2017 cycle (at 12 days after A level results day)





Note: The percentage change is not plotted in the above chart for groups with fewer than 30 placed applicants in any one cycle.

BB.8 Placed applicants to nursing at 12 days after A level results day: providers in the UK

Placed applicants to nursing by domicile (at 12 days after A level results day)

Domicile of applicant	2009	2010	2011	2012	2013	2014	2015	2016	2017	2018
England	19,390	19,020	16,660	16,850	17,020	19,000	18,960	19,980	18,850	18,270
Northern Ireland	430	500	460	510	860	900	910	1,070	1,030	1,010
Scotland	260	2,960	2,840	2,410	2,490	2,840	2,830	2,860	3,070	3,150
Wales	1,010	960	930	1,020	1,190	1,150	1,390	1,460	1,480	1,600
EU (excluding UK)	220	440	450	410	490	420	440	490	410	380
Not EU	50	80	70	60	50	60	80	60	90	110

BB.9 Placed applicants to nursing at 12 days after A level results day: providers in the UK

Selected applicant domiciles: difference between cycle and 2017 cycle (at 12 days after A level results day)

Domicile of applicant	2009	2010	2011	2012	2013	2014	2015	2016	2017	2018
England	3%	1%	-12%	-11%	-10%	1%	1%	6%	0%	-3%
Northern Ireland	-58%	-51%	-56%	-51%	-17%	-13%	-12%	3%	0%	-2%
Scotland	-92%	-4%	-8%	-22%	-19%	-7%	-8%	-7%	0%	2%
Wales	-32%	-35%	-37%	-31%	-20%	-22%	-6%	-1%	0%	8%
EU (excluding UK)	-47%	8%	10%	-1%	20%	2%	7%	18%	0%	-8%
Not EU	-47%	-14%	-23%	-30%	-41%	-36%	-17%	-39%	0%	17%

Note: The percentage change is not recorded in the above table for groups with fewer than 10 placed applicants in that cycle or in the 2017 cycle.