# **Daily Clearing Analysis: SIMD16**

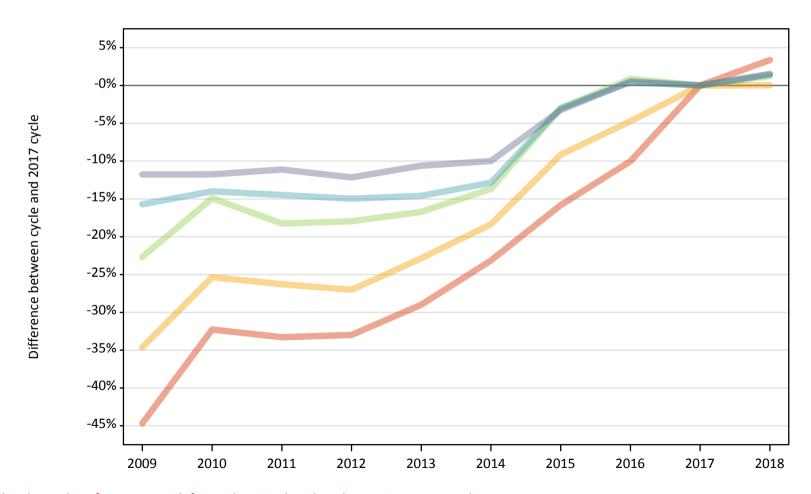


# Analysis at 00:05 on Tuesday 21 August 2018 (5 days after A level results day)

J.1 Placed applicants from Scotland by SIMD16 quintile: 5 days after A level results day

Placed applicants: change relative to 2017 cycle totals





Note: The percentage change is not plotted in the above chart for groups with fewer than 30 placed applicants in any one cycle.

# J.2 Placed applicants from Scotland by SIMD16 quintile: 5 days after A level results day

Applicant Status	SIMD16	2009	2010	2011	2012	2013	2014	2015	2016	2017	2018
Placed	Quintile 1	2,650	3,240	3,200	3,210	3,400	3,680	4,030	4,310	4,790	4,950
	Quintile 2	3,430	3,920	3,870	3,830	4,050	4,280	4,770	5,000	5,250	5,250
	Quintile 3	4,700	5,170	4,970	4,980	5,060	5,240	5,890	6,130	6,070	6,150
	Quintile 4	6,330	6,460	6,420	6,390	6,420	6,550	7,290	7,540	7,510	7,620
	Quintile 5	8,500	8,500	8,560	8,460	8,610	8,670	9,320	9,690	9,630	9,780

# J.3 Placed applicants from Scotland by SIMD16 quintile: 5 days after A level results day

Placed applicants: change relative to 2017 cycle totals

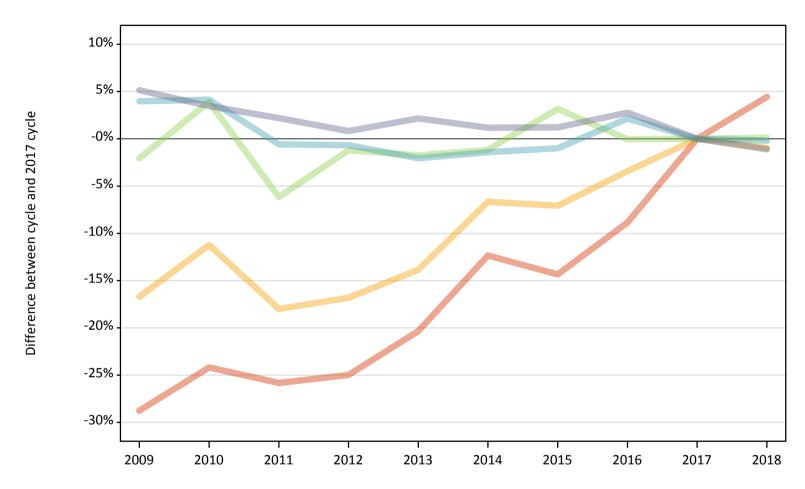
Applicant Status	SIMD16	2009	2010	2011	2012	2013	2014	2015	2016	2017	2018
Placed	Quintile 1	-45%	-32%	-33%	-33%	-29%	-23%	-16%	-10%	0%	3%
	Quintile 2	-35%	-25%	-26%	-27%	-23%	-18%	-9%	-5%	0%	0%
	Quintile 3	-23%	-15%	-18%	-18%	-17%	-14%	-3%	1%	0%	1%
	Quintile 4	-16%	-14%	-14%	-15%	-15%	-13%	-3%	0%	0%	1%
	Quintile 5	-12%	-12%	-11%	-12%	-11%	-10%	-3%	1%	0%	2%

Note: The percentage change is not recorded in the above table for groups with fewer than 10 placed applicants in that cycle or in the 2017 cycle.

#### J.4 Placed 18 year old applicants from Scotland by SIMD16 quintile: 5 days after A level results day

Placed 18 year old applicants: change relative to 2017 cycle totals





Note: The percentage change is not plotted in the above chart for groups with fewer than 30 placed applicants in any one cycle.

#### J.5 Placed 18 year old applicants from Scotland by SIMD16 quintile: 5 days after A level results day

Applicant Status	SIMD16	2009	2010	2011	2012	2013	2014	2015	2016	2017	2018
Placed	Quintile 1	1,000	1,060	1,040	1,050	1,120	1,230	1,200	1,280	1,400	1,460
	Quintile 2	1,620	1,730	1,600	1,620	1,680	1,820	1,810	1,880	1,950	1,930
	Quintile 3	2,510	2,670	2,410	2,540	2,520	2,540	2,650	2,570	2,570	2,570
	Quintile 4	3,690	3,700	3,530	3,530	3,480	3,500	3,520	3,630	3,550	3,540
	Quintile 5	5,340	5,250	5,190	5,120	5,190	5,140	5,140	5,220	5,080	5,020

# J.6 Placed 18 year old applicants from Scotland by SIMD16 quintile: 5 days after A level results day

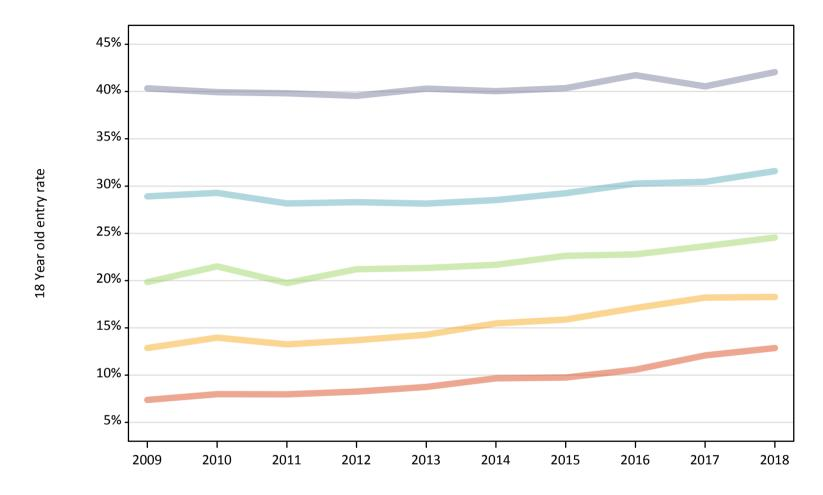
Placed 18 year old applicants: change relative to 2017 cycle totals

Applicant Status	SIMD16	2009	2010	2011	2012	2013	2014	2015	2016	2017	2018
Placed	Quintile 1	-29%	-24%	-26%	-25%	-20%	-12%	-14%	-9%	0%	4%
	Quintile 2	-17%	-11%	-18%	-17%	-14%	-7%	-7%	-3%	0%	-1%
	Quintile 3	-2%	4%	-6%	-1%	-2%	-1%	3%	-0%	0%	0%
	Quintile 4	4%	4%	-1%	-1%	-2%	-1%	-1%	2%	0%	-0%
	Quintile 5	5%	3%	2%	1%	2%	1%	1%	3%	0%	-1%

Note: The percentage change is not recorded in the above table for groups with fewer than 10 placed applicants in that cycle or in the 2017 cycle.

Placed 18 year old applicants: entry rate





#### J.8 Placed 18 year old applicants from Scotland by SIMD16 quintile: 5 days after A level results day

Placed 18 year old applicants: entry rate

Applicant Status	SIMD16	2009	2010	2011	2012	2013	2014	2015	2016	2017	2018
Placed	Quintile 1	7.4%	8.0%	8.0%	8.3%	8.7%	9.7%	9.7%	10.6%	12.1%	12.9%
	Quintile 2	12.9%	14.0%	13.3%	13.7%	14.3%	15.5%	15.9%	17.1%	18.2%	18.3%
	Quintile 3	19.8%	21.5%	19.7%	21.2%	21.3%	21.7%	22.6%	22.8%	23.6%	24.6%
	Quintile 4	28.9%	29.3%	28.2%	28.3%	28.1%	28.5%	29.3%	30.3%	30.5%	31.6%
	Quintile 5	40.3%	39.9%	39.8%	39.5%	40.3%	40.0%	40.4%	41.7%	40.6%	42.1%

# J.9 Placed 18 year old applicants from Scotland by SIMD16 quintile: 5 days after A level results day

Placed 18 year old applicants: entry rate (indexed to 100 = Quintile 1)

Applicant Status	SIMD16	2009	2010	2011	2012	2013	2014	2015	2016	2017	2018
Placed	Quintile 1	100	100	100	100	100	100	100	100	100	100
	Quintile 2	175	175	166	166	163	160	163	162	151	142
	Quintile 3	269	269	248	257	244	224	232	215	195	191
	Quintile 4	392	367	353	343	322	295	300	286	252	246
	Quintile 5	548	500	500	479	461	414	414	395	335	327