



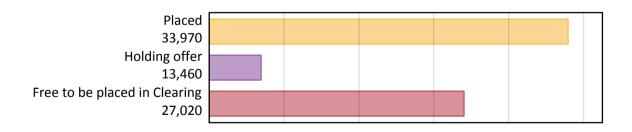
# **Daily Clearing Analysis: Overview**

# Analysis at 00:05 on Monday 20 August 2018 (4 days after A level results day)

#### A.1 Applicants by type and status from outside the EU, 2018 cycle

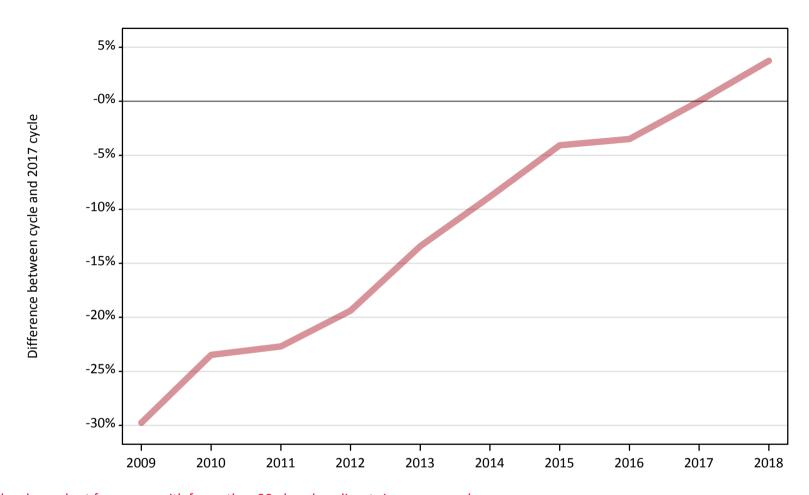
Applicant type	Status	2018
Main scheme	Placed (Clearing)	1,920
	Placed (Adjustment)	30
	Placed (Firm)	26,550
	Placed (Insurance)	3,320
	Placed (Other)	1,710
	Holding offer	13,460
	Free to be placed in Clearing	27,020
Direct to Clearing	Placed (Direct to Clearing)	440
	Other (Direct to Clearing)	740
All applicants	Placed	33,970

# A.2 Summary of applicants who are placed, holding offers or free to be placed in Clearing ( outside the EU )



All placed applicants: difference between cycle and 2017 cycle

Placed



### A.4 All placed applicants from outside the EU: 4 days after A level results day

All placed applicants: applicants at 4 days after A level results day

Applicant type Status	2009	2010	2011	2012	2013	2014	2015	2016	2017	2018
All applicants Placed	23,000	25,050	25,310	26,390	28,350	29,850	31,400	31,600	32,740	33,970

#### A.5 All placed applicants from outside the EU: 4 days after A level results day

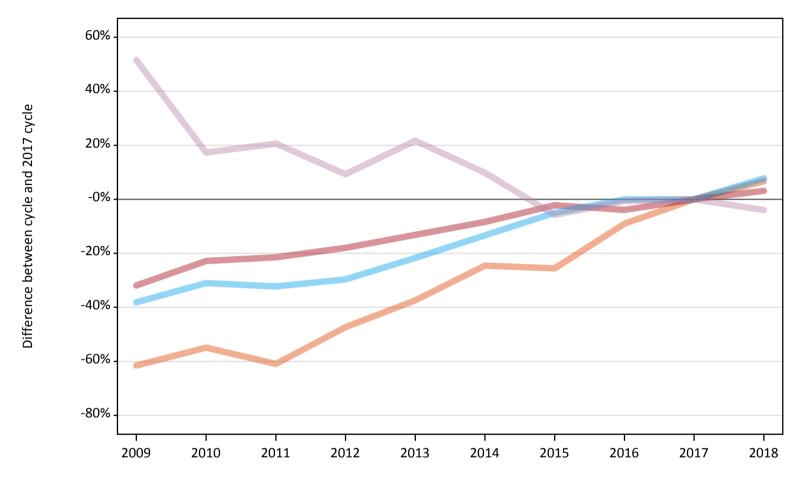
All placed applicants: difference between cycle and 2017 cycle

Applicant type Status	2009	2010	2011	2012	2013	2014	2015	2016	2017	2018
All applicants Placed	-30%	-23%	-23%	-19%	-13%	-9%	-4%	-3%	0%	4%

#### A.6 Placed main scheme applicants from outside the EU: 4 days after A level results day

All Main scheme placed routes (excluding Adjustment): difference between cycle and 2017 cycle





#### A.7 Placed main scheme applicants from outside the EU: 4 days after A level results day

All Main scheme placed routes (excluding Adjustment): applicants at 4 days after A level results day

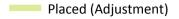
Applicant type	Status	2009	2010	2011	2012	2013	2014	2015	2016	2017	2018
Main scheme	Placed (Clearing)	690	810	700	950	1,130	1,360	1,340	1,640	1,800	1,920
	Placed (Firm)	17,520	19,850	20,200	21,120	22,360	23,580	25,170	24,720	25,730	26,550
	Placed (Insurance)	1,910	2,130	2,090	2,170	2,410	2,670	2,930	3,080	3,080	3,320
	Placed (Other)	2,700	2,090	2,150	1,950	2,170	1,960	1,680	1,770	1,780	1,710

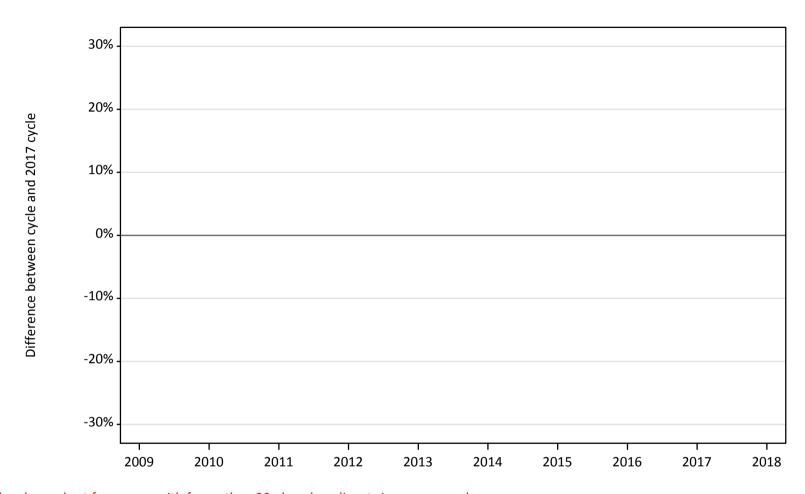
#### A.8 Placed main scheme applicants from outside the EU: 4 days after A level results day

All Main scheme placed routes (excluding Adjustment): difference between cycle and 2017 cycle

Applicant type	Status	2009	2010	2011	2012	2013	2014	2015	2016	2017	2018
Main scheme	Placed (Clearing)	-62%	-55%	-61%	-47%	-37%	-25%	-26%	-9%	0%	7%
	Placed (Firm)	-32%	-23%	-21%	-18%	-13%	-8%	-2%	-4%	0%	3%
	Placed (Insurance)	-38%	-31%	-32%	-30%	-22%	-13%	-5%	0%	0%	8%
	Placed (Other)	52%	17%	21%	9%	22%	10%	-6%	-1%	0%	-4%

Placed through adjustment: difference between cycle and 2017 cycle





### A.10 Main scheme applicants placed through adjustment: 4 days after A level results day

Placed through adjustment: applicants at 4 days after A level results day

Applicant type Status	2009	2010	2011	2012	2013	2014	2015	2016	2017	2018
Main scheme Placed (Adjustment)	10	20	20	30	40	60	50	40	40	30

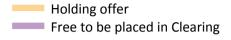
#### A.11 Main scheme applicants placed through adjustment: 4 days after A level results day

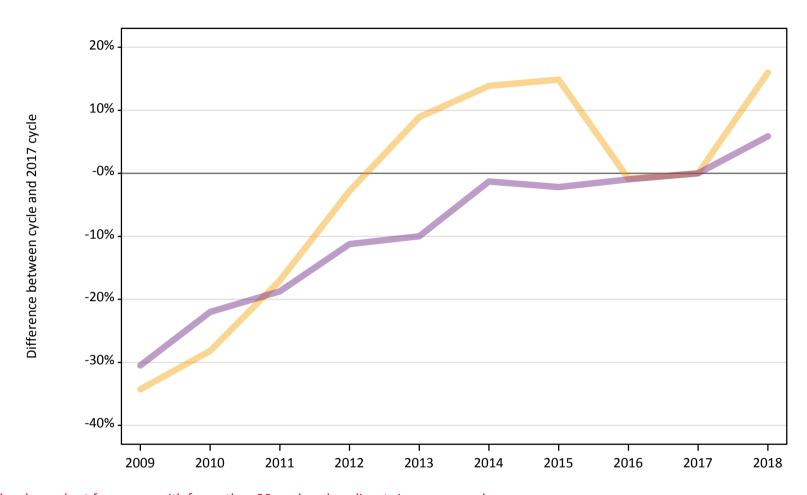
Placed through adjustment: difference between cycle and 2017 cycle

Applicant type Status	2009	2010	2011	2012	2013	2014	2015	2016	2017	2018
Main scheme Placed (Adjustment)	-60%	-43%	-43%	-6%	3%	74%	34%	14%	0%	-17%

#### A.12 Main scheme applicants not currently placed from outside the EU: 4 days after A level results day

Applicants in unplaced states: difference between cycle and 2017 cycle





### A.13 Main scheme applicants not currently placed from outside the EU: 4 days after A level results day

Applicants in unplaced states: applicants at 4 days after A level results day

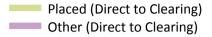
Applicant type	Status	2009	2010	2011	2012	2013	2014	2015	2016	2017	2018
Main scheme	Holding offer	7,630	8,330	9,630	11,280	12,640	13,210	13,330	11,500	11,600	13,460
	Free to be placed in Clearing	17,740	19,900	20,740	22,660	22,970	25,190	24,960	25,270	25,520	27,020

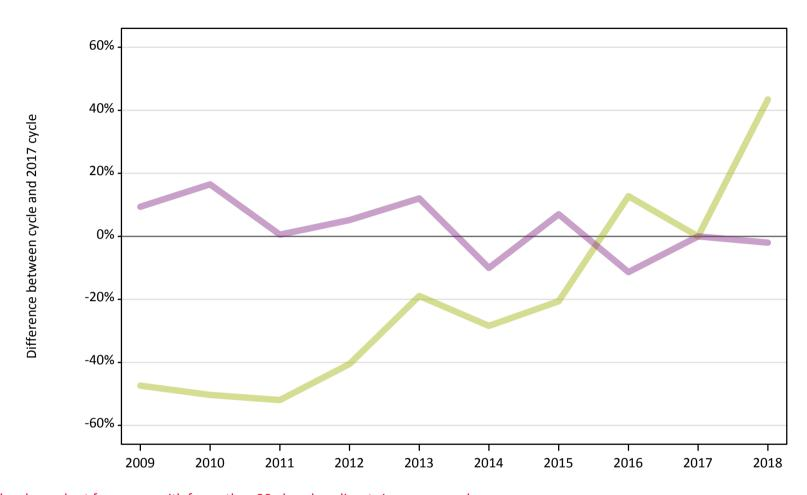
#### A.14 Main scheme applicants not currently placed from outside the EU: 4 days after A level results day

Applicants in unplaced states: difference between cycle and 2017 cycle

Applicant type	Status	2009	2010	2011	2012	2013	2014	2015	2016	2017	2018
Main scheme	Holding offer	-34%	-28%	-17%	-3%	9%	14%	15%	-1%	0%	16%
	Free to be placed in Clearing	-30%	-22%	-19%	-11%	-10%	-1%	-2%	-1%	0%	6%

Direct to Clearing: difference between cycle and 2017 cycle





### A.16 Direct to Clearing applicants from outside the EU: 4 days after A level results day

Direct to Clearing 4 days after A level results day

Applicant type	Status	2009	2010	2011	2012	2013	2014	2015	2016	2017	2018
Direct to Clearing	Placed (Direct to Clearing)	160	150	150	180	250	220	240	350	310	440
	Other (Direct to Clearing)	830	880	760	800	850	680	810	670	760	740

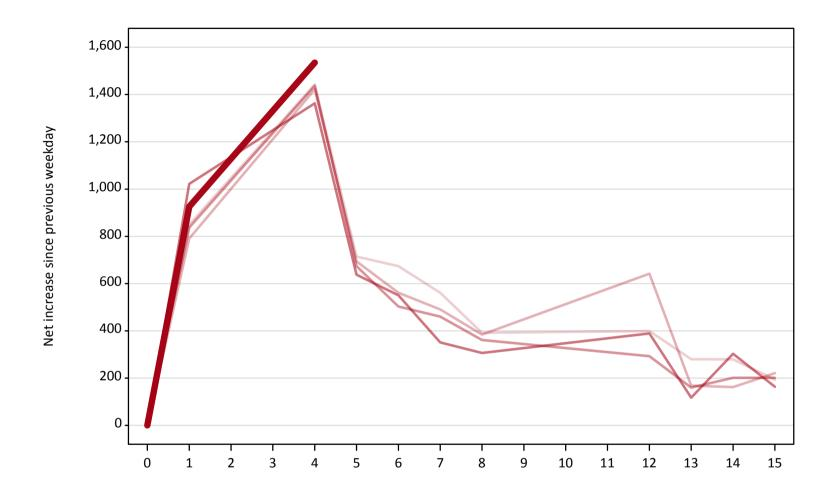
#### A.17 Direct to Clearing applicants from outside the EU: 4 days after A level results day

Direct to Clearing: difference between cycle and 2017 cycle

Applicant type Status	200	9 2010	2011	2012	2013	2014	2015	2016	2017	2018
Direct to Clearing Placed (E	Pirect to Clearing) -47	-50%	-52%	-41%	-19%	-28%	-21%	13%	0%	43%
Other (D	irect to Clearing)	% 17%	1%	5%	12%	-10%	7%	-11%	0%	-2%

### A.18 All Placed: Daily net change (from outside the EU)



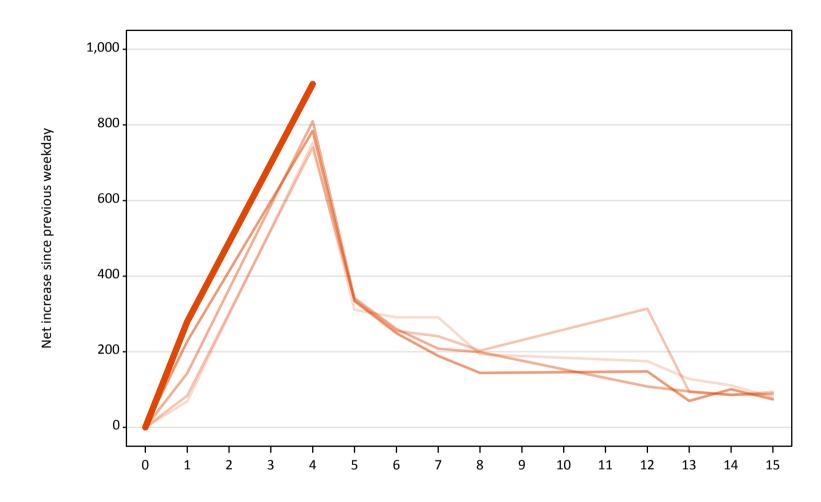


A.19 All Placed: Daily net change (from outside the EU)

Net increase since previous weekday (2018 cycle up to 4 days after A level results day)

Applicant status, days	since A level results day	2014	2015	2016	2017	2018
All Placed	0	0	0	0	0	0
	1	850	790	840	1,020	930
	4	1,440	1,420	1,440	1,360	1,540
	5	710	690	670	640	
	6	670	560	500	550	
	7	560	490	460	350	
	8	390	380	360	310	
	12	400	640	290	390	
	13	280	170	160	120	
	14	280	160	200	300	
	15	190	220	200	160	





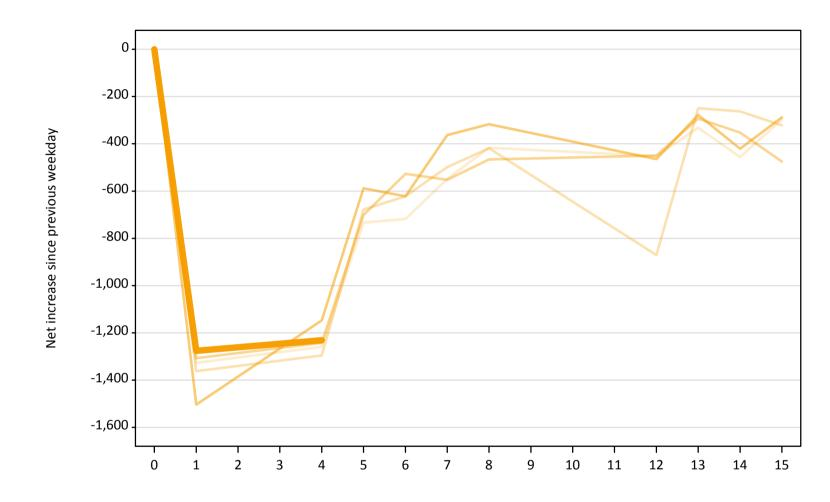
A.21 Placed through Clearing only: Daily net change (from outside the EU)

Net increase since previous weekday (2018 cycle up to 4 days after A level results day)

Applicant status, days since A level results day		2014	2015	2016	2017	2018
Placed through Clearing only	0	0	0	0	0	0
	1	70	80	140	230	280
	4	750	740	810	780	910
	5	310	340	340	330	
	6	290	260	260	250	
	7	290	240	210	190	
	8	190	200	200	140	
	12	180	310	110	150	
	13	130	90	100	70	
	14	110	90	90	100	
	15	80	90	90	70	

### A.22 Holding Offer: Daily net change (from outside the EU)



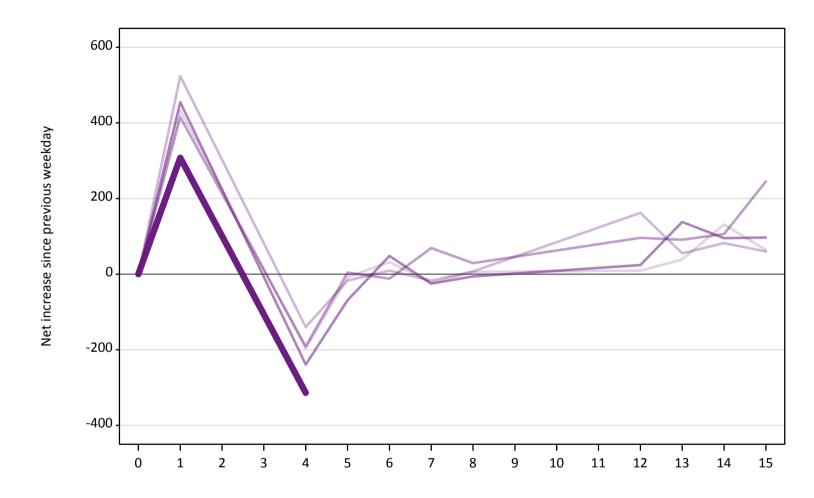


A.23 Holding Offer: Daily net change (from outside the EU)
Net increase since previous weekday (2018 cycle up to 4 days after A level results day)

Applicant status, days since A level results day		2014	2015	2016	2017	2018
Holding Offer	0	0	0	0	0	0
	1	-1,330	-1,360	-1,310	-1,500	-1,280
	4	-1,260	-1,300	-1,240	-1,150	-1,230
	5	-730	-680	-700	-590	
	6	-720	-620	-530	-620	
	7	-550	-500	-550	-360	
	8	-420	-420	-470	-320	
	12	-450	-870	-450	-470	
	13	-330	-250	-290	-280	
	14	-460	-260	-350	-420	
	15	-300	-320	-480	-290	

### A.24 Free to be placed in Clearing: Daily net change (from outside the EU)





A.25 Free to be placed in Clearing: Daily net change (from outside the EU)

Net increase since previous weekday (2018 cycle up to 4 days after A level results day)

Applicant status, days since A level results day		2014	2015	2016	2017	2018
Free to be placed in Clearing	0	0	0	0	0	0
	1	430	520	420	460	310
	4	-200	-140	-190	-240	-310
	5	-10	-20	0	-70	
	6	30	10	-10	50	
	7	-20	-20	70	-30	
	8	10	10	30	-10	
	12	10	160	100	20	
	13	40	60	90	140	
	14	130	80	110	100	
	15	60	60	250	100	