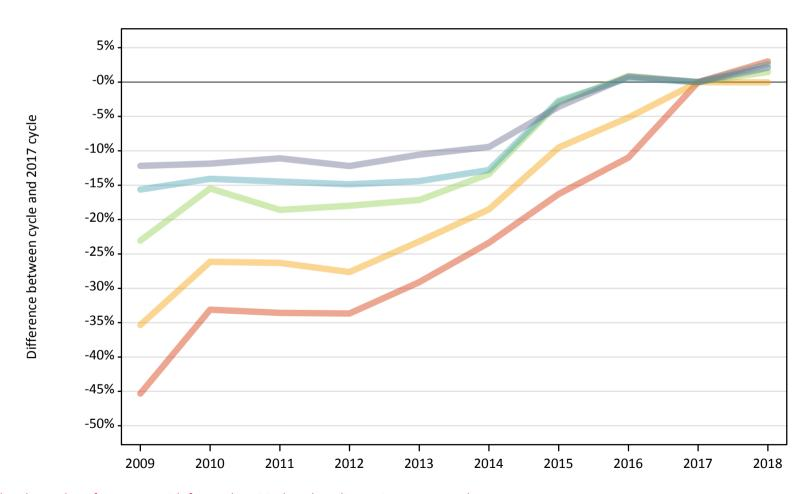
# **Daily Clearing Analysis: SIMD16**



# Analysis at 00:05 on Friday 17 August 2018 (1 day after A level results day)

**J.1 Placed applicants from Scotland by SIMD16 quintile: 1 day after A level results day** Placed applicants: change relative to 2017 cycle totals





Note: The percentage change is not plotted in the above chart for groups with fewer than 30 placed applicants in any one cycle.

## J.2 Placed applicants from Scotland by SIMD16 quintile: 1 day after A level results day

Applicant Status	SIMD16	2009	2010	2011	2012	2013	2014	2015	2016	2017	2018
Placed	Quintile 1	2,580	3,150	3,130	3,120	3,340	3,610	3,940	4,190	4,710	4,850
	Quintile 2	3,340	3,820	3,810	3,740	3,970	4,210	4,680	4,910	5,170	5,170
	Quintile 3	4,590	5,040	4,860	4,890	4,940	5,170	5,790	6,020	5,970	6,050
	Quintile 4	6,220	6,330	6,300	6,270	6,310	6,430	7,170	7,420	7,370	7,560
	Quintile 5	8,330	8,360	8,430	8,330	8,480	8,590	9,140	9,560	9,480	9,680

## J.3 Placed applicants from Scotland by SIMD16 quintile: 1 day after A level results day

Placed applicants: change relative to 2017 cycle totals

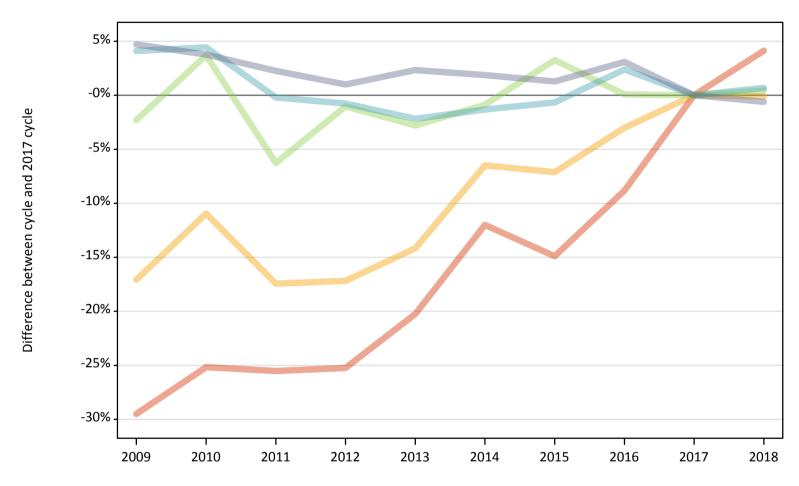
A	Applicant Status	SIMD16	2009	2010	2011	2012	2013	2014	2015	2016	2017	2018
F	Placed	Quintile 1	-45%	-33%	-34%	-34%	-29%	-23%	-16%	-11%	0%	3%
		Quintile 2	-35%	-26%	-26%	-28%	-23%	-19%	-10%	-5%	0%	-0%
		Quintile 3	-23%	-15%	-19%	-18%	-17%	-13%	-3%	1%	0%	1%
		Quintile 4	-16%	-14%	-14%	-15%	-14%	-13%	-3%	1%	0%	3%
		Quintile 5	-12%	-12%	-11%	-12%	-11%	-9%	-4%	1%	0%	2%

Note: The percentage change is not recorded in the above table for groups with fewer than 10 placed applicants in that cycle or in the 2017 cycle.

#### J.4 Placed 18 year old applicants from Scotland by SIMD16 quintile: 1 day after A level results day

Placed 18 year old applicants: change relative to 2017 cycle totals





Note: The percentage change is not plotted in the above chart for groups with fewer than 30 placed applicants in any one cycle.

#### J.5 Placed 18 year old applicants from Scotland by SIMD16 quintile: 1 day after A level results day

Applicant Status	SIMD16	2009	2010	2011	2012	2013	2014	2015	2016	2017	2018
Placed	Quintile 1	980	1,040	1,030	1,030	1,100	1,220	1,180	1,260	1,380	1,440
	Quintile 2	1,600	1,720	1,590	1,600	1,650	1,800	1,790	1,870	1,930	1,930
	Quintile 3	2,480	2,630	2,380	2,510	2,470	2,520	2,620	2,540	2,540	2,550
	Quintile 4	3,650	3,660	3,500	3,480	3,430	3,460	3,490	3,590	3,510	3,530
	Quintile 5	5,250	5,200	5,130	5,070	5,130	5,110	5,080	5,170	5,020	4,990


## J.6 Placed 18 year old applicants from Scotland by SIMD16 quintile: 1 day after A level results day

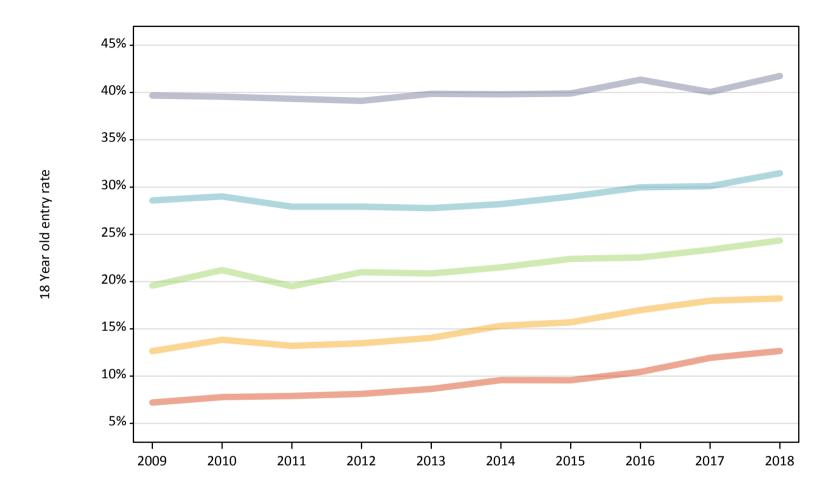
Placed 18 year old applicants: change relative to 2017 cycle totals

Applicant Status	SIMD16	2009	2010	2011	2012	2013	2014	2015	2016	2017	2018
Placed	Quintile 1	-30%	-25%	-26%	-25%	-20%	-12%	-15%	-9%	0%	4%
	Quintile 2	-17%	-11%	-17%	-17%	-14%	-6%	-7%	-3%	0%	-0%
	Quintile 3	-2%	4%	-6%	-1%	-3%	-1%	3%	0%	0%	0%
	Quintile 4	4%	4%	-0%	-1%	-2%	-1%	-1%	2%	0%	1%
	Quintile 5	5%	4%	2%	1%	2%	2%	1%	3%	0%	-1%

Note: The percentage change is not recorded in the above table for groups with fewer than 10 placed applicants in that cycle or in the 2017 cycle.

Placed 18 year old applicants: entry rate





# J.8 Placed 18 year old applicants from Scotland by SIMD16 quintile: 1 day after A level results day

Placed 18 year old applicants: entry rate

Applicant Status	SIMD16	2009	2010	2011	2012	2013	2014	2015	2016	2017	2018
Placed	Quintile 1	7.2%	7.8%	7.9%	8.1%	8.6%	9.6%	9.6%	10.4%	11.9%	12.7%
	Quintile 2	12.6%	13.8%	13.2%	13.5%	14.1%	15.3%	15.7%	17.0%	18.0%	18.2%
	Quintile 3	19.6%	21.2%	19.5%	21.0%	20.9%	21.5%	22.4%	22.5%	23.4%	24.4%
	Quintile 4	28.6%	29.0%	27.9%	27.9%	27.8%	28.2%	29.0%	30.0%	30.1%	31.5%
	Quintile 5	39.7%	39.6%	39.4%	39.1%	39.9%	39.8%	39.9%	41.4%	40.1%	41.8%

# J.9 Placed 18 year old applicants from Scotland by SIMD16 quintile: 1 day after A level results day

Placed 18 year old applicants: entry rate (indexed to 100 = Quintile 1)

Applicant Status	SIMD16	2009	2010	2011	2012	2013	2014	2015	2016	2017	2018
Placed	Quintile 1	100	100	100	100	100	100	100	100	100	100
	Quintile 2	176	178	167	166	163	160	164	163	151	144
	Quintile 3	272	273	247	258	241	224	234	216	196	192
	Quintile 4	397	373	354	344	321	294	303	287	252	249
	Quintile 5	552	508	498	482	461	416	418	396	336	330