

Daily Clearing Analysis: Overview

B7 Nursing analysis at 00:05 on Tuesday 29 August 2017 (12 days after A level results day)

AB.1 Placed applicants to nursing from the EU - excluding UK, 2017 cycle

Applicant type	Status	2017
Main scheme	Placed (Clearing)	10
	Placed (Adjustment)	0
	Placed (Firm)	370
	Placed (Insurance)	10
	Placed (Other)	20
	Holding offer	80
	Free to be placed in Clearing	670
Direct to Clearing	Placed (Direct to Clearing)	0
	Other (Direct to Clearing)	10
All applicants	Placed	410

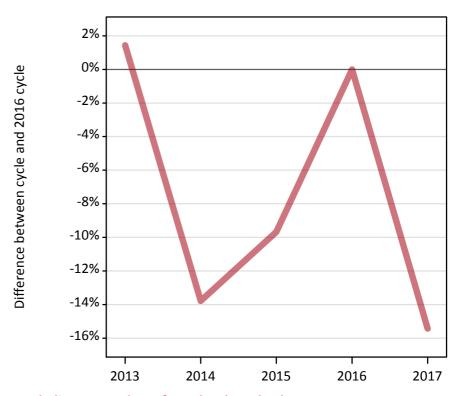
AB.2 Summary of nursing applicants who are placed, holding offers or free to be placed in Clearing (the EU - excluding UK)



AB.3 Placed applicants to nursing from the EU - excluding UK: 12 days after A level results day

Placed applicants to nursing: difference between cycle and 2016 cycle

Placed



AB.4 Placed applicants to nursing from the EU - excluding UK: 12 days after A level results day Placed applicants to nursing: applicants at 12 days after A level results day

Applicant type	Status	2013	2014	2015	2016	2017
All applicants	Placed	490	420	440	490	410

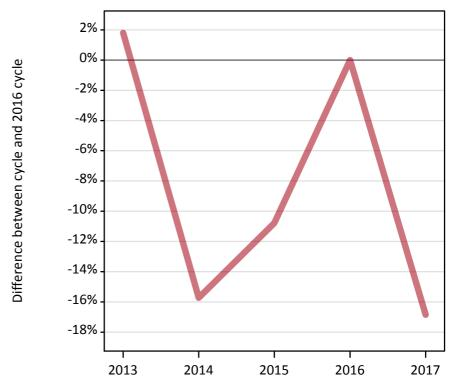
AB.5 Placed applicants to nursing from the EU - excluding UK: 12 days after A level results day

Placed applicants to nursing: difference between cycle and 2016 cycle

Applicant type Status	2013	2014	2015	2016	2017
All applicants Placed	1%	-14%	-10%	0%	-15%

AB.6 Placed main scheme applicants to nursing from the EU - excluding UK: 12 days after A level results day Selected placed routes: difference between cycle and 2016 cycle

Placed (Clearing)
Placed (Firm)
Placed (Insurance)



AB.7 Placed main scheme applicants to nursing from the EU - excluding UK: 12 days after A level results day All Main scheme placed routes (excluding Adjustment): applicants at 12 days after A level results day

Applicant type	Status	2013	2014	2015	2016	2017
Main scheme	Placed (Clearing)	20	20	20	20	10
	Placed (Firm)	450	380	400	450	370
	Placed (Insurance)	10	10	10	10	10
	Placed (Other)	20	20	20	20	20

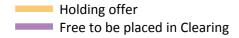
AB.8 Placed main scheme applicants to nursing from the EU - excluding UK: 12 days after A level results day Selected placed routes: difference between cycle and 2016 cycle

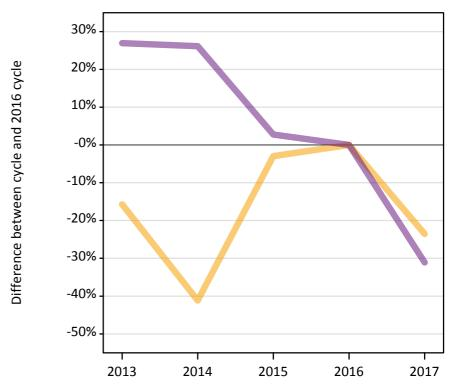
Applicant type	Status	2013	2014	2015	2016	2017
Main scheme	Placed (Clearing)	-12%	-12%	-6%	0%	-24%
	Placed (Firm)	2%	-16%	-11%	0%	-17%
	Placed (Insurance)	20%	40%	20%	0%	80%

	applicants placed to nursing throu ustment: difference between cycle		2 days after A	level results	day	
[This chart is n	ot part of this report]					
	e applicants placed to nursing throustment: applicants at 12 days afte		-	A level results	s day	
Applicant type	Status	2013	2014	2015	2016	2017
Main scheme	Placed (Adjustment)	0	0	0	0	0
	e applicants placed to nursing thro		12 days after	A level results	s day	
Placed through adj	ustment: difference between cycle	and 2016 cycle				
[This table is n	ot part of this report]					

AB.12 Main scheme applicants to nursing not currently placed from the EU - excluding UK: 12 days after A level results day

Applicants in unplaced states: difference between cycle and 2016 cycle





AB.13 Main scheme applicants to nursing not currently placed from the EU - excluding UK: 12 days after A level results day

Applicants in unplaced states: applicants at 12 days after A level results day

Applicant type	Status	2013	2014	2015	2016	2017
Main scheme	Holding offer	90	60	100	100	80
	Free to be placed in Clearing	1,230	1,230	1,000	970	670

AB.14 Main scheme applicants to nursing not currently placed from the EU - excluding UK: 12 days after A level results day

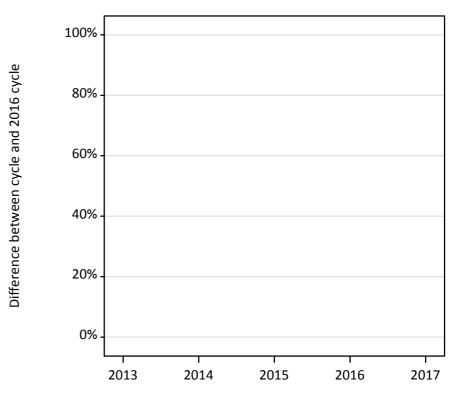
Applicants in unplaced states: difference between cycle and 2016 cycle

Applicant type	Status	2013	2014	2015	2016	2017
Main scheme	Holding offer	-16%	-41%	-3%	0%	-24%
	Free to be placed in Clearing	27%	26%	3%	0%	-31%

AB.15 Direct to Clearing applicants from the EU - excluding UK: 12 days after A level results day

Placed (Direct to Clearing): difference between cycle and 2016 cycle

Placed (Direct to Clearing)



AB.16 Direct to Clearing applicants from the EU - excluding UK: 12 days after A level results day Direct to Clearing 12 days after A level results day

Applicant type	Status	2013	2014	2015	2016	2017
Direct to Clearing	Placed (Direct to Clearing)	0	0	0	0	0
	Other (Direct to Clearing)	0	10	0	0	10

AB.17 Direct to Clearing applicants from the EU - excluding UK: 12 days after A level results day Placed (Direct to Clearing): difference between cycle and 2016 cycle

Applicant type Status	201	3 2014	2015	2016	2017
Direct to Clearing Placed	(Direct to Clearing) 09	6 0%	-33%	0%	-67%