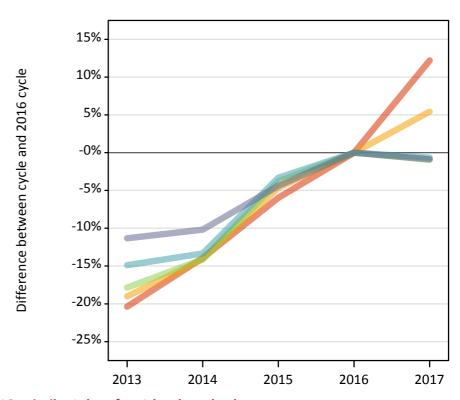


Daily Clearing Analysis: SIMD16

Analysis at 00:05 on Friday 18 August 2017 (1 day after A level results day)

J.1 Placed applicants from Scotland by SIMD16 quintile: 1 day after A level results day Placed applicants: change relative to 2016 cycle totals

Quintile 1
Quintile 2
Quintile 3
Quintile 4
Quintile 5



J.2 Placed applicants from Scotland by SIMD16 quintile: 1 day after A level results day


Applicant Status	SIMD16	2013	2014	2015	2016	2017
Placed	Quintile 1	3,340	3,610	3,940	4,190	4,710
	Quintile 2	3,970	4,210	4,680	4,910	5,170
	Quintile 3	4,940	5,170	5,790	6,020	5,960
	Quintile 4	6,310	6,430	7,170	7,420	7,370
	Quintile 5	8,480	8,590	9,140	9,560	9,480

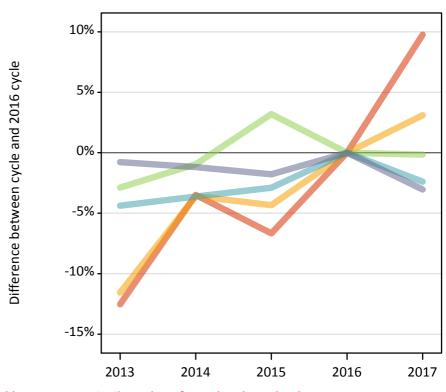
J.3 Placed applicants from Scotland by SIMD16 quintile: 1 day after A level results day Placed applicants: change relative to 2016 cycle totals

Applicant Status	SIMD16	2013	2014	2015	2016	2017
Placed	Quintile 1	-20%	-14%	-6%	0%	12%
	Quintile 2	-19%	-14%	-5%	0%	5%
	Quintile 3	-18%	-14%	-4%	0%	-1%
	Quintile 4	-15%	-13%	-3%	0%	-1%
	Quintile 5	-11%	-10%	-4%	0%	-1%

J.4 Placed 18 year old applicants from Scotland by SIMD16 quintile: 1 day after A level results day

Placed 18 year old applicants: change relative to 2016 cycle totals





J.5 Placed 18 year old applicants from Scotland by SIMD16 quintile: 1 day after A level results day

Applicant Status	SIMD16	2013	2014	2015	2016	2017
Placed	Quintile 1	1,100	1,220	1,180	1,260	1,380
	Quintile 2	1,650	1,800	1,790	1,870	1,930
	Quintile 3	2,470	2,520	2,620	2,540	2,540
	Quintile 4	3,440	3,460	3,490	3,590	3,510
	Quintile 5	5,130	5,110	5,080	5,170	5,010

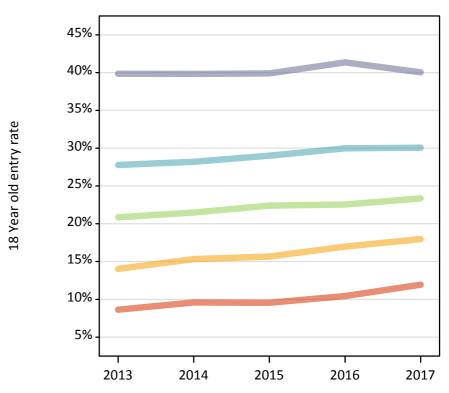
J.6 Placed 18 year old applicants from Scotland by SIMD16 quintile: 1 day after A level results day Placed 18 year old applicants: change relative to 2016 cycle totals

Applicant Status	SIMD16	2013	2014	2015	2016	2017
Placed	Quintile 1	-13%	-3%	-7%	0%	10%
	Quintile 2	-12%	-4%	-4%	0%	3%
	Quintile 3	-3%	-1%	3%	0%	-0%
	Quintile 4	-4%	-4%	-3%	0%	-2%
	Quintile 5	-1%	-1%	-2%	0%	-3%

J.7 Placed 18 year old applicants from Scotland by SIMD16 quintile: 1 day after A level results day

Placed 18 year old applicants: entry rate





J.8 Placed 18 year old applicants from Scotland by SIMD16 quintile: 1 day after A level results day Placed 18 year old applicants: entry rate

Applicant Status	SIMD16	2013	2014	2015	2016	2017
Placed	Quintile 1	8.6%	9.6%	9.6%	10.4%	11.9%
	Quintile 2	14.0%	15.3%	15.7%	17.0%	18.0%
	Quintile 3	20.9%	21.5%	22.4%	22.5%	23.3%
	Quintile 4	27.8%	28.2%	29.0%	30.0%	30.1%
	Quintile 5	39.9%	39.8%	39.9%	41.4%	40.0%

J.9 Placed 18 year old applicants from Scotland by SIMD16 quintile: 1 day after A level results day Placed 18 year old applicants: entry rate (indexed to 100 = Quintile 1)

Applicant Status	SIMD16	2013	2014	2015	2016	2017
Placed	Quintile 1	100	100	100	100	100
	Quintile 2	162	160	164	163	151
	Quintile 3	241	224	234	216	196
	Quintile 4	321	294	304	287	252
	Quintile 5	461	416	417	396	335